

Foreword



Wonderful Malaysia Berhad 2014 is the KPMG in Malaysia's Illustrative Financial Statements for Malaysian Financial Reporting Standards ("MFRS") which we have prepared for your reference as you prepare your annual financial statements.

Our Wonderful Malaysia Berhad 2014 reflects the latest amendments to the accounting standards affecting the disclosures for annual financial statements ending 31 December 2014.

This year's financial reporting scene saw the issuance of the much awaited MFRS 15, *Revenue for Contracts with Customers* which will replace the current revenue related standards. It is expected that the timing of revenue recognition

might be different as compared with current practices. We advise companies to prepare early as adoption of MFRS 15 may result in a change in accounting policy and retrospective application is required. Besides MFRS 15, the International Accounting Standards Board also recently issued the complete set of financial instruments standard IFRS 9, *Financial Instruments*.

As trusted advisors, we aim to cut through the complexity that characterises today's reporting requirements. We hope that this publication will act as a starting point for you to understand the disclosure requirements towards preparing your upcoming annual financial statements.

Foong Mun Kong Partner, Head of Audit

This page has been le	ft blank intentionally.		

Contents

		Page
Abou	t this publication	2
Refer	ences and abbreviations	5
Illustr	rative Financial Statements	
Di	rectors' Report	7
In	dex to the Illustrative Financial Statements	13
St	atements of financial position	15
St	atements of profit or loss and other comprehensive income	19
St	atements of changes in equity	23
St	atements of cash flows	31
No	otes to the financial statements	37
St	atement by Directors	234
St	atutory declaration	234
Appe	ndices	
1.	Specimen: Statements of profit or loss and Statements of profit or loss and other comprehensive	
	income (Two-statement approach)	235
2.	Specimen: Statements of cash flows (Direct method)	237

About this publication

This set of Illustrative Financial Statements has been produced by KPMG in Malaysia and the views expressed herein are those of KPMG in Malaysia.

Content

The purpose of this publication is to assist entities in Malaysia which are currently preparing their financial statements in accordance with Malaysian Financial Reporting Standards ("MFRSs") issued by the Malaysian Accounting Standards Board ("MASB"). It illustrates one possible format for full financial statements, based on a fictitious multi-national corporation involved in general business and adopting MFRSs as its primary basis of accounting for the financial year ending 31 December 2014. The corporation is not a first-time adopter of MFRSs.

What's new?

This set of illustrative financial statements takes account of the impact of the following new or revised MFRS, which are effective for the first time for an annual reporting period ending on 31 December 2014:

- Amendments to MFRS 132, Financial Instruments: Presentation Offsetting Financial Assets and Financial Liabilities
- Amendments to MFRS 136, Impairment of Assets Recoverable Amount Disclosures for Non-Financial Assets

Major changes since the previous edition of this publication are highlighted by a double line running down the left margin of the text in this publication.

Standards covered

This publication reflects MFRSs in issue at 1 September 2014 that are required to be applied by an entity with an annual period beginning on 1 January 2014 (currently effective requirements).

This publication does not illustrate the requirements of all MFRSs. Examples of MFRSs not illustrated include MFRS 4, Insurance Contracts, MFRS 6, Exploration for and Evaluation of Mineral Resources, MFRS 126, Accounting and Reporting by Retirement Benefit Plans and MFRS 134, Interim Financial Reporting.

This publication also reflects the disclosure requirements of the Companies Act, 1965. However, it does not reflect the current Listing Requirements of Bursa Malaysia Securities Berhad and the requirements of the Malaysian Code on Corporate Governance 2012 issued by the Securities Commission in Malaysia on 29 March 2012.

While this publication is up to date at the time of printing, MFRSs and their interpretations change over time. Accordingly, this Illustrative Financial Statements should not be used as a substitute for referring to the standards and interpretations themselves, particularly when a specific requirement is not addressed in this publication or when there is uncertainty regarding the correct interpretations of the MFRS.

About this publication (continued)

Choice of accounting policies

The accounting policies disclosed in the Illustrative Financial Statements reflect the facts and circumstances of the fictitious entity on which these financial statements are based. They should not be relied upon for a complete understanding of the requirements of MFRSs and should not be used as a substitute for referring to the standards and interpretations themselves. The accounting policy disclosures appropriate for an entity depend on the facts and circumstances of that entity and may differ from the disclosures presented in the Illustrative Financial Statements.

MFRSs and IFRSs

MFRSs are issued by the MASB and are equivalent or fully comply with the IFRSs issued by the International Accounting Standards Board ("IASB"). These terms may be used interchangeably in this publication and have equivalent requirements.

Reporting date

A number of terms are used, either in MFRS or in practice, to describe the end of an entity's financial year, including 'reporting date', 'end of the reporting period', 'statement of financial position date', 'year end' and 'financial year end'. Generally, these terms are used interchangeably and have the same meaning.

Other ways KPMG can help

Copies of this publication are available from the Professional Practice Department of KPMG in Malaysia. Please contact us at:

KPMG

Professional Practice Department Level 10, KPMG Tower 8, First Avenue Bandar Utama 47800 Petaling Jaya, Selangor Malaysia

Phone: +60 (3) 7721 3680 / 3690

Email: ProfessionalPractice@kpmg.com.my

Other KPMG publications

We have a range of publications that can assist you further, including:

- Insights into IFRS
- IFRS Handbook: First-time adoption of IFRS
- First Impressions publications, which discuss new pronouncements
- New on the Horizon publications, which discuss consultation papers and exposure drafts
- IFRS Disclosure Checklist

IFRS related technical information is also available at kpmg.com/ifrs

For access to an extensive range of accounting, auditing and financial reporting guidance and literature, visit KPMG's Accounting Research Online. This web-based subscription service can be a valuable tool for anyone who wants to stay informed in today's dynamic environment. For a free 15-day trial, go to aro.kpmg.com and register today.

This page has been left blank intentionally.

References and abbreviations

The Illustrative Financial Statements is presented on the odd-numbered pages of this publication. The even-numbered pages contain explanatory comments and notes on disclosure requirements. The explanatory comments are not intended to be an exhaustive commentary. To the left of each item disclosed, a reference to the relevant standard is provided. For example, the reference 101.11 means paragraph 11 of MFRS 101. Generally the references relate only to disclosure requirements.

The following abbreviations are used for the purpose of referencing:

Bursa Dir Directive issued by Bursa Malaysia Securities Berhad

Bursa Malaysia Bursa Malaysia Securities Berhad

CCM Companies Commission of Malaysia or Suruhanjaya Syarikat Malaysia

FRS Financial Reporting Standard issued by the MASB

IAS International Accounting Standard issued by the IASB

IASB International Accounting Standards Board

IC Issues Committee Interpretation issued by the MASB

IFRS International Financial Reporting Standard issued by the IASB

LR Listing Requirements of the Bursa Malaysia Securities Berhad for Main and ACE Markets

A9C Part A Chapter 9, Appendix 9C (Part A) of the LR

MASB Malaysian Accounting Standards Board

MFRS Malaysian Financial Reporting Standard issued by the MASB

PN Practice Note issued by Bursa Malaysia Securities Berhad

S169 Section 169 of the Companies Act, 1965

TR Technical Release issued by the MASB

WMB Wonderful Malaysia Berhad

9Sch Ninth Schedule of the Companies Act, 1965

This page has been left blank intentionally.

Wonderful Malaysia Berhad and its subsidiaries: Illustrative Financial Statements 2014 Company No. IXOIXO – X (Incorporated in Malaysia)

Reference Directors' Report

S169(5)-(13) For the year ended 31 December 2014

S169(5) The Directors have pleasure in submitting their report and the audited financial statements of the Group and of the Company for the financial year ended 31 December 2014.

of the Company for the financial year ended 31 December 2014.

S169(6)(b) Principal activities

The Company is principally engaged in investment holding activities, whilst the principal activities of the subsidiaries are as stated in note 6 to the financial statements. There has been no significant change in the nature of these activities during the financial year.

S169(6)(c) Results

7

	Group RM′000	Company RM'000
Profit for the year attributable to:		
Owners of the Company	67,380	4,960
Non-controlling interests	3,760	-
	71,140	4,960

S169(6)(d) Reserves and provisions

There were no material transfers to or from reserves and provisions during the financial year under review except as disclosed in note XX to the financial statements.

S169(6)(h) **Dividends**

Since the end of the previous financial year, the Company paid:

- i) a final preference dividend of 7.88 sen per non-redeemable preference share totalling RM4,140,000 in respect of the financial year ended 31 December 2013 on 28 February 2014;
- ii) a final ordinary dividend of 5.85 sen per ordinary share totalling RM5,450,000 in respect of the financial year ended 31 December 2013 on 28 February 2014; and
- iii) an interim ordinary dividend of 3.00 sen per ordinary share totalling RM2,840,000 in respect of the financial year ended 31 December 2014 on 28 September 2014.

The final preference and ordinary dividends recommended by the Directors in respect of the financial year ended 31 December 2014 is 7.88 sen per non-redeemable preference share and 9.60 sen per ordinary share respectively totalling RM4,140,000 and RM9,070,000 respectively.

S169(6)(a) Directors of the Company

Directors who served since the date of the last report are:

Tan Sri Dato' Haji Ghazali bin Musa
Tan Sri Sebastian Chan Guan Vui
Datuk Seri Mokhtar bin Haji Abdul Rahim
Datuk James Balasingam Dorai
Datuk Stefano Ding How Beng
Enrique Mak Hen Sen
Syed Firdaus bin Syed Kechil
Datin Fatimah binti Mohammed

Reference Directors' Report (continued) For the year ended 31 December 2014

Directors' interests in shares

S169(6)(g), S169(6)(f)(ii) The interests and deemed interests in the shares and options over shares of the Company and of its related corporations (other than wholly owned subsidiaries) of those who were Directors at financial year end (including the interests of the spouses or children of the Directors who themselves are not Directors of the Company) as recorded in the Register of Directors' Shareholdings are as follows:

	Numbe At	er of ordinary sh	nares of RM1 e	ach At
	1 January 2014	Bought	Sold	31 December 2014
Interests in the holding company: Datuk Seri Mokhtar bin Haji Abdul Rahim	2014	Dought	Oolu	2014
- own	1,500,000	-	-	1,500,000
- others	XXX	XXX	XXX	XXX
Enrique Mak Hen Sen				
- own	1,000,000	-	-	1,000,000
- others	XXX	XXX	XXX	XXX
Deemed interests in the Company: Datuk Seri Mokhtar bin Haji Abdul Rahim				
- own	48,000,000	-	-	48,000,000
Enrique Mak Hen Sen				
- own	48,000,000	-	-	48,000,000
Deemed interests in Windmill N.V.: Tan Sri Sebastian Chan Guan Vui				
- own	50,000	-	-	50,000
	Number of or	otions over ordi	nary shares of	RM1 each
	At		-	At
	1 January			31 December
Interests in the Company: Datuk Seri Mokhtar bin Haji Abdul Rahim	2014	Granted	Exercised	2014
- own	50,000	10,000	(5,000)	55,000
Enrique Mak Hen Sen				
- own	15,000	5,000	-	20,000

By virtue of their interests in the shares of the Company, Datuk Seri Mokhtar bin Haji Abdul Rahim and Enrique Mak Hen Sen are also deemed interested in the shares of the subsidiaries during the financial year to the extent that Wonderful Malaysia Berhad has an interest.

None of the other Directors holding office at 31 December 2014 had any interest in the shares and options over shares of the Company and of its related corporations during the financial year.

Reference

9

Directors' Report (continued) For the year ended 31 December 2014

Directors' benefits

S169(8)

Since the end of the previous financial year, no Director of the Company has received nor become entitled to receive any benefit (other than a benefit included in the aggregate amount of emoluments received or due and receivable by Directors as shown in the financial statements or the fixed salary of a full time employee of the Company or of related corporations) by reason of a contract made by the Company or a related corporation with the Director or with a firm of which the Director is a member, or with a company in which the Director has a substantial financial interest other than certain Directors who have substantial financial interests in companies which traded with certain companies in the Group in the ordinary course of business as disclosed in note XX to the financial statements.

S169(6)(f)(i)

There were no arrangements during and at the end of the financial year which had the object of enabling Directors of the Company to acquire benefits by means of the acquisition of shares in or debentures of the Company or any other body corporate apart from the issue of the Employees Share Option Scheme ("ESOS").

Issue of shares and debentures

S169(6)(e)

During the financial year, the Company issued:

- a) 1,395,000 new ordinary shares of RM1 each at RM11.11 per ordinary share via a private placement to eligible investors for a total cash consideration of RM15.5 million to fund the Company's investment in a subsidiary.
- b) 50,000 new ordinary shares of RM1 each for cash arising from the exercise of employees' share options at a weighted average exercise price of RM9 per ordinary share.
- c) 20,000,000 redeemable preference shares of RM1 each at RM1 per redeemable preference share for a total cash consideration of RM20,000,000 for working capital purposes.

There were no other changes in the authorised, issued and paid-up capital of the Company during the financial year.

During the financial year, the Company issued 50,000,000 convertible notes for a total cash consideration of RM50,000,000. The convertible notes are convertible into 2,500,000 ordinary shares of RM1 each in June 2018 at the option of the holder, which is at a rate of one (1) ordinary share of RM1 each for every twenty (20) convertible notes held; unconverted notes become repayable on demand.

Options granted over unissued shares

S169(11)

No options were granted to any person to take up unissued shares of the Company during the financial year apart from the issue of options pursuant to the ESOS.

At an extraordinary general meeting held on 1 October 2008, the Company's shareholders approved the establishment of an ESOS of not more than 10% of the issued share capital of the Company or 10,000,000 new ordinary shares, whichever is higher, to eligible Directors and employees of the Group.

Reference

Directors' Report (continued) For the year ended 31 December 2014

Options granted over unissued shares (continued)

The salient features of the ESOS scheme are, inter alia, as follows:

If the option to take up shares of the entity has not been conferred generally on all the holders of a class of shares or debentures of the entity, S169(11) and (13) require the name of the person to whom the option has been granted during the year to be disclosed, unless a waiver is obtained from the CCM.

- Eligible executives are those executives (including full-time executive directors) of the Group who have been confirmed in service on the date of the offer. The maximum allowable allotments for the full-time executive directors have been approved by the shareholders of the Company in a general meeting.
- The aggregate number of shares to be issued under the ESOS shall not be more than 10% of the ii) issued share capital of the Company or 10,000,000 new ordinary shares, whichever is higher.
- iii) The Scheme shall be in force for a period of ten (10) years from the first grant date.
- iv) The option price shall not be at a discount of more than 10% (or such discount as the relevant authorities shall permit) from the 5-day weighted average market price of the shares of the Company preceding the date of offer and shall in no event be less than the par value of the shares of the Company of RM1.
- An option holder may, in a particular year, exercise up to such maximum number of shares in the option certificate or as determined by the Board of Directors.
- vi) The option granted to eligible executives will lapse when they are no longer in employment with the Group.

The options offered to take up unissued ordinary shares of RM1 each and the exercise prices are as follows:

Number of options over ordinary shares of RM1 each

		At				At
	Exercise	1 January			3	1 December
Date of offer	price	2014	Granted	Exercised	Forfeited	2014
1 January 2009	RM9.00	4,000,000	-	50,000	300,000	3,650,000
1 January 2013	RM9.50	2,000,000	-	-	200,000	1,800,000
1 January 2014	RM12.00	-	2,000,000	-	-	2,000,000
	_	6,000,000	2,000,000	50,000	500,000	7,450,000

S169(11), S169(A) The Company has been granted exemption by the Companies Commission of Malaysia from having to disclose in this report the names of persons to whom options have been granted during the financial year and details of their holdings as required by Section 169(11) of the Companies Act, 1965. This information has been separately filed with the Companies Commission of Malaysia.

Reference

11

Directors' Report (continued) For the year ended 31 December 2014

Other statutory information

Before the financial statements of the Group and of the Company were made out, the Directors took reasonable steps to ascertain that:

S169(6)(i)

i) all known bad debts have been written off and adequate provision made for doubtful debts, and

S169(6)(k)

ii) any current assets which were unlikely to be realised in the ordinary course of business have been written down to an amount which they might be expected so to realise.

At the date of this report, the Directors are not aware of any circumstances:

S169(6)(j)

that would render the amount written off for bad debts or the amount of the provision for doubtful debts in the Group and in the Company inadequate to any substantial extent, or

S169(6)(I)(i)

ii) that would render the value attributed to the current assets in the financial statements of the Group and of the Company misleading, or

S169(6)(I)(ii)

which have arisen which render adherence to the existing method of valuation of assets or liabilities of the Group and of the Company misleading or inappropriate, or

S169(6)(o)

iv) not otherwise dealt with in this report or the financial statements that would render any amount stated in the financial statements of the Group and of the Company misleading.

At the date of this report, there does not exist:

S169(6)(m)(i)

i) any charge on the assets of the Group or of the Company that has arisen since the end of the financial year and which secures the liabilities of any other person, or

S169(6)(m)(ii)

ii) any contingent liability in respect of the Group or of the Company that has arisen since the end of the financial year.

S169(6)(n)

No contingent liability or other liability of any company in the Group has become enforceable, or is likely to become enforceable within the period of twelve months after the end of the financial year which, in the opinion of the Directors, will or may substantially affect the ability of the Group and of the Company to meet their obligations as and when they fall due.

S169(6)(p) S169(7)

S169(6)(q)

In the opinion of the Directors, except for those disclosed in note XX to the financial statements, the financial performance of the Group and of the Company for the financial year ended 31 December 2014 have not been substantially affected by any item, transaction or event of a material and unusual nature nor has any such item, transaction or event occurred in the interval between the end of that financial year and the date of this report.

Reference Directors' Report (continued)
For the year ended 31 December 2014

Auditors
The auditors, Messrs KPMG, have indicated their willingness to accept re-appointment.

Signed on behalf of the Board of Directors in accordance with a resolution of the Directors:

Tan Sri Dato' Haji Ghazali bin Musa

Datuk Seri Mokhtar bin Haji Abdul Rahim

Wonderful Malaysia Berhad and its subsidiaries: Illustrative Financial Statements 2014

Kuala Lumpur 24 February 2015

12

Index to the Illustrative Financial Statements

State	ments of financial position	Page 15	20.	t Trade and other payables	Page 151
			20.	Trade and other payables	
	ments of profit or loss and other prehensive income	19	21.	Revenue	153
State	ments of changes in equity	23	22.	Finance income	155
State	ments of cash flows	31	23.	Finance costs	155
Note	s to the financial statements:		24.	Tax expense	157
1.	Basis of preparation	37	25.	Discontinued operation/Disposal of subsidiary	161
2.	Significant accounting policies	41	26.	Profit for the year	163
3.	Property, plant and equipment	85	27.	Other comprehensive income	165
4.	Investment properties	89	28.	Earnings/(Loss) per ordinary share	167
5.	Intangible assets	95	29.	Dividends	169
6.	Investments in subsidiaries	103	30.	Operating segments	171
7.	Investments in associates/joint venture	109	31.	Financial instruments	181
8.	Other investments	117	32.	Capital management	213
9.	Deferred tax assets/(liabilities)	119	33.	Operating leases	215
10.	Trade and other receivables	123	34.	Capital and other commitments	215
11.	Inventories	125	35.	Contingencies	217
12.	Derivative financial assets/(liabilities)	127	36.	Related parties	219
13.	Cash and cash equivalents	127	37.	Acquisition of subsidiary and non-controlling interests	225
14.	Disposal group held for sale	129	38.	Interest in joint operation	229
15.	Capital and reserves	131	39.	Interest in unconsolidated structured entities	229
16.	Loans and borrowings	135	40.	Subsequent event	229
17.	Employee benefits	139	41.	Significant changes in accounting policies	231
18.	Deferred income	147	42.	Comparative figures	231
19.	Provisions	149	43.	Supplementary financial information on the breakdown of realised and unrealised profits or losses	233

Wonderful Malaysia Berhad and its subsidiaries: Illustrative Financial Statements 2014
 Company No. IXOIXO – X (Incorporated in Malaysia)

Note Reference **Explanatory note**

1.	101.10, 40A, 40B, 40C, 40D	A third statement of financial position as at the beginning of the preceding period is required only if a retrospective change in accounting policy, a retrospective correction of an error or a reclassification has a material effect on the information in the statement of financial position.
		Except for the disclosures required under MFRS 108, notes related to the third statement of financial position are no longer required.
		The third statement of financial position to be presented is at the beginning of the preceding period, rather than at the beginning of the earliest comparative period presented. This is also the case even if an entity provides additional comparative information beyond the minimum comparative information requirements.
	101.10	In these illustrative financial statements, the titles of the statements are consistent with the titles used in MFRS 101. However, these terms are not mandatory and different titles are permitted.
	101.45	The presentation and classification of items in the financial statements is retained from one period to the next unless: changes are required by a new standard or interpretation; or it is apparent, following a significant change to an entity's operations or a review of its financial statements, that another presentation or classification would be more appropriate. In this case, the
		entity also considers the criteria for the selection and application of accounting policies in MFRS 108, Accounting Policies, Changes in Accounting Estimates and Errors.
2.	101.55, 58	Additional line items, headings and subtotals are presented separately in the statement of financial position when such presentation is relevant to an understanding of the entity's financial position. The judgement used is based on an assessment of the nature and liquidity of the assets, the function of assets within the entity, as well as the amounts, nature and timing of liabilities.
	101.57	MFRS 101 does not prescribe the order or format in which an entity presents items. Additional line items are included when the size, nature or function of an item or aggregation of similar items is such that separate presentation is relevant to an understanding of the entity's financial position and the descriptions used, and the ordering of items or aggregation of similar items may be amended according to the nature of the entity and its transactions to provide information that is relevant to an understanding of an entity's financial position. As a minimum, the line items required by MFRS 101.54 shall be presented on the face of the statement of financial position.
	101.32	An entity shall not offset assets and liabilities or income and expenses, unless required or permitted by a MFRS.
3.	101.60, 61	In these illustrative financial statements we have presented current and non-current assets, and current and non-current liabilities as separate classifications in the statement of financial position. An entity may present its assets and liabilities broadly in order of liquidity if such presentation provides reliable and more relevant information. Whichever method of presentation is adopted, for each asset and liability line item that combines amounts expected to be recovered or settled within (1) no more than 12 months after the end of the reporting period, and (2) more than 12 months after the end of the reporting period, an entity discloses in the notes the amount expected to be recovered or settled after more than 12 months.
4.	101.56	When current and non-current classification is used in the statement of financial position, do not classify deferred tax assets (liabilities) as current assets (liabilities).
5.	101.54(n), 112.71	An entity offsets current tax assets and current tax liabilities only if it has a legally enforceable right to set off the recognised amounts and intends to realise the asset and settle the liability on a net basis or simultaneously. An entity treats deferred tax assets and deferred tax liabilities in the same manner.

Statements of financial position 1, 2, 3 As at 31 December 2014 Reference

101.10(a), 113

			Group			Company		
		Note	31.12.2014	31.12.2013	1.1.2013 ¹	31.12.2014	31.12.2013	
			RM'000	RM'000	RM'000	RM'000	RM'000	
				Restated	Restated			
	Assets							
101.54(a)	Property, plant and							
	equipment	3	266,860	310,490	358,570	-	-	
101.54(b)	Investment properties	4	93,290	99,060	94,220	-	-	
101.54(c)	Intangible assets	5	59,120	47,410	54,910	-	-	
101.55	Investments in							
	subsidiaries	6	-	-	-	280,180	190,360	
101.54(e)	Investments in associates	7	20,250	15,580	10,910	-	-	
101.54(d)	Other investments	8	37,530	36,140	34,200	-	-	
101.54(o), 56	Deferred tax assets ^{4, 5}	9	1,410	13,800	12,120	-	-	
101.54(h)	Trade and other							
	receivables	10	-	-	-	31,200	25,440	
101.60	Total non-current assets ³		478,460	522,480	564,930	311,380	215,800	
101.54(g)	Inventories	11	145,796	141,190	113,130	-	-	
101.54(d)	Other investments	8	5,400	6,179	7,320	-	-	
101.54(n)	Current tax assets ⁵		610	1,150	2,600	-	-	
101.54(h)	Trade and other							
	receivables	10	133,176	179,450	165,810	2,876	7,430	
101.55	Prepayments and other							
	assets		280	702	250	60	-	
101.54(d)	Derivative financial assets	12	2,234	3,251	4,050	-	-	
101.54(i)	Cash and cash							
	equivalents	13	18,350	18,500	18,000	14,980	11,490	
			305,846	350,422	311,160	17,916	18,920	
5.38-40, 101.54(j)	Assets classified as held							
	for sale ⁶	14	144,100	-	-	-		
101.60	Total current assets ³		449,946	350,422	311,160	17,916	18,920	
	Total assets		928,406	872,902	876,090	329,296	234,720	

Note Reference **Explanatory note**

16

		,
6.	5.38	An entity presents a non-current asset classified as held for sale and the assets of a disposal group classified as held for sale separately from other assets in the statement of financial position. The liabilities of a disposal group classified as held for sale is presented separately from other liabilities in the statement of financial position. Those assets and liabilities shall not be offset and are presented as a single amount.
	5.40	Comparatives are not restated to reflect classification as held for sale at the current reporting period.
	101.66	In our view, non-current assets, assets of disposal groups and liabilities of disposal groups classified as held for sale or distribution are classified as current in the statement of financial position as they are expected to be realised within 12 months of the date of classification as held for sale or distribution. Consequently, the presentation of a "three column statement of financial position" with the headings of "Assets/Liabilities not for sale", "Assets/Liabilities held for sale" and "Total" generally would not be appropriate if the assets and liabilities held for sale or distribution continue to be included in non-current line items.
	101.25	When the financial statements are not prepared on a going concern basis, disclose: (a) the fact that the financial statements are not prepared on a going concern basis; (b) the basis on which the financial statements are prepared; and (c) the reason why the entity is not considered to be a going concern.
	101.36	When an entity changes its reporting date and presents financial statements for a period longer or shorter than one year, an entity discloses, in addition to the period covered by the financial statements: (a) the reason for using a longer or shorter period; and (b) the fact that comparative amounts presented in the financial statements are not entirely comparable.

Statements of financial position^{1, 2, 3} (continued) As at 31 December 2014 Reference

101.10(a), 113

Note RM'000 RM'000 RM'000 RM'000 RM'000 RM'000 Restated Restated Company Part of the Company Part of th	2
Restated Restated Restated	
101.54(r), 78(e) Share capital 146,945 145,500 145,500 146,945 145,500 101.78(e) Share premium 49,685 35,000 35,000 49,685 35,000 101.54(r), 78(e) Reserves 199,535 132,422 82,550 48,450 49,900 Equity attributable to owners of the Company 15 396,165 312,922 263,050 245,080 230,400 101.54(q), 10.22 Non-controlling interests 12,335 8,420 6,010 -	
101.78(e) Share premium 49,685 35,000 35,000 49,685 35,000 101.54(r), 78(e) Reserves 199,535 132,422 82,550 48,450 49,900	
101.54(r), 78(e) Reserves 199,535 132,422 82,550 48,450 49,90 Equity attributable to owners of the Company 15 396,165 312,922 263,050 245,080 230,40 101.54(q), 10.22 Non-controlling interests 12,335 8,420 6,010 -	00
Equity attributable to owners of the Company 15 396,165 312,922 263,050 245,080 230,40 101.54(q), 10.22 Non-controlling interests 12,335 8,420 6,010 -	00
owners of the Company 15 396,165 312,922 263,050 245,080 230,40 101.54(q), 10.22 Non-controlling interests 12,335 8,420 6,010 -	00
101.54(q), 10.22 Non-controlling interests 12,335 8,420 6,010 -	
	10
Total equity 408,500 321,342 269,060 245,080 230,40	_
	00
Liabilities	
101.54(m) Loans and borrowings 16 213,281 195,060 254,260 66,170	_
Employee benefits 17 23,470 21,100 23,570 -	_
101.55, 120.24 Deferred income 18 14,620 15,000 -	_
101.54(I) Provisions 19 9,100 4,000 8,000 -	_
101.54(o), 56 Deferred tax liabilities ^{4, 5} 9 25,166 15,670 7,950 1,186	_
101.60 Total non-current	
liabilities ³ 285,637 250,830 308,780 67,356	_
101.54(m) Loans and borrowings 16 46,490 56,680 48,180 -	_
101.55, 111.42(b) Deferred income 18 1,400 1,300 1,680 -	_
101.54(I) Provisions 19 7,600 12,000 -	-
101.54(k) Trade and other payables 20 133,487 228,999 235,290 16,860 4,32	20
101.54(m) Derivative financial	
liabilities 121,1921,7511,100	
190,169 300,730 298,250 16,860 4,32	20
5.38-40, 101.54(p) Liabilities classified as held	
for sale ⁶ 14 44,100	-
Total liabilities 519,906 551,560 607,030 84,216 4,32 Total equity and	.U
liabilities 928,406 872,902 876,090 329,296 234,72	:0

The notes on pages 37 to 233 are an integral part of these financial statements.

Note Reference **Explanatory note**

1.	101.82A	An entity presents line items for amounts of other comprehensive income in the period, classified by nature (including share of the other comprehensive come of associates and joint ventures accounted for using the equity method) and grouped separately the items of other comprehensive income that would be reclassified to profit or loss in the future from those that would never be reclassified to profit or loss. Consequently, an entity that presents items of other comprehensive income before related tax effects would also have to allocate the aggregated tax amount between these sections.
	101.10	An entity is still allowed to use other titles for the statement of profit and loss and other comprehensive income.
2.	101.10A	An entity may present a single statement of profit or loss and other comprehensive income, with profit or loss and other comprehensive income presented in two sections. The sections are presented together, with the profit or loss section presented first followed directly by the other comprehensive income section. An entity may present the profit or loss section in a separate statement of profit or loss. If so, the separate statement of profit or loss immediately precedes the statement presenting comprehensive income, which begins with profit or loss.
		Appendix 1 provides an illustration of the two-statement approach.
	101.88	An entity recognises all items of income and expense in a period in profit or loss unless a MFRS requires or permits otherwise.
	101.99	An entity presents an analysis of expenses based on function or nature. In these illustrative financial statements, this analysis is based on functions within the entity. Individual material items are classified in accordance with their nature or function, consistent with the classification of items that are not material individually.
	101.104	Where expenses are disclosed by function, the nature of expenses, including depreciation and amortisation charges and employee benefits expense also needs to be disclosed in the notes to the financial statements.
3.	101.87	No items of income and expense may be presented as "extraordinary". The nature and amounts of material items are disclosed as a separate line item in the statement of profit or loss and other comprehensive income or in the notes.
	101.85	An entity presents additional line items, headings and subtotals when this is relevant to an understanding of its financial performance.
4.		MFRSs do not specify whether revenue can be presented only as a single line item in the statement of profit or loss and other comprehensive income, or whether an entity also may include the individual components of revenue in the statement of profit or loss and other comprehensive income, with a subtotal for revenue from continuing operations. In these illustrative financial statements we have presented revenue as one line item and the individual component of revenue are disclosed in the notes to the financial statements.
5.	5.37	Any gain or loss on the remeasurement of a non-current asset (or disposal group) classified as held for sale that does not meet the definition of a discontinued operation is included in profit or loss from continuing operations.
6.	IC 17.14, 15	When an entity settles the dividend payable, it recognises the difference, if any, between the carrying amount of the assets distributed and the carrying amount of the dividend payable in profit or loss. An entity presents this difference as a separate line item in profit or loss.

Reference Statements of profit or loss and other comprehensive income 1,2,3

101.10(b), 10A	For the year ended 31 December 2014
----------------	-------------------------------------

			Gro	oup	Company			
		Note	2014	2013	2014	2013		
			RM'000	RM'000	RM'000	RM'000		
				Restated				
	Continuing operations							
101.82(a), 103	Revenue ⁴	21	1,006,520	966,360	16,560	6,150		
101.99, 103, 102.36(d)	Cost of sales ²		(554,750)	(561,860)	-			
101.103	Gross profit		451,770	404,500	16,560	6,150		
	Other income		11,190	3,680	390	100		
101.99, 103	Distribution expenses ²		(179,400)	(170,120)	_	-		
101.99, 103	Administrative expenses ²		(171,420)	(147,690)	(11,418)	(3,540)		
101.99, 103, 138.126	Research and development expenses ²		(11,090)	(6,970)	-	-		
101.99, 103	Other expenses ²		(4,600)	-	-	-		
101.85	Results from operating activities ⁵		96,450	83,400	5,532	2,710		
		1						
	Finance income	22	8,966	4,800	4,260	1,650		
101.82(b)	Finance costs	23	(17,600)	(16,760)	(3,892)	-		
	Net finance (costs)/income		(8,634)	(11,960)	368	1,650		
	5 · · · · · · · · · · · · · · · · · · ·							
IC 17.15	Fair valuation gain/(loss) arising from							
	distribution of non-cash assets to owners ⁶		XXX		XXX			
101 00/-)	Share of profit of equity-accounted		<i>\text{\tinx}\\ \text{\tinx}\xi}\text{\tin}\text{\text{\text{\text{\text{\text{\text{\text{\text{\text{\tex{\tex</i>	-	****	-		
101.82(c)	associates/joint venture, net of tax		4,670	5,870				
101.85	Profit before tax		92,486	77,310	5,900	4,360		
101.00	Front before tax		32,400	77,310	5,900	4,300		
101.82(d), 112.77	Tax expense	24	(25,136)	(18,000)	(940)	(410)		
101.85	Profit from continuing operations		67,350	59,310	4,960	3,950		
	Discontinued operation							
5.33(a), 101.82(ea)	Profit/(Loss) from discontinued							
	operation, net of tax ⁷	25	3,790	(4,220)	-			
101.81A(a)	Profit for the year	26	71,140	55,090	4,960	3,950		

Note Reference **Explanatory note**

20

7.	5.33(b)	An entity discloses revenue, expenses, and the pre-tax profit or loss from discontinued operations;
<i>y</i> .	5.33(b)	income tax on the profit or loss from discontinued operations; the gain or loss on the disposal or measurement to fair value less cost to sell; and income tax on that gain or loss. In this publication, we have illustrated this analysis in the notes. An entity also may present this analysis in the statement of profit or loss and other comprehensive income, in a section identified as relating to discontinued operations. For example, a columnar format presenting the results from continuing and discontinued operations in separate columns is acceptable. This analysis is not required for disposal groups that are newly acquired subsidiaries that meet the criteria to be classified as held for sale on acquisition in paragraph 11 of MFRS 5.
	5.34	Unlike the statement of financial position, the comparative figures for discontinued operations would be restated to include information for all operations that have been discontinued by the end of the reporting period for the latest period presented.
8.	101.82A	The other comprehensive income section presents line items for amounts of other comprehensive income in the period, classified by nature (including share of the other comprehensive income of associates and joint ventures accounted for using the equity method) and grouped into those that, in accordance with other MFRSs: • will not be reclassified subsequently to profit or loss; and • will be reclassified subsequently to profit or loss when specific conditions are met.
	5.38	An entity presents separately any cumulative income or expense recognised in other comprehensive income relating to a non-current asset (or disposal group) classified as held for sale.
9.	133.2	An entity is required to present earnings per share if its ordinary shares or potential ordinary shares are publicly traded, or if it is in the process of issuing ordinary shares or potential ordinary shares in public securities markets.
	133.4	If an entity chooses to disclose earnings per share information in its separate financial statements, then it presents such earnings per share information only in its statement of profit or loss and other comprehensive income and not in the consolidated financial statements.
	133.67, 69	If basic and diluted earnings per share are equal, dual presentation can be accomplished in one line in the statement of profit or loss and other comprehensive income. An entity presents basic and diluted earnings per share, even if the amounts are negative (i.e. a loss per share).
	133.66	 An entity presents in the statement of profit or loss and other comprehensive income basic and diluted earnings per share for: profit or loss from continuing operations attributable to the ordinary shareholders of the parent entity; and profit or loss attributable to the ordinary shareholders of the parent entity for the period for each class of ordinary shares that has a different right to share in profit for the period.
	133.68	An entity that reports a discontinued operation discloses the basic and diluted amounts per share for the discontinued operation either in the statement of profit or loss and other comprehensive income or in the notes.
	133.73	If an entity discloses, in addition to basic and diluted earnings per share, amounts per share using a reported component of the statement of profit or loss and other comprehensive income other than one required by MFRS 133, then basic and diluted amounts per share relating to such a component shall be disclosed with equal prominence and presented in the notes. An entity discloses the basis on which the numerator is determined, including whether amounts per share are before tax or after tax.
10.	101.94	An entity may present reclassification adjustments directly in the statement of profit or loss and other comprehensive income or in the notes. This analysis is based on presentation directly in the statement of profit or loss and comprehensive income.

Reference Statements of profit or loss and other comprehensive income 1,2,3 (continued) For the year ended 31 December 2014

101.82A	101.10(b), 10A	Tot the year chaese of Becomber 2011		Gı	roup	Company			
101.82A			Note		RM'000				
119.938 Remeasurement to defined benefit liability Revaluation of property, plant and equipment upon transfer of properties to investment properties 1,900 - - -	101.82A	Other comprehensive income, net of tax ⁸							
19.938 Remeasurement of defined benefit liability Revaluation of property, plant and equipment upon transfer of properties to investment properties 1,900 - - - -	101.82A(a)								
Revaluation of property, plant and equipment upon transfer of properties to investment properties 1,900 - - - -									
equipment upon transfer of properties to investment properties 1,900 - - - - - - - - -	119.93B	•		720	(150)	-	-		
Investment properties 1,900 - - - - - - -									
Share of gain/floss) of equity-accounted associates/joint venture				1 900					
101.82Alb		·		1,300	_		_		
101.82A b Items that are or may be reclassified subsequently to profit or loss'		• ,		XXX	XXX	_	_		
Subsequently to profit or loss 1		•	27	2,620	(150)	-	-		
7.23(c) Cash flow hedge 7.20(a)(ii) Fair value of available-for-sale financial assets	101.82A(b)	Items that are or may be reclassified							
Table Fair value of available-for-sale financial assets 1,590 410		subsequently to profit or loss ¹							
assets				853	-	-	-		
Available-for-sale financial assets - reclassified to profit or loss 10	7.20(a)(ii)								
Total comprehensive income attributable to: Total comprehensive income attributable to: Total comprehensive income attributable to: Total comprehensive income for the year Total comprehensive income attributable to: Total comprehensive income for the year Total comprehensive income for the				1,590	410	-	-		
121.52(b) Foreign currency translation differences for foreign operations 2,669 2,472 -				1/1/1/	V/V/				
foreign operations	101 E0/b)			XXX	XXX	-	-		
Hedge of net investment Share of gain/(loss) of equity-accounted associates/joint venture 27 3,878 2,882 - - -	121.52(b)	,		2 669	2 472	_	_		
Share of gain/(loss) of equity-accounted associates/joint venture 27 3,878 2,882 - - -					2,772	_	_		
Associates/joint venture 27 3,878 2,882 - -				(: , = 5					
101.81A(b) Other comprehensive income for the year, net of tax 6,498 2,732 - - -				XXX	XXX	-	-		
Vear, net of tax 5,498 2,732 - - -			27	3,878	2,882	-	-		
Total comprehensive income for the year	101.81A(b)	Other comprehensive income for the							
Profit attributable to: Owners of the Company 67,380 52,900 4,960 3,950 Owners of the Company 71,140 55,090 4,960 3,950 Owners of the year 71,140 55,090 4,960 3,950 Total comprehensive income attributable to:		-				-			
101.81B(a)(ii) Owners of the Company Non-controlling interests 3,760 2,190 - - -	101.81A(c)	Total comprehensive income for the year		77,638	57,822	4,960	3,950		
101.81B(a)(ii) Owners of the Company Non-controlling interests 3,760 2,190 - - -		Duelit estable to							
Non-controlling interests 3,760 2,190 - - - Profit for the year 71,140 55,090 4,960 3,950 Total comprehensive income attributable to: 73,608 55,412 4,960 3,950 101.81B(b)(ii)	101 01 D/o\/;;\			67 390	52 900	4 960	3 950		
Total comprehensive income attributable to: 101.81B(b)(ii)						4,900	3,330		
101.818(b)(ii) Owners of the Company 73,608 55,412 4,960 3,950 101.818(b)(i) Non-controlling interests 4,030 2,410 - - Total comprehensive income for the year 77,638 57,822 4,960 3,950 133.66, 68 Basic earnings/(loss) per ordinary share (sen):9 28 from continuing operations 63.5 57.2 4.1 (4.6) 133.66, 68 Diluted earnings/(loss) per ordinary share (sen):9 28 from continuing operation 4.1 (4.6) 133.66, 68 Diluted earnings/(loss) per ordinary share (sen):9 28 from continuing operations 62.8 56.9 133.66, 68 From discontinued operation 4.0 (4.5)	101.010(0)(1)					4.960	3.950		
to: 101.81B(b)(ii) Owners of the Company 101.81B(b)(i) Non-controlling interests Total comprehensive income for the year 133.66, 68 Basic earnings/(loss) per ordinary share (sen):9 from continuing operations from discontinued operation from continuing operations from continuing operations from continuing operations from continuing operations from discontinued operation from continuing operations from discontinued operation from discontinued ope				, -	,	,	-,		
101.81B(b)(ii) Owners of the Company 101.81B(b)(ii) Non-controlling interests Total comprehensive income for the year 133.66, 68 Basic earnings/(loss) per ordinary share (sen): from continuing operations from discontinued operation 133.66, 68 Diluted earnings/(loss) per ordinary share (sen): from continuing operations from continuing operations from continuing operations from continuing operations from discontinued operation 62.8 55,412 4,960 3,950 77,638 57,822 4,960 3,950 63.5 57.2 4.1 (4.6) 67.6 52.6									
Non-controlling interests	101.81B(b)(ii)			73,608	55,412	4,960	3,950		
133.66, 68 Basic earnings/(loss) per ordinary share (sen):9 from continuing operations from discontinued operation 133.66, 68 Diluted earnings/(loss) per ordinary share (sen):9 from continuing operations from discontinued operation 62.8 63.5 67.2 4.1 (4.6) 67.6 52.6		Non-controlling interests		4,030	2,410	-	-		
(sen):9 28 from continuing operations 63.5 57.2 from discontinued operation 4.1 (4.6) 67.6 52.6 133.66, 68 Diluted earnings/(loss) per ordinary share (sen):9 28 from continuing operations from discontinued operation 62.8 56.9 4.0 (4.5)		Total comprehensive income for the year		77,638	57,822	4,960	3,950		
(sen):9 28 from continuing operations 63.5 57.2 from discontinued operation 4.1 (4.6) 67.6 52.6 133.66, 68 Diluted earnings/(loss) per ordinary share (sen):9 28 from continuing operations from discontinued operation 62.8 56.9 4.0 (4.5)									
from continuing operations from discontinued operation 63.5 from discontinued operation 4.1 (4.6) 67.6 52.6 133.66, 68 Diluted earnings/(loss) per ordinary share (sen): from continuing operations from discontinued operation 62.8 56.9 from discontinued operation 4.0 (4.5)	133.66, 68								
from discontinued operation 4.1 (4.6) 67.6 52.6 133.66, 68 Diluted earnings/(loss) per ordinary share (sen):9 from continuing operations from discontinued operation 62.8 56.9 from discontinued operation 4.0 (4.5)			28	00.5	F7.0				
133.66, 68 Diluted earnings/(loss) per ordinary share (sen): from continuing operations from discontinued operation 67.6 52.6 68 69.8 69.9 69.9 60.9 60.9 60.9 60.9		- ,							
Diluted earnings/(loss) per ordinary share (sen):9 28 from continuing operations 62.8 56.9 from discontinued operation 4.0 (4.5)		nom discontinued operation							
(sen):928from continuing operations62.856.9from discontinued operation4.0(4.5)				07.0	52.0				
(sen):928from continuing operations62.856.9from discontinued operation4.0(4.5)	133.66. 68	Diluted earnings/(loss) per ordinary share							
from continuing operations 62.8 56.9 from discontinued operation 4.0 (4.5)			28						
				62.8	56.9				
66.8 52.4		from discontinued operation		4.0	(4.5)				
			i	66.8	52.4	1			

The notes on pages 37 to 233 are an integral part of these financial statements.

22

Note	Reference	Explanatory note
1.	101.80	An entity without share capital (e.g. a partnership or trust) discloses information equivalent to that required for other entities, showing changes during the period in each category of equity interest and the rights, preferences and restrictions attaching to each category of equity interest.
2.	101.106A	An entity presents either in the statement of changes in equity or in the notes an analysis of other comprehensive income by item for each component of equity in accordance with MFRS 101.106A. In these illustrative financial statements, we have presented the analysis of other comprehensive income by item in the statement of changes in equity.
3.		Entities in Malaysia refer to section 67A of the Companies Act, 1965 and MASB TR 1 (revised), <i>Share Buybacks – Accounting and Disclosure</i> on purchases of own shares.
	TR 1.21	When a public listed company repurchases its own shares, the shares repurchased shall be accounted for either under the treasury stock method, the share retirement method, or a combination of both methods.
	TR 1.23	Where the share retirement method is applied, the nominal value of the shares repurchased shall be cancelled by a debit to the share capital account. An amount equivalent to the nominal value of the shares repurchased shall be transferred to a capital redemption reserve.
	TR 1.24	The consideration, including any acquisition cost and premium or discount arising from the shares repurchased, shall be adjusted directly to the share premium account or any other suitable reserve. In the circumstance where there is no or insufficient share premium, the consideration, or its balance thereof, shall be adjusted to any other suitable reserve.
	TR 1.25	The shares cancelled and the adjustments made to share premium or reserves shall be shown as a movement in the share capital account and the share premium or reserve account respectively.
	TR 1.28	Where the treasury stock method is applied, the shares repurchased and held as treasury shares shall be measured and carried at the cost of repurchase on initial recognition and subsequently. It shall not be revalued for subsequent changes in the fair value or market price of the shares.
	TR 1.29	On presentation in the statement of financial position, the carrying amount of the treasury shares shall be offset against equity. The amount of outstanding shares in issue after the setoff shall be disclosed. To the extent that the carrying amount of the treasury shares exceeds the share premium account, it shall be considered as a reduction of any other reserves as may be permitted by Bursa's Listing Requirements and that fact shall be disclosed.
	132.33	An entity presents own shares purchased as a deduction from equity. Consideration received when own shares held are reissued is presented as a change in equity, and no gain or loss is recognised.
4.		MFRS 2, Share-based Payment does not address specifically how share-based payment transactions are presented within equity, e.g. whether an increase in equity in connection with a share-based payment transaction is presented in a separate line item within equity or within retained earnings. In our view, either approach would be allowed under MFRSs.

Reference Consolidated statement of changes in equity

		/				Attributab	le to owne	rs of the Co	mpany				/		
		/				N	lon-distribu	table			/ l	Distributable)		
										Revalua-	Share			Non-	
9Sch2(1)(d)	Group		Share	Share	Treasury	Capital T	ranslation	Hedging	Fair value	tion	option	Retained		controlling	Total
		Note	capital ¹ RM′000	premium RM'000	shares RM'000	reserve RM'000	reserve RM'000	reserve RM'000	reserve RM'000	reserve RM'000	reserve RM'000	earnings RM′000	Total RM'000	interests RM'000	equity RM′000
	At 1 January 2013, as														
	previously stated		145,500	35,000	-	-	(630)	_	1,080	-	8,000	74,100	263,050	6,010	269,060
	Impact of changes in accounting														
	policies		XXX	XXX	XXX	XXX	XXX	XXX	XXX	XXX	XXX	XXX	XXX	XXX	XXX
	At 1 January 2013, restated	_	145,500	35,000	-	-	(630)	-	1,080	-	8,000	74,100	263,050	6,010	269,060
	Remeasurement of defined	Г													
	benefit liability ²		-	-	-	-	-	-	-	-	-	(150)	(150)	-	(150)
	Fair value of available-for-sale														
	financial assets ²		-	-	-	-	-	-	410	-	-	-	410	-	410
	Foreign currency translation														
	differences for foreign														
	operations ²		-	-	-	-	2,252	-	-	-	-	-	2,252	220	2,472
	Total other comprehensive														
	income for the year ²		-	-	-	-	2,252	-	410	-	-	(150)	2,512	220	2,732
101.106(d)(i)	Profit for the year		-	-	-	-	-	-	-	-	-	52,900	52,900	2,190	55,090
101.106(a)	Total comprehensive income														
	for the year		-	-	-	-	2,252	-	410	-	-	52,750	55,412	2,410	57,822
	Contributions by and														
	distributions to owners of														
	the Company	-													
132.33	- Own shares acquired ³	15	-	-	(2,800)	-	-	-	-	-	-	-	(2,800)	-	(2,800)
	- Share-based payment														
	transactions ⁴	17	-	-	-	-	-	-	-	-	2,500	-	2,500	-	2,500
101.107	- Dividends to owners of														
	the Company	29	-	-	-	-	-	-	-	-	-	(5,240)	(5,240)	-	(5,240)
	Total transactions with														
	owners of the Company	_	-	-	(2,800)	-	-	-		-	2,500	(5,240)	(5,540)	-	(5,540)
	At 31 December 2013, restated	_	145,500	35,000	(2,800)	-	1,622	-	1,490	-	10,500	121,610	312,922	8,420	321,342

24 Wonderful Malaysia Berhad and its subsidiaries: Illustrative Financial Statements 2014 Company No. IX0IX0 – X (Incorporated in Malaysia)	
This page has been left blank intentionally.	

Reference Consolidated statement of changes in equity (continued)

101.10 (c) For the year ended 31 December 2014

	•		/										/		
			/			N	lon-distribu	ıtable				Distributable	9		
										Revalua-	Share			Non-	
9Sch2(1)(d)	Group		Share	Share	Treasury	Capital T	ranslation	Hedging	Fair value	tion	option	Retained		controlling	Total
		Note	capital ¹	premium	shares	reserve	reserve	reserve	reserve	reserve	reserve	earnings	Total	interests	equity
			RM'000	RM'000	RM'000	RM'000	RM'000	RM'000	RM'000	RM'000	RM'000	RM'000	RM'000	RM'000	RM'000
	At 1 January 2014, restated	ı	145,500	35,000	(2,800)	-	1,622	-	1,490	-	10,500	121,610	312,922	8,420	321,342
	Remeasurement of defined														
	benefit liability ²		-	-	-	-	-	-	-	-	-	720	720	-	720
	Revaluation of property, plant														
	and equipment upon														
	transfer of properties to														
	investment properties ²		-	-	-	-	-	-	-	1,900	-	-	1,900	-	1,900
	Cash flow hedge ²		-	-	-	-	-	853	-	-	-	-	853	-	853
	Fair value of available-for-sale														
	financial assets ²		-	-	-	-	-	-	1,590	-	-	-	1,590	-	1,590
	Foreign currency translation														
	differences for foreign														
	operations ²		-	-	-	-	2,399	-	-	-	-	-	2,399	270	2,669
	Hedge of net investment ²		-	-	-	-	(1,234)	-	-	-	-	-	(1,234)	-	(1,234)
	Total other comprehensive														
	income for the year ²		-	-	-	-	1,165	853	1,590	1,900	-	720	6,228	270	6,498
101.106(d)(i)	Profit for the year		-	-	-	-	-	-	-	-	-	67,380	67,380	3,760	71,140
101.106(a)	Total comprehensive income														
	for the year		-	-	-	-	1,165	853	1,590	1,900	-	68,100	73,608	4,030	77,638

Wonderful Malaysia Berhad and its subsidiaries: Illustrative Financial Statements 2014 26 Company No. IX0IX0 – X (Incorporated in Malaysia) This page has been left blank intentionally.

Reference Consolidated statement of changes in equity (continued)

101.10 (c)	For the year ended 31	Deceml	oer 2014												
			/			Attributa	able to own	ers of the C	Company				/		
			/				Non-distril	outable			/	Distributable)		
										Revalua-	Share			Non-	
			Share	Share	Treasury	Capital T	ranslation	Hedging	Fair value	tion	option	Retained		controlling	Total
9Sch2(1)(d)	Group	Note	capital ¹ RM′000	premium RM'000	shares RM'000	reserve RM'000	reserve RM'000	reserve RM'000	reserve RM'000	reserve RM'000	reserve RM'000	earnings RM′000	Total RM'000	interests RM'000	equity RM'000
	Contributions by and		11111 000	11111 000	11111 000	11111 000	11111 000	11111 000	THIVI OOO	1111 000	11111 000	11111 000	11111 000	THIVI OOO	THIN OOO
	distributions to owners of														
	the Company														
	- Share options exercised	17	50	400	-	-	-	-	-	-	-	-	450	-	450
	- Share-based payment														
	transactions4	17	-	-	-	-	-	-	-	-	4,100	-	4,100	-	4,100
101.106(d)(iii)	- Issue of ordinary shares	15	1,395	14,105	-	-	-	-	-	-	-	-	15,500	-	15,500
101.106(d)(iii)	- Own shares sold ³	15	-	80	220	-	-	-	-	-	-	-	300	-	300
132.33	- Issue of convertible														
	notes, net of tax		-	-	-	1,800	-	-	-	-	-	-	1,800	-	1,800
101.106(d)(iii)	- Dividends to owners of														
	the Company	29	-	-	-	-	-	-	-	-	-	(12,430)	(12,430)	-	(12,430)
			1,445	14,585	220	1,800	-	-	-	-	4,100	(12,430)	9,720	-	9,720
	Changes in ownership	07										(05)	(05)	(4.4.5)	(000)
	interests in a subsidiary	37	-	-	-	-	-	-	-	-	-	(85)	(85)	(115)	(200)
	Total transactions with		4 445	44.505	000	1.000					4.400	(40 545)	0.005	(4.4.5)	0.500
	owners of the Company		1,445	14,585	220	1,800	-	-	-	-	4,100	(12,515)	9,635	(115)	9,520
	Transfer to share premium														
	for share options														
	exercised		-	100	-	-	-	-	-	-	(100)	-	-	-	_

The notes on pages 37 to 233 are an integral part of these financial statements.

146,945

49,685

At 31 December 2014

(2,580)

1,800

2,787

853

3,080

1,900

14,500

177,195

396,165

12,335 408,500

Wonderful Malaysia Berhad and its subsidiaries: Illustrative Financial Statements 2014 28 Company No. IX0IX0 – X (Incorporated in Malaysia) This page has been left blank intentionally.

Reference 101.10 (c)	Statement of changes in equity For the year ended 31 December 2014	,			Attributable to	ourners of th	ha Campany		,
		,	,		Attributable to Ion-distributabl			Dietributable	/
9Sch2(1)(d)	Company	Note	Share capital RM′000	Share premium RM′000	Treasury shares RM'000		Share option reserve RM'000	Retained earnings RM'000	Total equity RM'000
	At 1 January 2013		145,500	35,000	_	-	8,000	43,490	231,990
101.106(a)	Profit and total comprehensive income for the year		-	-	-	-	-	3,950	3,950
	Contributions by and distributions to owners of the Company								
101.106(d)(iii)	- Own shares acquired ³	15	-	-	(2,800)	_	-	-	(2,800)
	- Share-based payment transactions ⁴	17	-	-	-	-	2,500	-	2,500
101.106(d)(iii)	- Dividends to owners of the Company	29	-	-	-	-	-	(5,240)	(5,240)
	Total transactions with owners of the Company	_	-	-	(2,800)	-	2,500	(5,240)	(5,540)
	At 31 December 2013/1 January 2014		145,500	35,000	(2,800)	-	10,500	42,200	230,400
101.106(a)	Profit and total comprehensive income for the year Contributions by and distributions to owners of the Company		-	-	-	-	-	4,960	4,960
132.33	- Share options exercised	17	50	400	-	_	-	-	450
	- Share-based payment transactions ⁴	17	-	-	-	-	4,100	-	4,100
101.106(d)(iii)	- Issue of ordinary shares	15	1,395	14,105	-	-	-	-	15,500
101.106(d)(iii)	- Own shares sold	15	-	80	220	-	-	-	300
	- Issue of convertible notes, net of tax		-	-	-	1,800	-	-	1,800
101.106(d)(iii)	- Dividends to owners of the Company	29	-	-	-	-	-	(12,430)	(12,430)
	Total transactions with owners of the Company		1,445	14,585	220	1,800	4,100	(12,430)	9,720
	Transfer to share premium for share options								
	exercised		-	100	-	-	(100)	-	-
	At 31 December 2014		146,945	49,685	(2,580)	1,800	14,500	34,730	245,080

The notes on pages 37 to 233 are an integral part of these financial statements.

30

107.31

presentation selected is applied consistently.

paid. An entity is required to choose its own policy for classifying interest and dividends paid as either operating or financing activities, and interest and dividends received as either operating or investing activities, depending on the nature of the interest and dividends received or paid. The

Reference Statements of cash flows^{1, 3} 101.10(d), 111 For the year ended 31 December 2014

	•		Gro	up	Company		
		Note	2014	2013	2014	2013	
			RM'000	RM'000	RM'000	RM'000	
107.18	Cash flows from operating activities 1, 2			Restated			
	Profit/(Loss) before tax from:4						
	- continuing operations		92,486	77,310	5,900	4,360	
	- discontinued operation	25	(1,620)	(4,660)	-		
			90,866	72,650	5,900	4,360	
	Adjustments for:						
	Amortisation of government grant	18	(380)	-	-	-	
	Change in fair value of investment						
	properties	4	(6,540)	(1,020)	-	-	
	Depreciation of property, plant and						
	equipment	3	50,010	51,220	-	-	
	Dividend income	26	(3,600)	(3,180)	(16,560)	(6,150)	
	Equity settled share-based payment						
	transactions	17	4,100	2,500	-	-	
	Finance income	22	(8,966)	(4,800)	(4,260)	(1,650)	
	Finance costs	23	17,600	16,760	3,892	-	
	Gain on disposal of property, plant and						
	equipment		(260)	(1,000)	-	-	
	Loss on disposal of other investments		150	-	-	-	
	Net impairment loss on financial assets		1,031	1,076	-	-	
	Net impairment loss on intangible assets	5	160	2,850	-	-	
	(Reversal of)/Impairment loss on property,						
	plant and equipment	3	(3,930)	11,230	-	-	
	Share of profit of equity-accounted						
	associates/joint venture, net of tax		(4,670)	(5,870)	-	-	
	Unrealised foreign exchange differences		(965)	(1,128)	-		
	Operating profit/(loss) before changes						
	in working capital		134,606	141,288	(11,028)	(3,440)	
	Change in employee benefits, provisions		0.070	(7.000)			
	and deferred income		3,870	(7,000)	-	-	
	Change in inventories		(21,896)	(20,290)	-	-	
	Change in trade and other payables		(38,161)	(4,940)	(1,699)	2,890	
	Change in trade and other receivables,		(22,005)	(1.4.200)	4.404	1 005	
	prepayments and other financial assets		(23,605)	(14,369)	4,494	1,065	
	Cash generated from/(used in)		E4 014	04.000	(0.000)	F1F	
107.01	operations		54,814	94,689	(8,233)	515	
107.31	Dividends received ⁵ Interest received ⁵		3,600	3,180	16,560	6,150 1,715	
107.31	Interest received* Interest paid ^{5, 6}		8,966	4,800	4,260	1,715	
107.31, 32	Tax paid ⁷		(19,078)	(16,260)	(3,025)	(3EO)	
107.35	·		(1,630)	(10,070)	(210)	(250)	
107.10	Net cash from operating activities		46,672	76,339	9,352	8,130	

Note Reference **Explanatory note**

6.		In our view, to the extent that borrowing costs are capitalised in respect of qualifying assets, the cost of acquiring those assets which would include borrowing costs should be split in the statement of cash flows. In such circumstances, the interest paid will be included in operating or financing activities depending on the entity's accounting policy for presenting interest paid in the statement of cash flows. This is consistent with the requirement to classify separately the different components of a single transaction.
7.	107.35	Taxes paid are classified as operating activities unless it is practicable to identify them with, and therefore classify them as financing or investing activities.
8.		In our view, in the consolidated financial statements transaction costs associated with a business combination, although ancillary to the assets acquired, are classified as operating activities since the transaction costs are not capitalised.
9.	107.39	In these illustrative financial statements, we have presented statements of cash flows that include an analysis of all cash flows in total, i.e. including both continuing and discontinued operations. Amounts related to discontinued operations by operating, investing and financing activities are disclosed in the notes (see note 25). However, in our view there are numerous ways in which cash flows from discontinued operations may be presented. This issue is discussed in our publication <i>Insights into IFRS</i> .
10.	107.8	Bank overdrafts that are repayable on demand and form an integral part of an entity's cash management are included as a component of cash and cash equivalents.

Statements of cash flows^{1, 3} (continued) For the year ended 31 December 2014 Reference

101.10(d), 111

	•		G	Group	Com	pany
		Note	2014	2013	2014	2013
			RM'000	RM'000	RM'000	RM'000
				Restated		
107.21	Cash flows from investing activities ^{2, 3}					
107.16(a)	Acquisition of investment properties	4	(5,050)	(4,370)	-	-
107.16(c)	Acquisition of other investments		(4,741)	(389)	-	-
107.16(a)	Acquisition of property, plant and equipment	3	(148,510)	(14,880)	-	-
107.39	Acquisition of subsidiary, net of cash and cash equivalents acquired ⁸	37.1	(21,250)	_	(25,000)	-
107.16(c)	Increase in investments in subsidiaries		· · · · ·	_	(64,820)	_
107.16(a)	Development costs	5	(12,720)	(5,150)	_	_
107.16(e)	Loans to subsidiaries		_	_	(5,760)	(2,000)
107.39	Disposal of discontinued operation ⁹					
	- Proceeds from disposal, net of cash					
	and cash equivalents disposed of	25	108,900	-	-	-
	- Tax paid on gain on disposal	25	(3,300)	-	-	-
107.16(b)	Proceeds from disposal of investment properties		24,800	1,680	_	_
107.16(d)	Proceeds from disposal of other		21,000	1,000		
107.10(0)	investments		5,370	_	-	-
107.16(b)	Proceeds from disposal of property, plant					
	and equipment		11,770	4,810	-	-
	Change in pledged deposits		(200)	(100)	-	-
107.10	Net cash used in investing activities		(44,931)	(18,399)	(95,580)	(2,000)
107.21	Cash flows from financing activities ^{2, 3}					
107.42A	Acquisition of non-controlling interests	37.2	(200)	_	-	-
107.31	Dividends paid to owners of the Company ⁵	29	(12,430)	(5,240)	(12,430)	(5,240)
107.17(c)	Proceeds from issue of convertible notes	20	48,000	(0,210)	48,000	(0,2 10)
107.17(0)	Equity-settled share-based payment		10,000		10,000	
	transactions reimbursed by subsidiaries		_	_	4,100	2,500
107.17(c)	Proceeds from issue of redeemable				·	•
	preference shares		19,948	_	19,948	-
107.17(a)	Proceeds from issue of share capital		15,950	_	15,950	-
107.17(c)	Proceeds from loan from subsidiaries		-	_	13,850	-
	Proceeds from sale of treasury shares		300	_	300	-
107.17(d)	Repayment of other borrowings		(40,969)	(44,720)	_	-
107.17(e)	Repayment of finance lease liabilities		(12,690)	(5,800)	-	-
107.17(d)	Repayment of loan from associate		(20,000)	-	_	-
107.17(b)	Repurchase of treasury shares		_	(2,800)	_	(2,800)
107.10	Net cash (used in)/from financing					
	activities	•	(2,091)	(58,560)	89,718	(5,540)

34	Wonderful Malaysia Berhad and its subsidiaries: Illustrative Financial Statements 2014 Company No. IX0IX0 – X (Incorporated in Malaysia)
	This page has been left blank intentionally.

Reference Statements of cash flows^{1, 3} (continued)

101.10(d), 111 For the year ended 31 December 2014

			Group	Com	npany
		2014	2013	2014	2013
		RM'000	RM'000	RM'000	RM'000
			Restated		
	Net (decrease)/increase in cash				
	and cash equivalents	(350)	(620)	3,490	590
107.28	Effect of exchange rate fluctuations				
	on cash held	(520)	1,200	-	-
	Cash and cash equivalents at 1				
	January	14,880	14,300	11,490	10,900
	Cash and cash equivalents at 31				
	December	14,010	14,880	14,980	11,490

Cash and cash equivalents

107.45 Cash and cash equivalents included in the statements of cash flows comprise the following statements of financial position amounts:

		Gro	oup	Company	
	Note	2014	2013	2014	2013
		RM'000	RM'000	RM'000	RM'000
Deposits	13	14,540	8,620	13,570	6,530
Less: Pledged deposits	13	(1,000)	(800)	-	
		13,540	7,820	13,570	6,530
Cash and bank balances	13	3,810	9,880	1,410	4,960
Bank overdraft ¹⁰	16	(3,340)	(2,820)	-	
		14,010	14,880	14,980	11,490

Acquisition of property, plant and equipment

107.43, 44, 9Sch2(1)(i)(v)

107.8

During the financial year, the Group acquired property, plant and equipment with an aggregate cost of RM158,510,000 (2013: RM14,880,000), of which RM10,000,000 (2013: Nil) were acquired by means of finance leases.

The notes on pages 37 to 233 are an integral part of these financial statements.

1.	101.7	The notes to the financial statements includes narrative descriptions or break-downs of amounts disclosed in the primary statements. They also include information about items that do not qualify for recognition in the financial statements.
	101.17(c)	Provide additional disclosures when compliance with the specific requirements in MFRSs is insufficient to enable users to understand the impact of particular transactions, other events and conditions on the entity's financial position and financial performance.
	101.21	When an entity has departed from a requirement of a MFRS in a prior period, and that departure affects the amounts recognised in the financial statements for the current period, it makes the disclosures set out in paragraph 20(c) and (d) of MFRS 101.
2.	101.36	When the entity changes its end of reporting period and annual financial statements are presented for a period longer or shorter than one year, an entity discloses the reason for the change and the fact that comparative amounts presented are not entirely comparable.
		In this and other cases an entity may wish to present <i>pro forma</i> information that is not required by MFRSs, for example <i>pro forma</i> comparative financial statements prepared as if the change in the end of the reporting period were effective for all periods presented.
3.	101.138(c), 124.13	An entity discloses the name of its parent and ultimate controlling party if different. It also discloses the name of its ultimate parent if not disclosed elsewhere in information published with the financial statements. In our view, the <i>ultimate parent</i> and the <i>ultimate controlling party</i> are not necessarily synonymous. This is because the definition of parent refers to an entity. Accordingly, an entity may have an ultimate parent and an ultimate controlling party. Therefore if the ultimate controlling party in the entity is an individual or a group of individuals, then the entity discloses the identity of that individual or the group of individuals and that relationship.
4.	110.17	An entity discloses the date that the financial report was authorised for issue and who gave that authorisation. If the entity's owners or others have the power to amend the financial statements after their issue, then an entity discloses the fact.
5.	101.16	An entity whose financial statements comply with MFRSs shall make an explicit and unreserved statement of such compliance in the notes. An entity shall not describe financial statements as complying with MFRSs unless they comply with all the requirements of MFRSs.
	101.16AA	Financial statements that have been prepared in accordance with MFRSs shall make an explicit and unreserved statement of compliance with IFRSs.
6.	101.19, 20, 23	In extremely rare circumstances in which management concludes that compliance with a requirement of a standard or an interpretation would be so misleading that it would conflict with the objective of financial statement set out in the Framework for the Preparation and Presentation of Financial Statements, an entity may depart from the requirement if the relevant regulatory framework requires or otherwise does not prohibit such a departure. Extensive disclosures are required in these circumstances.
7.	108.30	When an entity has not applied a new MFRS that has been issued, but is not yet effective, disclose: (a) that fact; and (b) known or reasonably estimable information relevant to assessing the possible impact that the application of the new MFRS will have on the entity's financial statements in the period of initial application.

Reference Notes to the financial statements¹

101.10(e), 138(a), 51(a) Wonderful Malaysia Berhad is a public limited liability company, incorporated and domiciled in Malaysia and is listed on the Main Market of Bursa Malaysia Securities Berhad. The addresses of the principal place of business and registered office of the Company are as follows:

Principal place of business

Wisma Extremely Wonderful Jalan Hartamas 50490 Kuala Lumpur Malaysia

Registered office

Wisma Wonderful 1505, Jalan Bintang Sinar 46200 Petaling Jaya Selangor, Malaysia

101.51(b), (c)

The consolidated financial statements of the Company as at and for the financial year ended 31 December 2014² comprise the Company and its subsidiaries (together referred to as the "Group" and individually referred to as "Group entities") and the Group's interests in associates *and joint ventures*. The financial statements of the Company as at and for the financial year ended 31 December 2014 also include joint operations.

101.138(b)

The Company is principally engaged in investment holding activities while the other Group entities are primarily involved in the manufacture and sale of paper and paper products.

101.138(c), 124.13 \$169(10) The immediate and ultimate holding companies during the financial year were Very Wonderful Sdn. Bhd. and Extremely Wonderful Sdn. Bhd. respectively. Both companies were incorporated in Malaysia. The ultimate controlling party of the Group is Datuk Seri Mokhtar bin Haji Abdul Rahim who is the controlling shareholder of the ultimate holding company.³

110.17

These financial statements were authorised for issue by the Board of Directors on 24 February 2015.4

101.112(a) 101.114(a)

1. Basis of preparation

(a) Statement of compliance^{5, 6}

101.16

The financial statements of the Group and the Company have been prepared in accordance with Malaysian Financial Reporting Standards ("MFRSs"), International Financial Reporting Standards and the requirements of Companies Act, 1965 in Malaysia.

108 30

The following are accounting standards, amendments and interpretations of the MFRSs that have been issued by the Malaysian Accounting Standards Board ("MASB") but have not been adopted by the Group and the Company:⁷

MFRSs, Interpretations and amendments effective for annual periods beginning on or after 1 July 2014

- Amendments to MFRS 1, First-time Adoption of Malaysian Financial Reporting Standards (Annual Improvements 2011-2013 Cycle)
- Amendments to MFRS 2, Share-based Payment (Annual Improvements 2010-2012 Cycle)
- Amendments to MFRS 3, Business Combinations (Annual Improvements 2010-2012 Cycle and 2011-2013 Cycle)
- Amendments to MFRS 8, Operating Segments (Annual Improvements 2010-2012 Cycle)
- Amendments to MFRS 13, Fair Value Measurement (Annual Improvements 2010-2012 Cycle and 2011-2013 Cycle)
- Amendments to MFRS 116, Property, Plant and Equipment (Annual Improvements 2010-2012 Cycle)
- Amendments to MFRS 119, Employee Benefits Defined Benefit Plans: Employee Contributions
- Amendments to MFRS 124, Related Party Disclosures (Annual Improvements 2010-2012 Cycle)
- Amendments to MFRS 138, Intangible Assets (Annual Improvements 2010-2012 Cycle)
- Amendments to MFRS 140, Investment Property (Annual Improvements 2011-2013 Cycle)

121.54

1. MASB has yet to issue MFRS 9, *Financial Instruments (2014)* as at the date of this publication. The illustration has been presented with the anticipation of the issuance of MFRS 9 by MASB.

2. Entities that have applied MFRS 9 (2009), MFRS 9 (2010) or MFRS 9 (2013) early 9.7.2.27 An entity shall apply the transition requirements in paragraphs 7.2.1-7.2.26 of MFRS 9, Financial Instruments (2014) at the relevant date of initial application. An entity shall apply each of the transition provisions in paragraphs 7.2.3-7.2.14 and 7.2.17-7.2.26 of MFRS 9, Financial Instruments (2014) only once (i.e. if an entity chooses an approach of applying MFRS 9 that involves more than one date of initial application, it cannot apply any of those provisions again if they were already applied at an earlier date) (See paragraphs 7.2.2 and 7.3.2. of MFRS 9, Financial Instruments (2014)). 9.7.2.28 An entity that applied IFRS 9 (2009), IFRS 9 (2010) or IFRS 9 (2013) and subsequently applies this (a) shall revoke its previous designation of a financial asset as measured at fair value through profit or loss if that designation was previously made in accordance with the condition in paragraph 4.1.5 of MFRS 9, Financial Instruments (2014) but that condition is no longer satisfied as a result of the application of this Standard; (b) may designate a financial asset as measured at fair value through profit or loss if that designation would not have previously satisfied the condition in paragraph 4.1.5 of MFRS 9, Financial Instruments (2014) but that condition is now satisfied as a result of the application of this Standard; (c) shall revoke its previous designation of a financial liability as measured at fair value through profit or loss if that designation was previously made in accordance with the condition in paragraph 4.2.2(a) of MFRS 9, Financial Instruments (2014) but that condition is no longer satisfied as a result of the application of this Standard; and (d) may designate a financial liability as measured at fair value through profit or loss if that designation would not have previously satisfied the condition in paragraph 4.2.2(a) of MFRS 9, Financial Instruments (2014) but that condition is now satisfied as a result of the application of this Standard. Such a designation and revocation shall be made on the basis of the facts and circumstances that exist at the date of initial application of this Standard. That classification shall be applied retrospectively. Withdrawal of IFRIC 9, IFRS 9 (2009), IFRS 9 (2010) and IFRS 9 (2013) 9.7.3.1 This Standard supersedes IFRIC 9 Reassessment of Embedded Derivatives. The requirements added to IFRS 9 in October 2010 incorporated the requirements previously set out in paragraphs 5 and 7 of IFRIC 9. As a consequential amendment, IFRS 1 First-time Adoption of International Financial Reporting Standards incorporated the requirements previously set out in paragraph 8 of IFRIC 9. 9.7.3.2 MFRS 9 (2014), Financial Instruments supersedes MFRS 9 (2009), MFRS 9 (2010) and MFRS 9 (2013). However, for annual periods beginning before 1 January 2018, an entity may elect to apply those earlier versions of MFRS 9 instead of applying this Standard if, and only if, the entity's relevant date of initial application is before 1 February 2015. 3. 101.25, Where applicable, an entity discloses any material uncertainties related to events or conditions that may cast significant doubt upon the entity's ability to continue as a going concern, whether they arise during the 110.16(b) period or after the end of the reporting period. 4. 121.53 If the financial statements are presented in a currency different from the parent entity's functional currency, then an entity discloses that fact, its functional currency, and the reason for using a different presentation currency. 9Sch6(1) For statutory financial statements presented in Malaysia, the presentation currency shall be in Ringgit

entity discloses that fact together with the reason for the change.

If there is a change in the functional currency of either the entity or a significant foreign operation, then the

101.112(a) 1. Basis of preparation (continued)

101.114(a) (a) Statement of compliance (continued)

MFRSs, Interpretations and amendments effective for annual periods beginning on or after 1 January 2016

- MFRS 14, Regulatory Deferral Accounts
- Amendments to MFRS 11, Joint Arrangements Accounting for Acquisitions of Interests in Joint Operations
- Amendments to MFRS 116, Property, Plant and Equipment and MFRS 138, Intangible Assets Clarification of Acceptable Methods of Depreciation and Amortisation
- Amendments to MFRS 116, Property, Plant and Equipment and MFRS 141, Agriculture Agriculture: Bearer Plants

MFRSs, Interpretations and amendments effective for annual periods beginning on or after 1 January 2017

MFRS 15, Revenue from Contracts with Customers

MFRSs, Interpretations and amendments effective for annual periods beginning on or after 1 January 2018 ¹

- MFRS 9, Financial Instruments (2014)²
- Amendments to MFRS 7, Financial Instruments: Disclosures Mandatory Effective Date of MFRS 9 and Transition Disclosures

The initial application of the abovementioned accounting standards, amendments or interpretations are not expected to have any material impacts to the financial statements of the Group and the Company except as mentioned below:

MFRS 15, Revenue from Contracts with Customers

MFRS 15 replaces the guidance in MFRS 111, Construction Contracts, MFRS 118, Revenue, IC Interpretation 13, Customer Loyalty Programmes, IC Interpretation 15, Agreements for Construction of Real Estate, IC Interpretation 18, Transfers of Assets from Customers and IC Interpretation 131, Revenue – Barter Transactions Involving Advertising Services. Upon adoption of MFRS 15, it is expected that the timing of revenue recognition might be different as compared with the current practices.

The adoption of MFRS 15 will result in a change in accounting policy. The Group is currently assessing the financial impact of adopting MFRS 15.

MFRS 9, Financial Instruments

MFRS 9 replaces the guidance in MFRS 139, Financial Instruments: Recognition and Measurement on the classification and measurement of financial assets. Upon adoption of MFRS 9, financial assets will be measured at either fair value or amortised cost. It is expected that the Group's investment in unquoted shares will be measured at fair value through other comprehensive income.

The adoption of MFRS 9 will result in a change in accounting policy. The Group is currently assessing the financial impact of adopting MFRS 9.

101.117(a) **(b) Basis of measurement**³

The financial statements have been prepared on the historical cost basis other than as disclosed in note 2.

101.51(d), (e) (c) Functional and presentation currency⁴

These financial statements are presented in Ringgit Malaysia ("RM"), which is the Company's functional currency. All financial information is presented in RM and has been rounded to the nearest thousand, unless otherwise stated.

40

1.	101.122	An entity discloses the judgements apart from those involving estimations, that management has made in the process of applying the entity's accounting policies and that have the most significant effect on the amounts recognised in the financial statements.
	101.125	An entity discloses the assumptions it makes about the future, and other major sources of estimation uncertainty at the end of the reporting period, that have a significant risk of resulting in a material adjustment to the carrying amounts of assets and liabilities within the next financial year.
2.	101.10(f), 40A 108.28, 29	When a change in accounting policy, either voluntarily or as a result of the initial application of a standard, has an effect on the current period or any prior period, an entity discloses, among other things, the amount of the adjustment for each line item in the financial statement which is affected. A third statement of financial position as at the beginning of the preceding period is required only if a retrospective change in accounting policy has a material effect on the information in the statement of financial position.
	108.49	If any prior period errors are corrected in the current year's financial statements, then an entity discloses: the nature of the prior period error; to the extent practicable, the amount of the correction for each financial statement line item affected, and basic and diluted earnings per share for each prior period presented; the amount of the correction at the beginning of the earliest prior period presented; and if retrospective restatement is impracticable for a particular prior period, then the circumstances that led to the existence of that condition and a description of how and from when the error has been corrected.
3.	101.117(a), (b)	The summary of accounting policies describe the measurement bases used in preparing the financial statements and the significant accounting policies used that are relevant to an understanding of the financial statements.
4.		When a change in accounting policy is the result of the adoption of a new, revised or amended MFRS, an entity applies the specific transitional requirements in that MFRS. However, in our view an entity nonetheless should comply with the disclosure requirements of MFRS 108, <i>Accounting Policies, Changes in Accounting Estimates and Errors</i> to the extent that transitional requirements do not include disclosure requirements. Even though it could be argued that the disclosures are not required because they are set out in the MFRS 108 requirements for voluntary changes in accounting policy, we believe that they are necessary in order to give a fair presentation.
5.	10.B87	Where necessary, adjustments are made to the financial statements of subsidiary to bring accounting policies in line with those used by other members of the group.

101.112(a)

41

1. Basis of preparation (continued)

(d) Use of estimates and judgements¹

101.122, 125, 129, 130 The preparation of the financial statements in conformity with MFRSs requires management to make judgements, estimates and assumptions that affect the application of accounting policies and the reported amounts of assets, liabilities, income and expenses. Actual results may differ from these estimates.

Estimates and underlying assumptions are reviewed on an ongoing basis. Revisions to accounting estimates are recognised in the period in which the estimates are revised and in any future periods affected.

There are no significant areas of estimation uncertainty and critical judgements in applying accounting policies that have significant effect on the amounts recognised in the financial statements other than those disclosed in the following notes:

- Note 4 valuation of investment properties
- Note 5 measurement of the recoverable amounts of cash-generating units
- Note 6 investments in subsidiaries
- Note 7 investments in associates
- Notes 19 and 35 provisions and contingencies
- Note 21 revenue
- Note 37 business combinations

101.112(a), 117, 9Sch6(5)

2. Significant accounting policies^{2,3,4}

The accounting policies set out below have been applied consistently to the periods presented in these financial statements and have been applied consistently by Group entities, unless otherwise stated.

(a) Basis of consolidation

(i) Subsidiaries⁵

10.20

Subsidiaries are entities, including structured entities, controlled by the Company. The financial statements of subsidiaries are included in the consolidated financial statements from the date that control commences until the date that control ceases.

10.6,7,

10.B49

The Group controls an entity when it is exposed, or has rights, to variable returns from its involvement with the entity and has the ability to affect those returns through its power over the entity. Potential voting rights are considered when assessing control only when such rights are substantive. The Group also considers it has de facto power over an investee when, despite not having the majority of voting rights, it has the current ability to direct the activities of the investee that significantly affect the investee's return.

127.10, 17(c)

Investments in subsidiaries are measured in the Company's statement of financial position at cost less any impairment losses, unless the investment is classified as held for sale or distribution. The cost of investment includes transaction costs.

(ii) Business combinations

Business combinations are accounted for using the acquisition method from the acquisition date, which is the date on which control is transferred to the Group.

3.32

For new acquisitions, the Group measures the cost of goodwill at the acquisition date as:

- the fair value of the consideration transferred; plus
- the recognised amount of any non-controlling interests in the acquiree; plus
- if the business combination is achieved in stages, the fair value of the existing equity interest in the acquiree; less
- the net recognised amount (generally fair value) of the identifiable assets acquired and liabilities assumed.

Note	Reference	Explanatory note
1.		The accounting for common control transactions in the absence of specific guidance in MFRSs is discussed in our publication <i>Insights to IFRS</i> . This publication illustrates one possible method to account for common control transactions.
2.		An associate may have accounting policies for items that are not applicable to the investor, for example when the investor's financial statements do not include line items in respect of an associate's financial statement items. If disclosure of the accounting policies of an associate is considered necessary for an understanding of income from associates, or the carrying amount of investments in associates in the statement of financial position, then in our view this information should be included in the accounting policy note regarding investments in associates.
		MFRSs do not specify whether the elimination of unrealised gains and losses resulting from transactions with equity accounted investees is presented as a reduction of the investment in the associate or as a reduction in the underlying asset, e.g. inventory. In our view, either approach is acceptable.

3.34

3.53

Reference Notes to the financial statements

2. Significant accounting policies (continued)

(a) Basis of consolidation (continued)

(ii) Business combinations (continued)

When the excess is negative, a bargain purchase gain is recognised immediately in profit or loss.

For each business combination, the Group elects whether it measures the non-controlling interests in the acquiree either at fair value or at the proportionate share of the acquiree's identifiable net assets at the acquisition date.

Transaction costs, other than those associated with the issue of debt or equity securities, that the Group incurs in connection with a business combination are expensed as incurred.

(iii) Acquisitions of non-controlling interests

The Group accounts for all changes in its ownership interest in a subsidiary that do not result in a loss of control as equity transactions between the Group and its non-controlling interest holders. Any difference between the Group's share of net assets before and after the change, and any consideration received or paid, is adjusted to or against Group reserves.

(iv) Acquisitions from entities under common controls¹

Business combinations arising from transfers of interests in entities that are under the control of the shareholder that controls the Group are accounted for as if the acquisition had occurred at the beginning of the earliest comparative period presented or, if later, at the date that common control was established; for this purpose comparatives are restated. The assets and liabilities acquired are recognised at the carrying amounts recognised previously in the Group controlling shareholder's consolidated financial statements. The components of equity of the acquired entities are added to the same components within Group equity and any resulting gain/loss is recognised directly in equity.

(v) Loss of control

Upon the loss of control of a subsidiary, the Group derecognises the assets and liabilities of the former subsidiary, any non-controlling interests and the other components of equity related to the former subsidiary from the consolidated statement of financial position. Any surplus or deficit arising on the loss of control is recognised in profit or loss. If the Group retains any interest in the former subsidiary, then such interest is measured at fair value at the date that control is lost. Subsequently, it is accounted for as an equity accounted investee or as an available-for-sale financial asset depending on the level of influence retained.

(vi) Associates²

Associates are entities, including unincorporated entities, in which the Group has significant influence, but not control, over the financial and operating policies.

Investments in associates are accounted for in the consolidated financial statements using the equity method less any impairment losses, unless it is classified as held for sale or distribution. The cost of the investment includes transaction costs. The consolidated financial statements include the Group's share of the profit or loss and other comprehensive income of the associates, after adjustments if any, to align the accounting policies with those of the Group, from the date that significant influence commences until the date that significant influence ceases.

When the Group's share of losses exceeds its interest in an associate, the carrying amount of that interest including any long-term investments is reduced to zero, and the recognition of further losses is discontinued except to the extent that the Group has an obligation or has made payments on behalf of the associate.

10.23. B96

10.25, B98-B99

128.3

128.10, 20, 35, 12.21(b)(i)

128.38, 39

Wonderful Malaysia Berhad and its subsidiaries: Illustrative Financial Statements 2014 Company No. IXOIXO – X (Incorporated in Malaysia)

Note Reference Explanatory note

1. An associate may have accounting policies for items that are not applicable to the investor, for example when the investor's financial statements do not include line items in respect of an associate's financial statement items. If disclosure of the accounting policies of an associate is considered necessary for an understanding of income from associates, or the carrying amount of investments in associates in the statement of financial position, then in our view this information should be included in the accounting policy note regarding investments in associates.

MFRSs do not specify whether the elimination of unrealised gains and losses resulting from transactions with equity accounted investees is presented as a reduction of the investment in the associate or as a reduction in the underlying asset, e.g. inventory. In our view, either approach is acceptable.

2. Significant accounting policies (continued)

(a) Basis of consolidation (continued)

(vi) Associates (continued)

When the Group ceases to have significant influence over an associate, any retained interest in the former associate at the date when significant influence is lost is measured at fair value and this amount is regarded as the initial carrying amount of a financial asset. The difference between the fair value of any retained interest plus proceeds from the interest disposed of and the carrying amount of the investment at the date when equity method is discontinued is recognised in the profit or loss.

When the Group's interest in an associate decreases but does not result in a loss of significant influence, any retained interest is not remeasured. Any gain or loss arising from the decrease in interest is recognised in profit or loss. Any gains or losses previously recognised in other comprehensive income are also reclassified proportionately to the profit or loss if that gain or loss would be required to be reclassified to profit or loss on the disposal of the related assets or liabilities.

Investments in associates are measured in the Company's statement of financial position at cost less any impairment losses, unless the investment is classified as held for sale or distribution. The cost of investment includes transaction costs.

(vii) Joint arrangements¹

Joint arrangements are arrangements of which the Group has joint control, established by contracts requiring unanimous consent for decisions about the activities that significantly affect the arrangements' returns.

Joint arrangements are classified and accounted for as follows:

- A joint arrangement is classified as "joint operation" when the Group or the Company has rights to the assets and obligations for the liabilities relating to an arrangement. The Group and the Company account for each of its share of the assets, liabilities and transactions, including its share of those held or incurred jointly with the other investors, in relation to the joint operation.
- A joint arrangement is classified as "joint venture" when the Group or the Company has rights only to the net assets of the arrangements. The Group accounts for its interest in the joint venture using the equity method. Investments in joint venture are measured in the Company's statement of financial position at cost less any impairment losses, unless the investment is classified as held for sale or distribution. The cost of investment includes transaction costs.

(viii) Non-controlling interests

Non-controlling interests at the end of the reporting period, being the equity in a subsidiary not attributable directly or indirectly to the equity holders of the Company, are presented in the consolidated statement of financial position and statement of changes in equity within equity, separately from equity attributable to the owners of the Company. Non-controlling interests in the results of the Group is presented in the consolidated statement of profit or loss and other comprehensive income as an allocation of the profit or loss and the comprehensive income for the year between non-controlling interests and owners of the Company.

Losses applicable to the non-controlling interests in a subsidiary are allocated to the non-controlling interests even if doing so causes the non-controlling interests to have a deficit balance.

(ix) Transactions eliminated on consolidation

Intra-group balances and transactions, and any unrealised income and expenses arising from intra-group transactions, are eliminated in preparing the consolidated financial statements.

Unrealised gains arising from transactions with equity-accounted associates and joint ventures are eliminated against the investment to the extent of the Group's interest in the investees. Unrealised losses are eliminated in the same way as unrealised gains, but only to the extent that there is no evidence of impairment.

128.25

128.22

127.10, 17

11.4, 7

11.15, 20

11.16, 24

127.10, 17

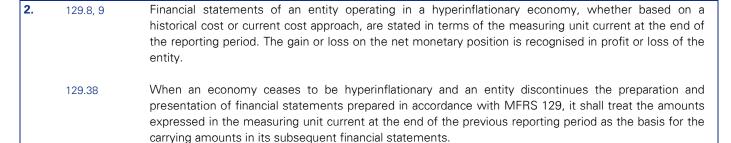
10.22

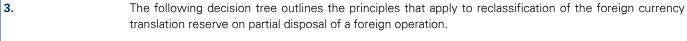
10.B94

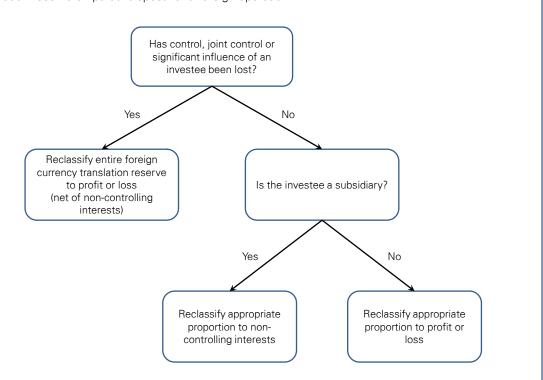
128.28

10.B86(c)

1	1.C2	This statement is applicable for entity who applied MFRS 121 prospectively upon transition to the
		MFRS framework and not those who applied MFRS 121 retrospectively or retrospectively from a
		designated business combination date.







Reference

47

Notes to the financial statements

2. Significant accounting policies (continued)

(b) Foreign currency

(i) Foreign currency transactions

Transactions in foreign currencies are translated to the respective functional currencies of Group entities at exchange rates at the dates of the transactions.

Monetary assets and liabilities denominated in foreign currencies at the end of the reporting period are retranslated to the functional currency at the exchange rate at that date.

Non-monetary assets and liabilities denominated in foreign currencies are not retranslated at the end of the reporting date, except for those that are measured at fair value are retranslated to the functional currency at the exchange rate at the date that the fair value was determined.

Foreign currency differences arising on retranslation are recognised in profit or loss, except for differences arising on the retranslation of available-for-sale equity instruments or a financial instrument designated as a hedge of currency risk, which are recognised in other comprehensive income.

In the consolidated financial statements, when settlement of a monetary item receivable from or payable to a foreign operation is neither planned nor likely to occur in the foreseeable future, foreign exchange gains and losses arising from such a monetary item are considered to form part of a net investment in a foreign operation and are recognised in other comprehensive income, and are presented in the FCTR in equity.

(ii) Operations denominated in functional currencies other than Ringgit Malaysia

The assets and liabilities of operations denominated in functional currencies other than RM, including goodwill and fair value adjustments arising on acquisition, are translated to RM at exchange rates at the end of the reporting period, except for goodwill and fair value adjustments arising from business combinations before 1 January 2012 (the date when the Group first adopted MFRS) which are treated as assets and liabilities of the Company. The income and expenses of foreign operations, excluding foreign operations in hyperinflationary economies, are translated to RM at exchange rates at the dates of the transactions.

The income and expenses of foreign operations in hyperinflationary economies are translated to RM at the exchange rate at the end of the reporting period. Prior to translating the financial statements of foreign operations in hyperinflationary economies, their financial statements for the current period are restated to account for changes in the general purchasing power of the local currency. The restatement is based on relevant price indices at the end of the reporting period.²

Foreign currency differences are recognised in other comprehensive income and accumulated in the foreign currency translation reserve ("FCTR") in equity. However, if the operation is a non-wholly owned subsidiary, then the relevant proportionate share of the translation difference is allocated to the non-controlling interests. When a foreign operation is disposed of such that control, significant influence or joint control is lost, the cumulative amount in the FCTR related to that foreign operation is reclassified to profit or loss as part of the gain or loss on disposal.

When the Group disposes of only part of its interest in a subsidiary that includes a foreign operation, the relevant proportion of the cumulative amount is reattributed to non-controlling interests. When the Group disposes of only part of its investment in an associate *or joint venture* that includes a foreign operation while retaining significant influence or joint control, the relevant proportion of the cumulative amount is reclassified to profit or loss.³

121.21

121.23(a)

121.23(b), (c)

121.28, 139.95(a), AG83

121.15, 32

121.39, 47, 59

1.C2

121.42

121.48

121 48C

48	Wonderful Malaysia Berhad and its subsidiaries: Illustrative Financial Statements 2014 Company No. IX0IX0 – X (Incorporated in Malaysia)					
	This page has been left blank intentionally.					

Reference

7.21, B5

139.14

139.43

139.11

49

Notes to the financial statements

2. Significant accounting policies (continued)

(c) Financial instruments

(i) Initial recognition and measurement

A financial asset or a financial liability is recognised in the statement of financial position when, and only when, the Group or the Company becomes a party to the contractual provisions of the instrument.

A financial instrument is recognised initially, at its fair value plus, in the case of a financial instrument not at fair value through profit or loss, transaction costs that are directly attributable to the acquisition or issue of the financial instrument.

An embedded derivative is recognised separately from the host contract and accounted for as a derivative if, and only if, it is not closely related to the economic characteristics and risks of the host contract and the host contract is not categorised as fair value through profit or loss. The host contract, in the event an embedded derivative is recognised separately, is accounted for in accordance with policy applicable to the nature of the host contract.

(ii) Financial instrument categories and subsequent measurement

The Group and the Company categorise financial instruments as follows:

Financial assets

(a) Financial assets at fair value through profit or loss

Fair value through profit or loss category comprises financial assets that are held for trading, including derivatives (except for a derivative that is a financial guarantee contract or a designated and effective hedging instrument) or financial assets that are specifically designated into this category upon initial recognition.

Derivatives that are linked to and must be settled by delivery of unquoted equity instruments whose fair values cannot be reliably measured are measured at cost.

Other financial assets categorised as fair value through profit or loss are subsequently measured at their fair values with the gain or loss recognised in profit or loss.

(b) Held-to-maturity investments

Held-to-maturity investments category comprises debt instruments that are quoted in an active market and the Group or the Company has the positive intention and ability to hold them to maturity.

Financial assets categorised as held-to-maturity investments are subsequently measured at amortised cost using the effective interest method.

(c) Loans and receivables

Loans and receivables category comprises debt instruments that are not quoted in an active market.

Financial assets categorised as loans and receivables are subsequently measured at amortised cost using the effective interest method.

139.9

139.46(c)

139.46, 55(a)

139.9

139.46(b)

139.9

139.46(a)

50	Wonderful Malaysia Berhad and its subsidiaries: Illustrative Financial Statements 2014 Company No. IX0IX0 – X (Incorporated in Malaysia)
	This page has been left blank intentionally.

2. Significant accounting policies (continued)

(c) Financial instruments (continued)

(ii) Financial instrument categories and subsequent measurement (continued)

(d) Available-for-sale financial assets

Available-for-sale category comprises investment in equity and debt securities instruments that are not held for trading.

Investments in equity instruments that do not have a quoted market price in an active market and whose fair value cannot be reliably measured are measured at cost. Other financial assets categorised as available-for-sale are subsequently measured at their fair values with the gain or loss recognised in other comprehensive income, except for impairment losses, foreign exchange gains and losses arising from monetary items and gains and losses of hedged items attributable to hedge risks of fair value hedges which are recognised in profit or loss. On derecognition, the cumulative gain or loss recognised in other comprehensive income is reclassified from equity into profit or loss. Interest calculated for a debt instrument using the effective interest method is recognised in profit or loss.

All financial assets, except for those measured at fair value through profit or loss, are subject to review for impairment (see note 2(I)(i)).

Financial liabilities

All financial liabilities are subsequently measured at amortised cost other than those categorised as fair value through profit or loss.

Fair value through profit or loss category comprises financial liabilities that are derivatives (except for a derivative that is a financial guarantee contract or a designated and effective hedging instrument) or financial liabilities that are specifically designated into this category upon initial recognition.

Derivatives that are linked to and must be settled by delivery of equity instruments that do not have a quoted price in an active market for identical instruments whose fair values otherwise cannot be reliably measured are measured at cost.

Other financial liabilities categorised as fair value through profit or loss are subsequently measured at their fair values with the gain or loss recognised in profit or loss.

(iii) Financial guarantee contracts

A financial guarantee contract is a contract that requires the issuer to make specified payments to reimburse the holder for a loss it incurs because a specified debtor fails to make payment when due in accordance with the original or modified terms of a debt instrument.

Fair value arising from financial guarantee contracts are classified as deferred income and is amortised to profit or loss using a straight-line method over the contractual period or, when there is no specified contractual period, recognised in profit or loss upon discharge of the guarantee. When settlement of a financial guarantee contract becomes probable, an estimate of the obligation is made. If the carrying value of the financial guarantee contract is lower than the obligation, the carrying value is adjusted to the obligation amount and accounted for as a provision.

(iv) Regular way purchase or sale of financial assets

A regular way purchase or sale is a purchase or sale of a financial asset under a contract whose terms require delivery of the asset within the time frame established generally by regulation or convention in the marketplace concerned.

A regular way purchase or sale of financial assets is recognised and derecognised, as applicable, using trade date accounting. Trade date accounting refers to:

- (a) the recognition of an asset to be received and the liability to pay for it on the trade date, and
- b) derecognition of an asset that is sold, recognition of any gain or loss on disposal and the recognition of a receivable from the buyer for payment on the trade date.

139 46(c)

139.46, 55(b)

139 9

139.89(b)

139.58

139.47(a)

139.9

139.47(a)

139.47

139.9

139.43, 47(c)

139.9

139.38, AG55

52	Wonderful Malaysia Berhad and its subsidiaries: Illustrative Financial Statements 2014 Company No. IX0IX0 – X (Incorporated in Malaysia)				
	This page has been left blank intentionally.				

Reference

Notes to the financial statements

- 2. Significant accounting policies (continued)
- (c) Financial instruments (continued)
 - (v) Hedge accounting

Fair value hedge

139.86(a)

A fair value hedge is a hedge of the exposure to changes in fair value of a recognised asset or liability or an unrecognised firm commitment, or an identified portion of such an asset, liability or firm commitment, that is attributable to a particular risk and could affect the profit or loss.

139.89

In a fair value hedge, the gain or loss from remeasuring the hedging instrument at fair value or the foreign currency component of its carrying amount translated at the exchange rate prevailing at the end of the reporting period is recognised in profit or loss. The gain or loss on the hedged item, except for hedge item categorised as available-for-sale, attributable to the hedged risk is adjusted to the carrying amount of the hedged item and recognised in profit or loss. For a hedge item categorised as available-for-sale, the fair value gain or loss attributable to the hedge risk is recognised in profit or loss.

139.91

Fair value hedge accounting is discontinued prospectively when the hedging instrument expires or is sold, terminated or exercised, the hedge is no longer highly effective or the hedge designation is revoked.

139.86(b)

Cash flow hedge

139.95

A cash flow hedge is a hedge of the exposure to variability in cash flows that is attributable to a particular risk associated with a recognised asset or liability or a highly probable forecast transaction and could affect the profit or loss. In a cash flow hedge, the portion of the gain or loss on the hedging instrument that is determined to be an effective hedge is recognised in other comprehensive income and the ineffective portion is recognised in profit or loss.

Subsequently, the cumulative gain or loss recognised in other comprehensive income is reclassified from equity into profit or loss in the same period or periods during which the hedged forecast cash flows affect profit or loss. If the hedge item is a non-financial asset or liability, the associated gain or loss recognised in other comprehensive income is removed from equity and included in the initial amount of the asset or liability. However, loss recognised in other comprehensive income that will not be recovered in one or more future periods is reclassified from equity into profit or loss.

139.97 139.98(b)

Cash flow hedge accounting is discontinued prospectively when the hedging instrument expires or is sold, terminated or exercised, the hedge is no longer highly effective, the forecast transaction is no longer expected to occur or the hedge designation is revoked. If the hedge is for a forecast transaction, the cumulative gain or loss on the hedging instrument remains in equity until the forecast transaction occurs. When the forecast transaction is no longer expected to occur, any related cumulative gain or loss recognised in other comprehensive income on the hedging instrument is reclassified from equity into profit or loss.

139.101

Hedge of a net investment

139.102

A hedge of a net investment is a hedge in the interest of the net assets of a foreign operation. In a net investment hedge, the portion of the gain or loss on the hedging instrument that is determined to be an effective hedge is recognised in other comprehensive income and the ineffective portion is recognised in profit or loss. The cumulative gain or loss recognised in other comprehensive income is reclassified from equity into profit or loss on disposal of the foreign operation.

(vi) Derecognition

139.17, 20(a), 26

A financial asset or part of it is derecognised when, and only when the contractual rights to the cash flows from the financial asset expire or control of the asset is not retained or substantially all of the risks and rewards of ownership of the financial asset are transferred to another party. On derecognition of a financial asset, the difference between the carrying amount and the sum of the consideration received (including any new asset obtained less any new liability assumed) and any cumulative gain or loss that had been recognised in equity is recognised in the profit or loss.

139.39, 41

A financial liability or a part of it is derecognised when, and only when, the obligation specified in the contract is discharged, cancelled or expires. On derecognition of a financial liability, the difference between the carrying amount of the financial liability extinguished or transferred to another party and the consideration paid, including any non-cash assets transferred or liabilities assumed, is recognised in profit or loss.

Explanatory note

Company No. 170170 – 7 (incol

Reference

Note

1. 116.51, 61	The depreciation method, residual value and useful lives of items of property, plant and equipment are reviewed at least at the end of each reporting period and revised if circumstances or expectations have changed significantly. Any change is accounted for as a change in accounting estimate by changing the depreciation charge for the current and future periods.

2. Significant accounting policies (continued)

(d) Property, plant and equipment

(i) Recognition and measurement

116.30, 73(a)

Items of property, plant and equipment are measured at cost less any accumulated depreciation and any accumulated impairment losses.

116.15-20

Cost includes expenditures that are directly attributable to the acquisition of the asset and any other costs directly attributable to bringing the asset to working condition for its intended use, and the costs of dismantling and removing the items and restoring the site on which they are located. The cost of self-constructed assets also includes the cost of materials and direct labour. For qualifying assets, borrowing costs are capitalised in accordance with the accounting policy on borrowing costs. Cost also may include transfers from equity of any gain or loss on qualifying cash flow hedges of foreign currency purchases of property, plant and equipment.

Purchased software that is integral to the functionality of the related equipment is capitalised as part of that equipment.

116.45

When significant parts of an item of property, plant and equipment have different useful lives, they are accounted for as separate items (major components) of property, plant and equipment.

116.68, 71

The gain or loss on disposal of an item of property, plant and equipment is determined by comparing the proceeds from disposal with the carrying amount of property, plant and equipment and is recognised net within "other income" and "other expenses" respectively in profit or loss.

(ii) Subsequent costs

116.7, 12 116.13 The cost of replacing a component of an item of property, plant and equipment is recognised in the carrying amount of the item if it is probable that the future economic benefits embodied within the component will flow to the Group or the Company, and its cost can be measured reliably. The carrying amount of the replaced component is derecognised to profit or loss. The costs of the day-to-day servicing of property, plant and equipment are recognised in profit or loss as incurred.

116.6

(iii) Depreciation

Depreciation is based on the cost of an asset less its residual value. Significant components of individual assets are assessed, and if a component has a useful life that is different from the remainder of that asset, then that component is depreciated separately.

116.73(b), (c), 55 9Sch2(1)(i)(vii) Depreciation is recognised in profit or loss on a straight-line basis over the estimated useful lives of each component of an item of property, plant and equipment from the date that they are available for use. Leased assets are depreciated over the shorter of the lease term and their useful lives unless it is reasonably certain that the Group will obtain ownership by the end of the lease term. Freehold land is not depreciated. Property, plant and equipment under construction are not depreciated until the assets are ready for their intended use.

The estimated useful lives for the current and comparative periods are as follows:

leasehold land
 buildings
 plant and equipment
 fixtures and fittings
 major components
 spare parts, stand-by equipment and servicing equipment
 90 - 999 years
 5 - 12 years
 5 - 10 years
 3 - 5 years
 XX years

116.51, 61

Depreciation methods, useful lives and residual values are reviewed at end of the reporting period, and adjusted as appropriate.¹

Note	Reference	Explanatory note
1.	IC 127.10(b)	An entity discloses the accounting treatment applied to any fee received in an arrangement in the legal form of a lease to which lease accounting is not applied because the arrangement does not, in substance, involve a lease.
2.		MFRSs do not contain specific guidance on how to account for rent that was considered contingent at the inception of the lease but is confirmed subsequently.
3.	138.8	Development is the application of research findings or other knowledge to a plan or design for the production of new or substantially improved materials, devices, products, processes, systems or services prior to the commencement of commercial production or use.
	138.57	 Development costs are capitalised if all of the following features can be demonstrated: the technical feasibility of completing the asset so that it will be available for use or sale; the intention to complete the intangible asset and use or sell it; the ability to use or sell the intangible asset; how the asset will generate future economic benefits; the availability of adequate technical, financial and other resources to complete the development and to use or sell the intangible asset; and the ability to measure the expenditure attributable to the asset during its development reliably.

2. Significant accounting policies (continued)

(e) Leased assets¹

(i) Finance lease

117.8, 20

Leases in terms of which the Group or the Company assumes substantially all the risks and rewards of ownership are classified as finance leases. Upon initial recognition, the leased asset is measured at an amount equal to the lower of its fair value and the present value of the minimum lease payments. Subsequent to initial recognition, the asset is accounted for in accordance with the accounting policy applicable to that asset.

117.25

117.27

Minimum lease payments made under finance leases are apportioned between the finance expense and the reduction of the outstanding liability. The finance expense is allocated to each period during the lease term so as to produce a constant periodic rate of interest on the remaining balance of the liability. Contingent lease payments² are accounted for by revising the minimum lease payments over the remaining term of the lease when the lease adjustment is confirmed.

Leasehold land which in substance is a finance lease is classified as property, plant and equipment, or as investment property if held to earn rental income or for capital appreciation or for both.

(ii) Operating lease

117.8

Leases, where the Group or the Company does not assume substantially all the risks and rewards of ownership are classified as operating leases and, except for property interest held under operating lease, the leased assets are not recognised on the statement of financial position. Property interest held under an operating lease, which is held to earn rental income or for capital appreciation or both, is classified as investment property and measured using fair value model.

140.75(b)

Payments made under operating leases are recognised in profit or loss on a straight-line basis over the term of the lease. Lease incentives received are recognised in profit or loss as an integral part of the total lease expense, over the term of the lease. Contingent rentals are charged to profit or loss in the reporting period in which they are incurred.

117.33 IC 115.3

Leasehold land which in substance is an operating lease is classified as prepaid lease payments.

(f) Intangible assets

(i) Goodwill

128.32(a)

Goodwill arises on business combinations is measured at cost less any accumulated impairment losses. In respect of equity-accounted associates *and joint venture*, the carrying amount of goodwill is included in the carrying amount of the investment and an impairment loss on such an investment is not allocated to any asset, including goodwill, that forms part of the carrying amount of the equity-accounted associates *and joint venture*.

(ii) Research and development³

138.8, 54

Expenditure on research activities, undertaken with the prospect of gaining new scientific or technical knowledge and understanding, is recognised in profit or loss as incurred.

138.8, 57

Expenditure on development activities, whereby the application of research findings are applied to a plan or design for the production of new or substantially improved products and processes, is capitalised only if development costs can be measured reliably, the product or process is technically and commercially feasible, future economic benefits are probable and the Group intends to and has sufficient resources to complete development and to use or sell the asset.

1.	138.69	Recognition of advertising and promotional expenditure as an intangible asset is not permitted beyond the point at which the entity has the right to access the goods purchased, or in the case of services, the point at which the services are received.
		Mail order catalogues are considered to be a form of advertising and promotional activities.
2.	138.71	Expenditure on an intangible item that was recognised initially as an expense is not recognised subsequently as part of the cost of an intangible asset.
	138.63, 69	Internally generated brands, mastheads, publishing titles, customer lists and items similar in substance are not recognised as intangible assets. Start-up costs (unless capitalised as part of the cost of an item of property, plant and equipment) as well as expenditure on training activities, advertising and promotional activities, and relocation or reorganisation also are expensed as incurred.
3.	138.88, 118(a), 97	An entity assesses and discloses whether the useful life of an intangible asset is finite or indefinite. For intangible asset with definite useful life, amortisation begins when the asset is available for use (i.e. when it is in the location and condition necessary for it to be capable of operating in the manner intended by the management).
	138.98	A variety of amortisation methods can be used to allocate the depreciable amount of an asset on a systematic basis over its useful life. These methods include the straight-line method, the diminishing balance method and the unit of production method. The method used is selected on the basis of the expected pattern of consumption of the expected future economic benefits embodied in the asset and is applied consistently from period to period, unless there is a change in the expected pattern of consumption of those future economic benefits.
	138.104, 107, 108	Useful lives of intangible assets are reviewed at least at the end of each financial year and altered if estimates have changed significantly. Any change is accounted for by changing the amortisation charge prospectively. Intangible assets with an indefinite useful life is not amortised but is tested for impairment annually or more frequently if events or circumstances indicate that an asset might be impaired.
	138.92, 107, 108	Computer software and many other intangible assets are susceptible to technological obsolescence. It therefore is likely that their useful lives will be short. Trademarks and other intangible assets which were determined to have indefinite useful lives are not amortised. Such trademarks and other intangible assets with indefinite useful lives are tested for impairment annually or more frequently if events or circumstances indicate that an asset might be impaired.
4		
4.		An entity discloses the nature and amount of a change in an accounting estimate arising from changes in

the assessment of an intangible asset's useful life, the amortisation method or its residual value, that has a material effect in the current period or is expected to have a material effect in subsequent periods.

138.66

138.74

138.74

Reference Notes to the financial statements

Significant accounting policies (continued)

Intangible assets (continued)

Research and development (continued)

The expenditure capitalised includes the cost of materials, direct labour and overheads costs that are directly attributable to preparing the asset for its intended use. For qualifying assets, borrowing costs are capitalised in accordance with the accounting policy on borrowing costs. Other development expenditure is recognised in profit or loss as incurred.

> Capitalised development expenditure is measured at cost less any accumulated amortisation and any accumulated impairment losses.

(iii) Other intangible assets¹

Intangible assets, other than goodwill, that are acquired by the Group, which have finite useful lives, are measured at cost less any accumulated amortisation and any accumulated impairment losses.

(iv) Subsequent expenditure²

Subsequent expenditure is capitalised only when it increases the future economic benefits embodied 138.20, 48, in the specific asset to which it relates. All other expenditure, including expenditure on internally generated goodwill and brands, is recognised in profit or loss as incurred.

(v) Amortisation^{3, 4}

Goodwill and intangible assets with indefinite useful lives are not amortised but are tested for impairment annually and whenever there is an indication that they may be impaired.

Other intangible assets are amortised from the date that they are available for use. Amortisation is based on the cost of an asset less its residual value. Amortisation is recognised in profit or loss on a straight-line basis over the estimated useful lives of intangible assets.

The estimated useful lives for the current and comparative periods are as follows:

• capitalised development costs 5-7 years • patents and trademarks 10 - 20 years

Amortisation methods, useful lives and residual values are reviewed at the end of each reporting 138.104 period and adjusted, if appropriate.

63

138.107. 108

138.118(b)

138.118(a)

Note	Reference	Explanatory note
1.	140.75(c)	If the classification of property is difficult, then an entity discloses the criteria developed to distinguish investment property from owner-occupied property and from property held for sale in the ordinary course of business.
	140.6, 117.2	Investment property may be held by a lessee under a finance lease or provided by a lessor under an operating lease. A property held by a lessee under an operating lease also may be classified and accounted for as an investment property if it otherwise would meet the definition of an investment property and the lessee uses the fair value model for all its investment property.
_		
2.	140.30	Investment property is accounted for either in accordance with the fair value model or the cost model. The model selected is applied to all investment properties (subject to exceptional cases when the entity adopts the fair value model, but is unable to determine reliably the fair value of certain property – see paragraphs 53 – 54 of MFRS 140, <i>Investment Property</i>).
	140.56, 79(a), (b), (e)	If an entity accounts for investment property using the cost model, then it discloses the depreciation method and the useful lives or the depreciation rates used, as well as the fair value of such investment property.
3.	140.62	An entity that transfers its property from property, plant and equipment to investment property, revalues the property at the date of the transfer and any difference arising is treated the same way as a revaluation under MFRS 116.
	140.57	Transfer to, or from, investment property is made when, and only when, there is a change in use, evidenced by:
		 commencement of owner-occupation, for a transfer from investment property to owner-occupied property;
		 commencement of development with a view to sale, for a transfer from investment property to inventories;
		 end of owner-occupation, for a transfer from owner-occupied property to investment property; or
		 commencement of an operating lease to another party, for a transfer from inventories to investment property.

2. Significant accounting policies (continued)

(g) Investment property¹

(i) Investment property carried at fair value

140.75(a)

Investment properties are properties which are owned or held under a leasehold interest to earn rental income or for capital appreciation or for both, but not for sale in the ordinary course of business, use in the production or supply of goods or services or for administrative purposes.

140.35

Investment properties are measured initially at cost and subsequently at fair value² with any changes therein recognised in profit or loss for the period in which they arise. Where the fair value of the investment property under construction is not reliably determinable, the investment property under construction is measured at cost until either its fair value becomes reliably determinable or construction is complete, whichever is earlier.

Cost includes expenditure that is directly attributable to the acquisition of the investment property. The cost of self-constructed investment property includes the cost of materials and direct labour, any other costs directly attributable to bringing the investment property to a working condition for their intended use and capitalised borrowing costs.

140.66 140.69 An investment property is derecognised on its disposal, or when it is permanently withdrawn from use and no future economic benefits are expected from its disposal. The difference between the net disposal proceeds and the carrying amount is recognised in profit or loss in the period in which the item is derecognised.

(ii) Reclassification to/from investment property³

140.61, 62

When an item of property, plant and equipment is transferred to investment property following a change in its use, any difference arising at the date of transfer between the carrying amount of the item immediately prior to transfer and its fair value is recognised directly in equity as a revaluation of property, plant and equipment. However, if a fair value gain reverses a previous impairment loss, the gain is recognised in profit or loss. Upon disposal of an investment property, any surplus previously recorded in equity is transferred to retained earnings; the transfer is not made through profit or loss.

140.60

When the use of a property changes such that it is reclassified as property, plant and equipment or inventories, its fair value at the date of reclassification becomes its cost for subsequent accounting.

1.	102.23	If an entity has inventory items that are ordinarily not interchangeable, and goods or services produced and segregated for specific projects, then their cost would be determined based on specific identification.
	102.25, 26	The same cost formula is used for all inventory items with a similar nature and use. A difference in geographical location is not, in itself, sufficient to justify the use of different cost formulas.
2.	128.20	An entity shall apply MFRS 5 to an investment, or a portion of an investment, in an associate or a joint venture that meets the criteria to be classified as held for sale. Any retained portion of an investment in an associate or a joint venture that has not been classified as held for sale shall be accounted for using the equity method until disposal of the portion that is classified as held for sale takes place. After the disposal takes place, an entity shall account for any retained interest in the associate or joint venture in accordance with MFRS 139 unless the retained interest continues to be an associate or a joint venture, in which case the entity uses the equity method.
	128.21	When an investment, or a portion of an investment, in an associate or a joint venture previously classified as held for sale no longer meets the criteria to be so classified, it shall be accounted for using the equity method retrospectively as from the date of its classification as held for sale. Financial statements for the periods since classification as held for sale shall be amended accordingly.

2. Significant accounting policies (continued)

102.36(a) 102.9 (h) Inventories¹

Inventories are measured at the lower of cost and net realisable value.

102.10, 25

The cost of inventories is calculated using the weighted average method, and includes expenditure incurred in acquiring the inventories, production or conversion costs and other costs incurred in bringing them to their existing location and condition. In the case of work-in-progress and finished goods, cost includes an appropriate share of production overheads based on normal operating capacity.

102.6

Net realisable value is the estimated selling price in the ordinary course of business, less the estimated costs of completion and the estimated costs necessary to make the sale.

(i) Non-current asset held for sale or distribution to owners

Non-current assets, or disposal group comprising assets and liabilities, that are expected to be recovered primarily through sale or distribution to owners rather than through continuing use, are classified as held for sale or distribution.

Immediately before classification as held for sale or distribution, the assets, or components of a disposal group, are remeasured in accordance with the Group's accounting policies. Thereafter generally the assets, or disposal group, are measured at the lower of their carrying amount and fair value less costs of disposal.

Any impairment loss on a disposal group is first allocated to goodwill, and then to remaining assets and liabilities on *pro rata* basis, except that no loss is allocated to inventories, financial assets, deferred tax assets, employee benefit assets and investment property, which continue to be measured in accordance with the Group's accounting policies. Impairment losses on initial classification as held for sale or distribution and subsequent gains or losses on remeasurement are recognised in profit or loss. Gains are not recognised in excess of any cumulative impairment loss.

5.25 128.20 Intangible assets and property, plant and equipment once classified as held for sale or distribution are not amortised or depreciated. In addition, equity accounting of equity-accounted associates *and joint venture* ceases once classified as held for sale or distribution.²

(j) Construction work-in-progress

Construction work-in-progress represents the gross unbilled amount expected to be collected from customers for contract work performed to date. It is measured at cost plus profit recognised to date less progress billings and recognised losses. Cost includes all expenditure related directly to specific projects and an allocation of fixed and variable overheads incurred in the Group's contract activities based on normal operating capacity.

111.43

Construction work-in-progress is presented as part of trade and other receivables as amount due from contract customers in the statement of financial position for all contracts in which costs incurred plus recognised profits exceed progress billings. If progress billings exceed costs incurred plus recognised profits, then the difference is presented as amount due to contract customers which is part of the deferred income in the statement of financial position.

In our view, an entity should establish criteria that it applies consistently to determine whether a decline in a quoted market price is "significant" or "prolonged". MFRSs do not contain any specific quantitative thresholds for significant or prolonged. In our view, for equity securities that are quoted in an active market, the general concepts of significance and materiality should apply. We believe a decline in excess of 20% generally should be regarded as significant and a decline in a quoted market price that persists for nine months generally should be considered to be prolonged; however, it may be appropriate to consider a shorter period.

In our view, apart from significant or prolonged thresholds, an entity can establish additional events triggering impairment. These can include, among other things, a combination of significant and prolonged thresholds based on the particular circumstances and nature of that entity's portfolio. For example, a decline in the fair value in excess of 15% persisting for six months could be determined by an entity to be an impairment trigger.

2. Significant accounting policies (continued)

(k) Cash and cash equivalents

107.6, 46

Cash and cash equivalents consist of cash on hand, balances and deposits with banks and highly liquid investments which have an insignificant risk of changes in fair value with original maturities of three months or less, and are used by the Group and the Company in the management of their short term commitments. For the purpose of the statement of cash flows, cash and cash equivalents are presented net of bank overdrafts and pledged deposits.

(I) Impairment

(i) Financial assets

139.58

139.61

All financial assets (except for financial assets categorised as fair value through profit or loss, investments in subsidiaries and investments in associates *and joint venture*) are assessed at each reporting date whether there is any objective evidence of impairment as a result of one or more events having an impact on the estimated future cash flows of the asset. Losses expected as a result of future events, no matter how likely, are not recognised. For an investment in an equity instrument, a significant or prolonged decline in the fair value below its cost is an objective evidence of impairment. If any such objective evidence exists, then the impairment loss of the financial asset is estimated.

139.63

An impairment loss in respect of loans and receivables and held-to-maturity investments is recognised in profit or loss and is measured as the difference between the asset's carrying amount and the present value of estimated future cash flows discounted at the asset's original effective interest rate. The carrying amount of the asset is reduced through the use of an allowance account.

139.67

An impairment loss in respect of available-for-sale financial assets is recognised in profit or loss and is measured as the difference between the asset's acquisition cost (net of any principal repayment and amortisation) and the asset's current fair value, less any impairment loss previously recognised. Where a decline in the fair value of an available-for-sale financial asset has been recognised in other comprehensive income, the cumulative loss in other comprehensive income is reclassified from equity to profit or loss.

139.66

An impairment loss in respect of unquoted equity instrument that is carried at cost is recognised in profit or loss and is measured as the difference between the financial asset's carrying amount and the present value of estimated future cash flows discounted at the current market rate of return for a similar financial asset.

139.69

Impairment losses recognised in profit or loss for an investment in an equity instrument classified as available for sale is not reversed through profit or loss.

139.65

If, in a subsequent period, the fair value of a debt instrument increases and the increase can be objectively related to an event occurring after the impairment loss was recognised in profit or loss, the impairment loss is reversed, to the extent that the asset's carrying amount does not exceed what the carrying amount would have been had the impairment not been recognised at the date the impairment is reversed. The amount of the reversal is recognised in profit or loss.

Note	Reference	Explanatory note
1.	136.80(b)	Each unit or group of units to which goodwill is allocated may not be larger than an operating segment determined in accordance with MFRS 8.
2.		MFRSs do not specify the line item in the statement of profit or loss and other comprehensive income in which an impairment loss is presented. If an entity classifies expenses based on their function, then any impairment loss is allocated to the appropriate function. In our view, if an impairment loss cannot be allocated to a function, then it should be included in other expenses, with additional information provided in the notes.

- 2. Significant accounting policies (continued)
- (I) Impairment (continued)
 - (ii) Other assets¹

136.2, 9

The carrying amounts of other assets (except for inventories, amount due from contract customers, deferred tax asset, assets arising from employee benefits, investment property measured at fair value and non-current assets (or disposal groups) classified as held for sale) are reviewed at the end of each reporting period to determine whether there is any indication of impairment. If any such indication exists, then the asset's recoverable amount is estimated. For goodwill and intangible assets that have indefinite useful lives or that are not yet available for use, the recoverable amount is estimated each period at the same time.

136.10, 80

For the purpose of impairment testing, assets are grouped together into the smallest group of assets that generates cash inflows from continuing use that are largely independent of the cash inflows of other assets or cash-generating units. Subject to an operating segment ceiling test, for the purpose of goodwill impairment testing, cash-generating units to which goodwill has been allocated are aggregated so that the level at which impairment testing is performed reflects the lowest level at which goodwill is monitored for internal reporting purposes. The goodwill acquired in a business combination, for the purpose of impairment testing, is allocated to a cash-generating unit or a group of cash-generating units that are expected to benefit from the synergies of the combination.

136.6, 30, 66

The recoverable amount of an asset or cash-generating unit is the greater of its value in use and its fair value less costs of disposal. In assessing value in use, the estimated future cash flows are discounted to their present value using a pre-tax discount rate that reflects current market assessments of the time value of money and the risks specific to the asset or cash-generating unit.

136.59, 60, 104 An impairment loss is recognised if the carrying amount of an asset or its related cash-generating unit exceeds its estimated recoverable amount.

Impairment losses are recognised in profit or loss.² Impairment losses recognised in respect of cash-generating units are allocated first to reduce the carrying amount of any goodwill allocated to the cash-generating unit (group of cash-generating units) and then to reduce the carrying amounts of the other assets in the cash-generating unit (groups of cash-generating units) on a *pro rata* basis.

136.110, 114, 117, 119 An impairment loss in respect of goodwill is not reversed. In respect of other assets, impairment losses recognised in prior periods are assessed at the end of each reporting period for any indications that the loss has decreased or no longer exists. An impairment loss is reversed if there has been a change in the estimates used to determine the recoverable amount since the last impairment loss was recognised. An impairment loss is reversed only to the extent that the asset's carrying amount does not exceed the carrying amount that would have been determined, net of depreciation or amortisation, if no impairment loss had been recognised. Reversals of impairment losses are credited to profit or loss in the financial year in which the reversals are recognised.

68

1.	132.18(a), 20, AG25- 26	When a preference share provides for mandatory redemption by the issuer for a fixed or determinable amount at a fixed or determinable future date, or gives the holder the right to require the issuer to redeem the share at or after a particular date for a fixed or determinable amount, the instrument contains a financial liability that is classified as such. A preference share that does not establish such a contractual obligation explicitly but that does so indirectly through its terms and conditions is also classified as a financial liability.
2.	132.33	If an entity reacquires its own equity instruments, those instruments ("treasury shares") are deducted from equity. No gain or loss is recognised in profit or loss on the purchase, sale, issue or cancellation of an entity's own equity instruments. Such treasury shares may be acquired and held by the entity or by other members of the consolidated group. Consideration paid or received is recognised directly in equity.
	S67A 3(C)	While the shares are held as treasury shares, the rights attached to them as to voting, dividends and participation in other distribution and otherwise are suspended and the treasury shares shall not be taken into account in calculating the number or percentage of shares or of a class of shares in the Company for any purposes.
	S67A 3(D)	Where the directors decide to distribute the treasury shares as share dividends, the costs of the shares on the original purchase shall be applied in the reduction of either the share premium account or the funds otherwise available for distribution as dividends or both.

Notes to the financial statements

2. Significant accounting policies (continued)

(m) Equity instruments

Instruments classified as equity are measured at cost on initial recognition and are not remeasured subsequently.

(i) Issue expenses

Costs directly attributable to the issue of instruments classified as equity are recognised as a deduction from equity.

(ii) Ordinary shares

Ordinary shares are classified as equity.

(iii) Preference share capital1

132.18(a), Preference sh 35, AG25-26 at the Compa

Preference share capital is classified as equity if it is non-redeemable, or is redeemable but only at the Company's option, and any dividends are discretionary. Dividends thereon are recognised as distributions within equity.

132.18(a), 35, AG25-26

132.33

Preference share capital is classified as financial liability if it is redeemable on a specific date or at the option of the equity holders, or if dividend payments are not discretionary. Dividends thereon are recognised as interest expense in profit or loss as accrued.

(iv) Repurchase, disposal and reissue of share capital (treasury shares)²

When share capital recognised as equity is repurchased, the amount of the consideration paid, including directly attributable costs, net of any tax effects, is recognised as a deduction from equity. Repurchased shares that are not subsequently cancelled are classified as treasury shares in the statement of changes in equity.

When treasury shares are sold or reissued subsequently, the difference between the sales consideration net of directly attributable costs and the carrying amount of the treasury shares is recognised in equity.

(v) Distributions of assets to owners of the Company

IC 17.11, 12, 13, 14

The Group measures a liability to distribute assets as a dividend to the owners of the Company at the fair value of the assets to be distributed. The carrying amount of the dividend is remeasured at each reporting period and at the settlement date, with any changes recognised directly in equity as adjustments to the amount of the distribution. On settlement of the transaction, the Group recognises the difference, if any, between the carrying amount of the assets distributed and the carrying amount of the liability in profit or loss.

70

1.	132.15	The issuer of a financial instrument classifies the instrument, or its component parts, on initial recognition as a financial liability, a financial asset or an equity instrument in accordance with the substance of the contractual arrangements and the definitions in MFRS 132, Financial Instruments: Presentation.					
	132.16(b)	 A financial instrument that is settled in the issuer's own equity instruments is a financial liability unless: (a) it is a non-derivative that does not require the issuer to deliver a variable number of its own equity instruments; or (b) it is a derivative that will be settled only by the issuer exchanging a fixed amount of cash or another financial asset for a fixed number of its own equity instruments. 					
	132.25	A financial instrument may require the entity to deliver cash or another financial asset, or otherwise to settle it in such a way that it would be a financial liability, in the event of the occurrence or non-occurrence of uncertain future events that are beyond the control of both the issuer and the holder of the instrument. The issuer of such instrument does not have the unconditional right to avoid delivering cash or another financial asset (or otherwise to settle it in such a way that it would be a financial liability). Therefore, it is a financial liability of the issuer unless: (a) the part of the contingent settlement provision that could require settlement in cash or another financial asset (or otherwise in such a way that it would be a financial liability) is not genuine; (b) the issuer can be required to settle the obligation in cash or another financial asset (or otherwise to settle it in such a way that it would be a financial liability) only in the event of liquidation of the issuer; or (c) the instrument has all the features and meets the conditions in paragraphs 16A and 16B of MFRS 132, Financial Instruments: Presentation.					
	132.30	Classification of the liability and equity components is not revised as a result of a change in the likelihood that a conversion option will be exercised, even when exercise of the option may appear to have become economically advantageous to some holders.					
2.	119.52, 83	If contributions are not payable within 12 months after the end of the annual period in which employees render the related services, they are discounted and the present value of the obligation is recognised as a liability in the statement of financial position.					
3.	119.28, 30	 Post-employment benefit plans are classified as either defined contribution plans or defined benefit plans: Under defined contribution plans, the entity's legal or constructive obligation is limited to the amount that it agrees to contribute to the fund. Consequently, actuarial risk (that benefits will be less than expected) and investment risk (that assets invested will be insufficient to meet expected benefits) are borne by the employee. Under defined benefit plans, the entity has an obligation to provide the agreed benefits to current and former employees. The actuarial and investment risks are borne by the entity. 					

4.	119.123,	119.123, The net interest on the net defined benefit liability (assets) comprises:						
	124	 interest cost on the defined benefit obligation; and 						
		• interest income on plan assets.						
		Where applicable, net interest also includes the interest on the effect of the asset ceiling.						

5.	119.83	The obligation for estimated future payments is measured on a discounted basis. The obligation is
		discounted using a high quality corporate bond rate or a government bond rate when there is an
		insufficiently deep corporate bond market. The currency and maturity of the bond should match
		the currency and maturity of the pension obligation.

71

Notes to the financial statements

2. Significant accounting policies (continued)

(n) Compound financial instruments¹

132. 28

A compound financial instrument is a non-derivative financial instrument that contains both a liability and an equity component.

132.28-32

Compound financial instruments issued by the Group comprise convertible notes that can be converted to share capital at the option of the holder, when the number of shares to be issued does not vary with changes in their fair value.

132.32, 38, AG31 The proceeds are first allocated to the liability component, determined based on the fair value of a similar liability that does not have a conversion feature or similar associated equity component. The residual amount is allocated as the equity component. Any directly attributable transaction costs are allocated to the liability and equity components in proportion to their initial carrying amounts.

139.47

Subsequent to initial recognition, the liability component of a compound financial instrument is measured at amortised cost using the effective interest method. The equity component of a compound financial instrument is not remeasured subsequent to initial recognition.

132.35, AG32

Interest and losses and gains relating to the financial liability are recognised in profit or loss. On conversion, the financial liability is reclassified to equity; no gain or loss is recognised on conversion.

(o) Employee benefits

(i) Short-term employee benefits²

119.9, 11(b)

Short-term employee benefit obligations in respect of salaries, annual bonuses, paid annual leave and sick leave are measured on an undiscounted basis and are expensed as the related service is provided.

119.19

A liability is recognised for the amount expected to be paid under short-term cash bonus or profitsharing plans if the Group has a present legal or constructive obligation to pay this amount as a result of past service provided by the employee and the obligation can be estimated reliably.

119.44

(ii) State plans

The Group's contributions to statutory pension funds are charged to profit or loss in the financial year to which they relate. Prepaid contributions are recognised as an asset to the extent that a cash refund or a reduction in future payments is available.

(iii) Defined benefit plans^{3, 4, 5}

119.57, 83

The Group's net obligation in respect of defined benefit plans is calculated separately for each plan by estimating the amount of future benefit that employees have earned in the current and prior periods, discounting that amount and deducting the fair value of any plan assets.

119.63-64, IC14.23-24 The calculation of defined benefit obligations is performed annually by a qualified actuary using the projected unit credit method. When the calculation results in a potential asset for the Group, the recognised asset is limited to the present value of economic benefits available in the form of any future refunds from the plan or reductions in future contributions to the plan. To calculate the present value of economic benefits, consideration is given to any applicable minimum funding requirements.

119.122, 127-130 Remeasurements of the net defined benefit liability, which comprise actuarial gains and losses, the return on plan assets (excluding interest) and the effect of the asset ceiling (if any, excluding interest), are recognised immediately in other comprehensive income. The Group determines the net interest expense or income on the net defined liability or asset for the period by applying the discount rate used to measure the defined benefit obligation at the beginning of the annual period to the then net defined benefit liability or asset, taking into account any changes in the net defined benefit liability or asset during the period as a result of contributions and benefit payments.

1.	2.47(b)	An entity discloses how it determined the fair value of equity instruments granted, other than share options granted in transactions in which fair value of goods and services received was determined based on fair value of the equity instruments granted. Such disclosure includes: • if fair value was not measured on the basis of an observable market price, how it was determined; • whether and how expected dividends were incorporated into the measurement of fair value; and	
		 whether and how any other features of the equity instruments granted were incorporated into the measurement of fair value. 	
	2.47(c)	An entity discloses how it determined the incremental fair value of any share-based payment arrangements that were modified during the period.	

Notes to the financial statements

- 2. Significant accounting policies (continued)
- (o) Employee benefits (continued)
 - (iii) Defined benefit plans (continued)

Net interest expense and other expenses relating to defined benefit plans are recognised in profit or loss.

119.103, 109– 110 When the benefits of a plan are changed or when a plan is curtailed, the resulting change in benefit that relates to past service or the gain or loss on curtailment is recognised immediately in profit or loss. The Group recognises gains and losses on the settlement of a defined benefit plan when the settlement occurs.

(iv) Share-based payment transactions

2.14,15,19-21

The grant date fair value of share-based payment granted to employees is recognised as an employee expense, with a corresponding increase in equity, over the period that the employees unconditionally become entitled to the awards. The amount recognised as an expense is adjusted to reflect the number of awards for which the related service and non-market vesting conditions are expected to be met, such that the amount ultimately recognised as an expense is based on the number of awards that meet the related service and non-market performance conditions at the vesting date.

2.21A

For share-based payment awards with non-vesting conditions, the grant date fair value of the share-based payment is measured to reflect such conditions and there is no true-up for differences between expected and actual outcomes.

The fair value of the employee share options is measured using a binomial lattice model. Measurement inputs include share price on measurement date, exercise price of the instrument, expected volatility (based on weighted average historic volatility adjusted for changes expected due to publicly available information), weighted average expected life of the instruments (based on historical experience and general option holder behaviour), expected dividends, and the risk-free interest rate (based on government bonds). Service and non-market performance conditions attached to the transactions are not taken into account in determining fair value.

(v) Termination benefits

119.165

Termination benefits are expensed at the earlier of when the Group can no longer withdraw the offer of those benefits and when the Group recognises costs for a restructuring. If benefits are not expected to be settled wholly within 12 months of the end of the reporting period, then they are discounted.

1.	137.36, 59	The amount recognised as a provision is the best estimate of the expenditure required to settle the present obligation at the end of the reporting period. Provisions are reviewed at the end of each reporting period and adjusted to reflect the current best estimate. If it is no longer probable that an outflow of resources embodying economic benefits will be required to settle the obligation, the provision is reversed.
	137.47	The discount rate does not reflect risks for which future cash flow estimates have been adjusted.
	137.61	A provision is used only for expenditures for which the provision was originally recognised.
	137.63	Provisions for future operating losses are not recognised.
	137.75	If an entity starts to implement a restructuring plan, or announces its main features to those affected, only after the end of the reporting period, then disclose under MFRS 110 if restructuring is material and non-disclosure could influence the economic decisions of users taken on the basis of the financial statements.

- 2. 137.IE 2A, 2B If an entity does not have a widely published environmental policy in which it undertakes to clean up all contamination, a provision is recognised only when the entity:
 - has a legal obligation to clean up the site; or
 - has created a valid expectation on the part of those affected by the contamination that it will clean
 up the site.

The accounting for site restoration provisions is a complex issue that involves analysing specific facts and circumstances. Depending on the circumstances, a site restoration provision might be recognised as part of the cost of the related asset, or as an expense in profit or loss.

3. MFRSs do not provide guidance on the specific types of costs that would be considered unavoidable in respect of onerous contracts.

Reference Notes to the financial statements

Significant accounting policies (continued)

(p) **Provisions**

137.14

A provision is recognised if, as a result of a past event, the Group has a present legal or constructive obligation that can be estimated reliably, and it is probable that an outflow of economic benefits will be 137.45, 47 required to settle the obligation. Provisions are determined by discounting the expected future cash flows at a pre-tax rate that reflects current market assessments of the time value of money and the risks specific to the liability. The unwinding of the discount is recognised as finance cost.

(i) Warranties

137.39

A provision for warranties is recognised when the underlying products or services are sold. The provision is based on historical warranty data and a weighting of all possible outcomes against their associated probabilities.

(ii) Restructuring

137.72

A provision for restructuring is recognised when the Group has approved a detailed formal restructuring plan, and the restructuring either has commenced or has been announced publicly. Future operating losses are not provided for.

(iii) Site restoration²

137.21

In accordance with the Group's published environmental policy and applicable legal requirements, a provision for site restoration in respect of contaminated land, and the related expense, is recognised when the land is contaminated.

(iv) Onerous contracts

137.66

A provision for onerous contracts is recognised when the expected benefits to be derived by the Group from a contract are lower than the unavoidable cost³ of meeting its obligations under the contract. The provision is measured at the present value of the lower of the expected cost of terminating the contract and the expected net cost of continuing with the contract. Before a provision is established, the Group recognises any impairment loss on the assets associated with that contract.

76

1.	Revenue recognition can be complex and appropriate disclosures will depend on the circumstances of
	the individual entity. Revenue recognition issues, such as combining and segmenting construction
	contracts, software revenue recognition, real estate sales and barter transactions, are discussed in
	KPMG International's publication Insights into IFRS.

- 2. In an agency relationship, amounts collected on behalf of and passed on to the principal are not revenue of the agent. The revenue of the agent is the amount of commission, plus any other amounts charged by the agent to the principal or other parties. In our view, determining whether an entity is acting as an agent or principal is based on an evaluation of the risks and responsibilities taken by the entity, including inventory risk and responsibility for the delivery of goods or services.
- 3. IC 110.3 Government assistance aimed at encouraging or providing long-term support of business activities in certain regions or industry sectors is a "government grant" within the scope of MFRS 120, Accounting for Government Grants and Disclosure of Government Assistance. Such grants are not credited directly to equity holders' interests, even if there are no conditions specifically relating to the operating activities of the entity.
 - The benefit of a loan with a below-market rate of interest received from a government is treated as a government grant and is recognised and measured in accordance with MFRS 139, *Financial Instruments: Recognition and Measurement*.

A government grant may take the form of a transfer of a non-monetary asset. An alternative course that is sometimes followed is to recognise both asset and grant at a nominal amount. We believe that an entity should choose an accounting policy, to be applied consistently, to measure transferred or donated assets either at the fair value of the assets received or at the nominal amount paid. We prefer to measure these transactions at fair value.

Notes to the financial statements

Significant accounting policies (continued) (q)

9Sch1(a)

Revenue¹ and other income **Goods sold**

118.35(a)

Revenue from the sale of goods in the course of ordinary activities is measured at fair value of the consideration received or receivable, net of returns and allowances, trade discounts and volume rebates. Revenue is recognised when persuasive evidence exists, usually in the form of an executed sales agreement, that the significant risks and rewards of ownership have been transferred to the customer, recovery of the consideration is probable, the associated costs and possible return of goods can be estimated reliably, there is no continuing management involvement with the goods, and the amount of revenue can be measured reliably. If it is probable that discounts will be granted and the amount can be measured reliably, then the discount is recognised as a reduction of revenue as the sales are recognised.

(ii) **Services**

118.20, 21, 35(a)

Revenue from services rendered is recognised in profit or loss in proportion to the stage of completion of the transaction at the end of the reporting period. The stage of completion is assessed by reference to surveys of work performed.

(iii) Construction contracts

111.11, 22

Contract revenue includes the initial amount agreed in the contract plus any variations in contract work, claims and incentive payments, to the extent that it is probable that they will result in revenue and can be measured reliably. As soon as the outcome of a construction contract can be estimated reliably, contract revenue and contract cost are recognised in profit or loss in proportion to the stage of completion of the contract. Contract expenses are recognised as incurred unless they create an asset related to future contract activity.

11.30

The stage of completion is assessed by reference to the proportion that contract costs incurred for work performed to-date bear to the estimated total contract costs.

111.32, 36

When the outcome of a construction contract cannot be estimated reliably, contract revenue is recognised only to the extent of contract costs incurred that are likely to be recoverable. An expected loss on a contract is recognised immediately in profit or loss.

When the Group acts in the capacity of an agent rather than as the principal in a transaction, the

revenue recognised is the net amount of commission made by the Group.

118.8

(iv) Commissions²

117 50 IC 115.3

Rental income Rental income from investment property is recognised in profit or loss on a straight-line basis over the term of the lease. Lease incentives granted are recognised as an integral part of the total rental income, over the term of the lease. Rental income from sub-leased property is recognised as other income.

120.7

(vi) Government grants³

Government grants are recognised initially as deferred income at fair value when there is reasonable assurance that they will be received and that the Group will comply with the conditions associated with the grant; they are then recognised in profit or loss as other income on a systematic basis over the useful life of the asset.

120.12

Grants that compensate the Group for expenses incurred are recognised in profit or loss as other income on a systematic basis in the same periods in which the expenses are recognised.

118.30(c)

(vii) Dividend income

Dividend income is recognised in profit or loss on the date that the Group's or the Company's right to receive payment is established, which in the case of quoted securities is the ex-dividend date.

(viii) Interest income

118.30(a)

Interest income is recognised as it accrues using the effective interest method in profit or loss except for interest income arising from temporary investment of borrowings taken specifically for the purpose of obtaining a qualifying asset which is accounted for in accordance with the accounting policy on borrowing costs.

Note	Reference	Explanatory note				
1.	123.24	When the construction of a qualifying asset is completed in parts and each part is capable of being used while construction continues on other parts, capitalisation of borrowing costs shall cease when substantially all the activities necessary to prepare that part for its intended use or sale are completed.				
2.	112.51C	In general, the measurement of deferred tax assets and liabilities is based on the expected manner or settlement of the underlying asset of liability.				
		MFRS 121.51C provides an exception to this measurement principle in respect of investment property measured using the fair value model in accordance with MFRS 140. Under the exception, the measurement of deferred tax assets and liabilities is based on a rebuttable presumption that the carrying amount of the investment property will be removed entirely through sale.				
		The presumption can be rebutted only if the investment property is depreciable and held within a business model whose objective is to consume substantially all of the asset's economic benefits over the life of the asset. Therefore, the presumption cannot be rebutted in respect of the land component of investment property as it is a non-depreciable asset.				

Notes to the financial statements

2. Significant accounting policies (continued)

(r) Borrowing costs

123.8

Borrowing costs that are not directly attributable to the acquisition, construction or production of a qualifying asset are recognised in profit or loss using the effective interest method.

Borrowing costs directly attributable to the acquisition, construction or production of qualifying assets, which are assets that necessarily take a substantial period of time to get ready for their intended use or sale, are capitalised as part of the cost of those assets.

123.17, 20, 22

The capitalisation of borrowing costs as part of the cost of a qualifying asset commences when expenditure for the asset is being incurred, borrowing costs are being incurred and activities that are necessary to prepare the asset for its intended use or sale are in progress. Capitalisation of borrowing costs is suspended or ceases when substantially all the activities necessary to prepare the qualifying asset for its intended use or sale are interrupted or completed.¹

Investment income earned on the temporary investment of specific borrowings pending their expenditure on qualifying assets is deducted from the borrowing costs eligible for capitalisation.

(s) Income tax

112.6, 58

Income tax expense comprises current and deferred tax. Current tax and deferred tax are recognised in profit or loss except to the extent that it relates to a business combination or items recognised directly in equity or other comprehensive income.

112.46

Current tax is the expected tax payable or receivable on the taxable income or loss for the year, using tax rates enacted or substantively enacted by the end of the reporting period, and any adjustment to tax payable in respect of previous financial years.

112.15, 24

112.47

112.51C

112.71, 74

112.34, 56

Deferred tax is recognised using the liability method, providing for temporary differences between the carrying amounts of assets and liabilities in the statement of financial position and their tax bases. Deferred tax is not recognised for the following temporary differences: the initial recognition of goodwill, the initial recognition of assets or liabilities in a transaction that is not a business combination and that affects neither accounting nor taxable profit or loss. Deferred tax is measured at the tax rates that are expected to be applied to the temporary differences when they reverse, based on the laws that have been enacted or substantively enacted by the end of the reporting period.

Where investment properties are carried at their fair value in accordance with the accounting policy set out in note 2(g), the amount of deferred tax recognised is measured using the tax rates that would apply on sale of those assets at their carrying value at the reporting date unless the property is depreciable and is held with the objective to consume substantially all of the economic benefits embodied in the property over time, rather than through sale. In all other cases, the amount of deferred tax recognised is measured based on the expected manner of realisation or settlement of the carrying amount of the assets and liabilities, using tax rates enacted or substantively enacted at the reporting date. Deferred tax assets and liabilities are not discounted.

Deferred tax assets and liabilities are offset if there is a legally enforceable right to offset current tax liabilities and assets, and they relate to income taxes levied by the same tax authority on the same taxable entity, or on different tax entities, but they intend to settle current tax assets and liabilities on a net basis or their tax assets and liabilities will be realised simultaneously.

A deferred tax asset is recognised to the extent that it is probable that future taxable profits will be available against which the temporary difference can be utilised. Deferred tax assets are reviewed at the end of each reporting period and are reduced to the extent that it is no longer probable that the related tax benefit will be realised.

Unutilised reinvestment allowance and investment tax allowance, being tax incentives that is not a tax base of an asset, is recognised as a deferred tax asset to the extent that it is probable that the future taxable profits will be available against which the unutilised tax incentive can be utilised.

1. It is not clear whether a business that will be disposed of by distribution to owners could be classified as a discontinued operation prior to its disposal. Although MFRS 5, Non-current Assets Held for Sale and Discontinued Operations extends the requirements in respect of non-current assets or disposal groups held for sale to such items held for distribution to owners, the cross-referencing in the amendments does not extend to discontinued operations. In our view, although the definition of a discontinued operation has not been extended explicitly, classification of non-current assets or disposal groups held for distribution to owners as a discontinued operation is appropriate if the remaining criteria of MFRS 5 are met.

Notes to the financial statements

2. Significant accounting policies (continued)

(t) Discontinued operation¹

5.32, 34

A discontinued operation is a component of the Group's business that represents a separate major line of business or geographical area of operations that has been disposed of or is held for sale or distribution, or is a subsidiary acquired exclusively with a view to resale. Classification as a discontinued operation occurs upon disposal or when the operation meets the criteria to be classified as held for sale, if earlier. When an operation is classified as a discontinued operation, the comparative statement of profit or loss and other comprehensive income is re-presented as if the operation had been discontinued from the start of the comparative period.

(u) Earnings per ordinary share

The Group presents basic and diluted earnings per share data for its ordinary shares ("EPS").

133.10

Basic EPS is calculated by dividing the profit or loss attributable to ordinary shareholders of the Company by the weighted average number of ordinary shares outstanding during the period, adjusted for own shares held.

133.31

Diluted EPS is determined by adjusting the profit or loss attributable to ordinary shareholders and the weighted average number of ordinary shares outstanding, adjusted for own shares held, for the effects of all dilutive potential ordinary shares, which comprise convertible notes and share options granted to employees.

(v) Operating segments

8.5

An operating segment is a component of the Group that engages in business activities from which it may earn revenues and incur expenses, including revenues and expenses that relate to transactions with any of the Group's other components. Operating segment results are reviewed regularly by the chief operating decision maker, which in this case is the Chief Executive Officer of the Group, to make decisions about resources to be allocated to the segment and to assess its performance, and for which discrete financial information is available.

(w) Contingencies

(i) Contingent liabilities

137.27, 28

Where it is not probable that an outflow of economic benefits will be required, or the amount cannot be estimated reliably, the obligation is not recognised in the statements of financial position and is disclosed as a contingent liability, unless the probability of outflow of economic benefits is remote. Possible obligations, whose existence will only be confirmed by the occurrence or non-occurrence of one or more future events, are also disclosed as contingent liabilities unless the probability of outflow of economic benefits is remote.

(ii) Contingent assets

137.31-34

When an inflow of economic benefit of an asset is probable where it arises from past events and where existence will be confirmed only by the occurrence or non-occurrence of one or more uncertain future events not wholly within the control of the entity, the asset is not recognised in the statements of financial position but is being disclosed as a contingent asset. When the inflow of economic benefit is virtually certain, then the related asset is recognised.

Company No. IX0IX0 – X (Incorporated in Malaysia)						
This page has been left blank intentionally.						

13.27

13.76

13.81

13.86

Reference Notes to the financial statements

2. Significant accounting policies (continued)

(x) Fair value measurements

Fair value of an asset or a liability, except for share-based payment and lease transactions, is determined as the price that would be received to sell an asset or paid to transfer a liability in an orderly transaction between market participants at the measurement date. The measurement assumes that the transaction to sell the asset or transfer the liability takes place either in the principal market or in the absence of a principal market, in the most advantageous market.

For non-financial asset, the fair value measurement takes into account a market participant's ability to generate economic benefits by using the asset in its highest and best use or by selling it to another market participant that would use the asset in its highest and best use.

When measuring the fair value of an asset or a liability, the Group uses observable market data as far as possible. Fair value are categorised into different levels in a fair value hierarchy based on the input used in the valuation technique as follows:

- Level 1: quoted prices (unadjusted) in active markets for identical assets or liabilities that the Group can access at the measurement date.
- Level 2: inputs other than quoted prices included within Level 1 that are observable for the asset or liability, either directly or indirectly.
- Level 3: unobservable inputs for the asset or liability.

The Group recognises transfers between levels of the fair value hierarchy as of the date of the event or change in circumstances that caused the transfers.

Note	Reference	Explanatory note
1.	116.73(d), (e)	An entity is required to present a reconciliation of the carrying amount of property, plant and equipment from the beginning to the end of the reporting period. The separate reconciliations of the gross carrying amount and accumulated depreciation illustrated in these illustrative financial statements are not required and a different format may be used. However, an entity is required to disclose the gross carrying amount and accumulated depreciation at the beginning and at the end of the reporting period.
	116.74(d)	An entity discloses the amount of compensation from third parties for items of property, plant and equipment that were impaired, lost or given up that is included in profit or loss.
	116.77	 If an entity uses the revaluation model to account for property, plant and equipment, then it discloses the following in addition to the disclosures required by MFRS 13: the effective date of the revaluation; whether an independent valuer was involved; for each revalued class of property, plant and equipment, the carrying amount that would have been recognised had the assets been measured under the cost model (i.e. not revalued); and the revaluation surplus, indicating the change for the period, and any restrictions on the distribution of the balance to shareholders.
	116.79	 Entities are encouraged to disclose the following: the carrying amount of temporarily idle property, plant and equipment; the gross carrying amount of any fully depreciated property, plant and equipment that is still in use; the carrying amount of property, plant and equipment retired from active use and not classified as held for sale in accordance with MFRS 5; and when the cost model is used, the fair value of property, plant and equipment when this is materially different from the carrying amount.
2.	123.26	An entity discloses the amount of borrowing costs capitalised during the period, and the capitalisation rate used to determine the amount of borrowing costs eligible for capitalisation.

Reference Notes to the financial statements

3. Property, plant and equipment¹ Group

	Стопр				Plant and	Fixtures	under	
9Sch2(1)(i)(i)		Note	Land	Buildings	equip- ment	and fittings	construc- tion	Total
000112(1)(1)(1)		14010		RM'000	RM'000	RM'000	RM'000	
	Cost							
116.73(d)	At 1 January 2013		20,000	54,280	301,090	55,090	-	430,460
116.73(e)(i)	Additions		-	930	9,400	4,550	-	14,880
116.73(e)(ii)	Disposals		-	-	(10,810)	-	-	(10,810)
116.73(e)(viii)	Effect of movements in exchange rates		-	-	3,160	1,710	-	4,870
116.73(d)	At 31 December 2013/1 January 2014		20,000	55,210	302,840	61,350	-	439,400
116.73(e)(iii)	Acquisitions through business combinations	37.1	-	1,850	15,800	1,900	-	19,550
116.73(e)(i), 74(b)	Other additions		-	17,500	95,440	6,570	39,000	158,510
123.26	Borrowing costs capitalised at 6% per annum ²		-	-	-	-	2,000	2,000
	Transfer to investment property:							
116.73(e)(ix)	- Offset of accumulated depreciation		-	(3,000)	-	-	-	(3,000)
116.73(e)(iv)	- Revaluation of property transferred		-	2,000	-	-	-	2,000
116.73(e)(ix)	- Transfer of carrying amount	4	-	(7,000)	-	-	-	(7,000)
116.73(e)(ii)	Transfer to assets held for sale	14	-	-	(92,220)	-	-	(92,220)
116.73(e)(ii)	Disposals		-	-	(119,720)	(21,000)	-	(140,720)
116.73(e)(viii)	Effect of movements in exchange rates		-	-	140	1,270	-	1,410
116.73(d)	At 31 December 2014		20,000	66,560	202,280	50,090	41,000	379,930
440.70/ 1)	Depreciation and impairment loss							
116.73(d)	At 1 January 2013							
	Accumulated depreciation		100	6,830	52,570	9,390	-	68,890
	Accumulated impairment loss		-		3,000		-	3,000
			100	6,830	55,570	9,390	-	71,890
116.73(e)(vii)	Depreciation for the year		100	1,130	42,400	7,590	-	51,220
116.73(e)(v)	Impairment loss		-	-	11,230	-	-	11,230
116.73(e)(ii)	Disposals		-	-	(7,000)	-	-	(7,000)
116.73(e)(viii)	Effect of movements in exchange rates		-	-	980	590	-	1,570
116.73(d)	At 31 December 2013/1 January 2014		000	7.000	00.050	47.570		111000
	Accumulated depreciation		200	7,960	88,950	17,570		114,680
	Accumulated impairment loss	ļ	-		14,230	- 47.570	-	14,230
440.70(.)(.'')	B 12 C 1		200	7,960	103,180	17,570	-	128,910
116.73(e)(vii)	Depreciation for the year	0.1	100	1,100	41,400	7,410	-	50,010
116.73(e)(vi)	Reversal of impairment loss	3.1	-	-	(3,930)	-	-	(3,930)
116.73(e)(ix)	Offset of accumulated depreciation on property			(2.000)				(2,000)
110.70/-\/;;\	transferred to investment property	1.4	-	(3,000)	(10 500)	-	-	(3,000)
116.73(e)(ii)	Transfer to assets held for sale	14	-	-	(10,580)	(11 070)	-	(10,580)
116.73(e)(ii)	Disposals		-	-	(38,080)	(11,270)	-	(49,350)
116.73(e)(viii)	Effect of movements in exchange rates At 31 December 2014		-	-	630	380	-	1,010
116.73(d)			000	0.000	00.000	1.4.000		100 770
	Accumulated depreciation		300	6,060	82,320	14,090		102,770
	Accumulated impairment loss		200		10,300	14.000		10,300
101 78(a)	Carrying amounts		300	6,060	92,620	14,090	-	113,070
101.78(a) 116.73(e)	Carrying amounts At 1 January 2013		19,900	47,450	245,520	45 700		358 570
						45,700		358,570
116.73(e)	At 31 December 2013/1 January 2014		19,800	47,250	199,660	43,780		310,490
116.73(e)	At 31 December 2014		19,700	60,500	109,660	36,000	41,000	266,860

Asset

86

1.	136.131	In respect of the aggregate amount of impairment losses or reversals that are not disclosed because they are not considered material, an entity discloses:
		 the main classes of assets affected by impairment losses or reversals; and
		 the main events and circumstances that led to the losses or reversals.
		the main evente and enconnectines that lea to the losses of reversalis.

2. 108.40 If the amount of the effect in future periods is not disclosed because estimating it is impracticable, then an entity discloses the fact.

Reference Notes to the financial statements

3. Property, plant and equipment (continued)

3.1 Impairment loss and subsequent reversal¹

136.130(a), (c), (d)(i)

In 2013, regulatory restrictions on the manufacture of a new product in the Standard Papers operating segment caused the Group to assess the recoverable amount of the related product line. The Group tested the related product line for impairment and recognised an impairment loss of RM11,230,000 with respect to plant and equipment. In 2014, RM3,930,000 of the loss was reversed. See note 5 for further details of the impairment loss and subsequent reversal.

3.2 Leased plant and equipment

117.31(a)

At 31 December 2014, the net carrying amount of leased plant and equipment was RM16,460,000 (2013: RM19,720,000).

3.3 Security

117.31(e)

The leased plant and machinery discussed above secures lease obligations (see note 16).

9Sch2(1)(i)(iv), 116.74(a) At 31 December 2014, land and buildings with a carrying amount of RM50,000,000 (2013: RM47,000,000) are subject to a registered debenture to secure bank loans granted to the Group (see note 16).

3.4 Change in estimates

116.76, 108.39

During the financial year ended 31 December 2014, the Group conducted an operational efficiency review at one of its plants, which resulted in changes in the expected usage of certain items of plant and equipment. Certain dye equipment, which management previously intended to sell after five years of use, is now expected to remain in production for twelve years from the date of purchase. As a result, the expected useful lives of these assets increased and their estimated residual values decreased. The effect of these changes on depreciation expense, recognised in cost of sales, in current and future periods is as follows:²

	2014	014 2015 2016		2017	2018	Later	
	RM'000	RM'000	RM'000	RM'000	RM'000	RM'000	
е	(2.560)	(2.560)	(1.130)	1.500	1.500	3.000	

(Decrease)/Increase in depreciation expense

3.5 Land

9Sch2(1)(i)(iii)

Included in the total carrying amount of land are:

Freehold lar	nd							
Leasehold I	land	with	unexpired	lease	period	of	more that	an
50 years								

Group						
2014	2013					
RM'000	RM'000					
9,800	9,800					
9,900	10,000					
19,700	19,800					

3.

140.8(e)

Note Reference Explanatory note

140.78 For items for which fair value cannot be determined reliably, an entity discloses:
 a description of the investment property;

- an explanation of why fair value cannot be measured reliably;
- if possible, the range of estimates within which fair value is highly likely to lie; and
- on disposal of investment property not carried at fair value:
 - the fact that the entity has disposed of investment property not carried at fair value;
 - the carrying amount at the time of sale; and
 - the gain or loss recognised.

140.76(b), (c), In presenting a reconciliation of carrying amounts from the beginning to the end of the reporting period, an entity discloses changes in the carrying amounts of investment property resulting from acquisitions through business combinations, amounts classified as held for sale, disposals, foreign currency differences and other changes. Items for which fair value cannot be measured reliably are presented separately in the reconciliation.

140.75(g), (h) An entity discloses the existence and amounts of restrictions on the realisability of investment property or the remittance of income and proceeds of disposal. An entity also discloses any material contractual obligations to purchase, construct or develop investment property or for repairs, maintenance or enhancements.

- If investment property is accounted for under the cost model, then an entity discloses the following in addition to the disclosures required by MFRS 13:
 the depreciation methods used;
 - the useful lives or the depreciation rates used;
 - the gross carrying amount and the accumulated depreciation (aggregated with accumulated impairment losses) at the beginning and end of the reporting period;

A property that is being constructed or developed for future use as investment property is classified

- a reconciliation of the carrying amount at the beginning and end of the period; and
- the fair value of the investment property.
- as investment property.

 If an entity determines that the fair value of an investment property under construction is not reliably determinable but expects the fair value of the property to be reliably determinable when construction is complete, it shall measure that investment property under construction at cost until either its fair value becomes reliably determinable or construction is completed (whichever is earlier).
- When a valuation obtained for investment property carried at fair value is adjusted significantly for the purpose of the financial statements, the entity discloses a reconciliation between the valuation obtained and the adjusted valuation included in the financial statements, showing separately the aggregate amount of any recognised lease obligations that have been added back, and any other significant adjustments.

140.79(e)

Reference Notes to the financial statements

Investment properties^{1, 2}

			GIOC	יף
		Note	2014	2013
			RM'000	RM'000
140.76	At 1 January		99,060	94,220
140.76(a)	Additions		5,050	4,370
140.76(b)	Acquisition through business combination		XXX	XXX
140.76(c)	Disposal		(24,800)	(1,680)
140.76(d)	Change in fair value recognised in profit or loss		6,540	1,020
140.76(f)	Transfer from property, plant and equipment	3	7,000	-
140.76(e)	Effect of movements in exchange rates		440	1,130
140.76	At 31 December		93,290	99,060
9Sch2(1)(i)(iii)	Included in the above are:			
			Grou	ıp
9Sch3(1)(a)			2014	2013
140.75(a)	At fair value		RM'000	RM'000
	Freehold land		56,336	57,296
	Leasehold land with unexpired lease period of			
	more than 50 years		14,148	14,148
	Leasehold land with unexpired lease period of			
	less than 50 years		233	233
	Buildings		21,573	27,383
9Sch3(1)(a)			92,290	99,060
140.75(a)	At cost			
	Building under construction ³		1,000	-
			93,290	99,060
117.56(c)	Investment properties comprise a number of commercial p Each of the leases contains an initial non-cancellable perio			
117.56(b)	to consumer prices (see note 33). Subsequent renewals			
117100(2)	average renewal periods are 4 years. No contingent rents	_		
	property has been transferred from property, plant and equ	-	-	•
	3), since the building was no longer used by the Group and	•		•
140.75(g)	Investment properties of the Group amounting to RM15,00	00,000 (2013:	RM15,000,000) have been
	charged to secure banking facilities granted to the Group (s	ee note 16).		

Group

A commercial office building is currently under construction and the fair value of the property is unable to be determined as there are uncertainties in estimating its fair value. The building has only started its construction during the year. The estimated range of fair value is highly likely to be within a range of RM1,500,000 and RM2,000,000.

The following are recognised in profit or loss in respect of investment properties:

		0	iroup
		2014	2013
		RM'000	RM'000
140.75(f)(i)	Rental income	14,690	8,530
	Direct operating expenses:		
140.75(f)(ii)	 income generating investment properties 	2,510	1,570
140.75(f)(iii)	 non-income generating investment properties 	500	400

1.	13.93(a)-(b)	When applicable, the fair value hierarchy within which the fair value measurements are categorised are separately disclosed for recurring and non-recurring fair value measurements.
		Recurring fair value measurements of assets and liabilities are those that MFRS requires or permits in the statement of financial position at the end of the reporting period. Non-recurring fair value measurements of assets and liabilities are those that MFRS requires or permits in the statement of financial position in particular circumstances.
2.		Fair value of investment properties are not categorised as Level 1 since there are no identical properties.

Reference Notes to the financial statements

4. Investment properties (continued)

Fair value information^{1,2}

13.93(a)-(b) Fair value of investment properties are categorised as follows:

		2014			2013		
Group	Level 2	Level 3	Total	Level 2	Level 3	Total	
	RM'000	RM'000	RM'000	RM'000	RM'000	RM'000	
Land	-	70,717	70,717	-	71,677	71,677	
Buildings	10,000	11,573	21,573	9,000	18,383	27,383	
	10,000	82,290	92,290	9,000	90,060	99,060	_

Level 2 fair value

13.93(d)

Level 2 fair values of buildings have been generally derived using the sales comparison approach. Sales price of comparable properties in close proximity are adjusted for differences in key attributes such as property size. The most significant input into this valuation approach is price per square foot of comparable properties.

Group

Level 3 fair value

The following table shows a reconciliation of Level 3 fair values:

			p	
		Note	2014	2013
			RM'000	RM'000
13.93(e)	At 1 January		90,060	85,720
13.93(e)(iii)	Additions		4,050	4,370
13.93(e)(iii)	Disposal		(24,800)	(1,680)
13.93(e)(iii)	Transfer from property, plant and equipment		7,000	-
13.93(e)(iv)	Transfer into Level 3	а	XXX	XXX
13.93(e)(iv)	Transfer out of Level 3	b	XXX	XXX
13.93(e)(i)	Gains and losses recognised in profit or loss			
13.93(f)	Change in fair value - Other income - Realised		3,450	380
13.93(f)	Change in fair value - Other income - Unrealised		2,090	140
	Effect of movements in exchange rates		440	1,130
13.93(e)	At 31 December		82,290	90.060
13.33(e)	At 31 December		02,230	30,000

Note a - Transfer into Level 3

13.93(e)(iv)

The Group commenced refurbishment and redevelopment of an office building during the year. The refurbishment and redevelopment is expected to be completed by end of 2015. Prior to refurbishment and redevelopment, this property was valued using the sales comparison approach, which resulted in a Level 2 fair value. Upon refurbishment and redevelopment, the Group had revised its valuation technique for the property under construction by estimating the fair value of the building as if the construction is completed less the cost of construction. The revised valuation technique for the property under construction uses significant unobservable inputs. The fair value was therefore reclassified to Level 3.

Note b - Transfer out of Level 3

13.93(e)(iv)

The Group completed refurbishment and redevelopment of a shopping mall during the year. During refurbishment and redevelopment, this property was valued using the property under construction approach, which resulted in a Level 3 fair value. Upon completion, the Group had revised its valuation technique to the sales comparison approach. The fair value was therefore reclassified to Level 2.

1.	13.93(d)	The entity is not required to create quantitative information for inputs of fair value measurements
		categorised in Level 3 if the unobservable inputs are not developed by the entity when measuring fair
		value. However, when providing this disclosure, the entity does not ignore quantitative unobservable
		inputs that are significant to the fair value measurement that are reasonably available.

Notes to the financial statements

4. Investment properties (continued)

Fair value information (continued) Level 3 fair value (continued)

13.93(d), 93(h), 99

The following table shows the valuation techniques used in the determination of fair values within Level 3, as well as the significant unobservable inputs used in the valuation models.

Description of valuation technique and inputs used

Discounted cash flows: The valuation method considers the present value of net cash flows to be generated from the property, taking into account expected rental growth rate, void periods, occupancy rate, lease incentive costs such as rent-free periods and other costs not paid by tenants. The expected net cash flows are discounted using risk-adjusted discount rates. Among other factors, the discount rate estimation considers the quality of a building and its location (prime vs. secondary), tenant credit quality and lease terms.

Significant unobservable inputs¹

Expected market rental growth (2 - 3%, weighted average 2.6%).

Void periods (average 6 months after the end of each lease).

Occupancy rate (90 - 95%, weighted average 92.5%).

Rent-free periods (1 year period on new leases)

Risk-adjusted discount rates

(5 - 6.3%, weighted average

Inter-relationship between significant unobservable inputs and fair value measurement

The estimated fair value would increase (decrease) if: expected market rental growth were higher (lower); void periods were shorter (longer); occupancy rate were higher (lower); rent-free periods were shorter (longer); or risk-adjusted discount rates were higher (lower).

Sales comparison approach: Sales price of comparable land and buildings in close proximity are adjusted for differences in key attributes such as property size. The most significant input into this valuation approach is price per square foot.

Price per square foot (RM1,300 - RM2,000)

5.8%).

The estimated fair value would increase (decrease) if the price per square foot is higher (lower).

13.93(g), 140.75(e)

Valuation processes applied by the Group for Level 3 fair value

The fair value of investment properties is determined by external, independent property valuers, having appropriate recognised professional qualifications and recent experience in the location and category of property being valued. The valuation company provides the fair value of the Group's investment property portfolio every six months. Changes in Level 3 fair values are analysed by the management every six months after obtaining valuation report from the valuation company.

13.93(i) Highest and best use

The Group's investment property is currently an office building. The highest and best use of the property should be a shopping mall as the investment property is on the prime land in the city centre. The office building had been refurbished and redeveloped in recent years thus it is not cost effective to convert it to a shopping mall at this current moment.

1. 138.122 An entity discloses the following: for an intangible asset assessed as having an indefinite useful life, the carrying amount of that asset and the reasons supporting the assessment of an indefinite useful life. In giving these reasons, the entity describes the factor(s) that played a significant role in determining that the asset has an indefinite useful life. a description, the carrying amount and remaining amortisation period of any individual intangible asset that is material to the financial statements. for intangible assets acquired by way of a government grant and recognised initially at fair value: the fair value recognised initially for these assets; their carrying amount; and whether they are measured after recognition under the cost model or the revaluation model. the existence and carrying amounts of intangible assets whose title is restricted, and the carrying amounts of intangible assets pledged as security for liabilities. the amount of contractual commitments for the acquisition of intangible assets. In presenting a reconciliation of the carrying amount of intangible assets and goodwill, an entity also 3.61, discloses, if applicable: B67(d)(iii)-(v), assets classified as held for sale or included in a disposal group classified as held for sale in 138.118 accordance with MFRS 5, Non-current Assets Held for Sale and Discontinued Operations, and other disposals. decreases and increases in the carrying amount of intangible assets during the period resulting from impairment losses recognised or reversed in other comprehensive income. adjustments to goodwill resulting from the recognition of deferred tax assets subsequent to a business combination.

138.124	If an entity uses the revaluation model to account for intangible assets, then it discloses the following
	in addition to the disclosures required by MFRS 13:

- the effective date of the revaluation for each class of the intangible assets
- the carrying amount of each class of revalued intangible assets
- the carrying amount that would have been recognised had the revalued class of intangible assets been measured after recognition using the cost model
- the amount of the revaluation surplus that relates to intangible assets at the beginning and end of the reporting period, indicating the changes during the period and any restrictions on the distribution of the balance to shareholders
- 2. 138.33 If an intangible asset is acquired in a business combination, its cost is its fair value at the date of acquisition.
- In our view, it is not necessary to provide the disclosures for goodwill arising in a business combination for goodwill on equity accounted investees.

Reference Notes to the financial statements

5. Intangible assets¹

138.118, 3.B67(d) **Group**

				Patents and	Development	
		Note	Goodwill	trademarks	costs	Total
138.118(e)	Cost		RM'000	RM'000	RM'000	RM'000
138.118(c),						
3.B67(d)(i)	At 1 January 2013		49,690	12,640	41,110	103,440
138.118(e)(i)	Additions		-	-	5,150	5,150
138.118(e)(vii)	Effect of movements in exchange rates			(1,710)	(750)	(2,460)
138.118(c)						
3.B67(d)(i), (viii)	At 31 December 2013/1 January 2014		49,690	10,930	45,510	106,130
138.118(e)(i)	Acquisitions through business	07.4	4 500	0.070		4 770
	combinations ²	37.1	1,500	3,270	-	4,770
138.118(e)(i)	Other additions		-	-	12,720	12,720
123.26	Borrowing costs capitalised at 6% per				100	100
100 110/ 1/ "	annum		-	-	100	100
138.118(e)(vii)	Effect of movements in exchange rates		-	1,860	1,000	2,860
138.118(c),	A1 01 Danas da 2001 1		F1 100	10.000	FO 000	100 500
3.B67(d)(viii)	At 31 December 2014		51,190	16,060	59,330	126,580
138.118(c),	Amortisation and impairment loss					
3.B67(d)(i)	At 1 January 2013					
0.207 (a)(i)	Accumulated amortisation		_	5,520	27,010	32,530
	Accumulated impairment loss		15,000	-	1,000	16,000
	, local maratea impairment loca		15,000	5,520	28,010	48,530
138.118(e)(vi)	Amortisation for the year		-	1,000	6,770	7,770
138.118(e)(iv)	Impairment loss	5.2	_		2,850	2,850
138.118(e)(vii)	Effect of movements in exchange rates	0.2	_	(310)	(120)	(430)
138.118(c),	At 31 December 2013/1 January 2014			(2.5)	(:==,	(122)
3.B67(d)(i),(viii)	,					
	Accumulated amortisation		-	6,210	33,660	39,870
	Accumulated impairment loss		15,000	-	3,850	18,850
	'	ļ	15,000	6,210	37,510	58,720
138.118(e)(vi)	Amortisation for the year		-	1,390	6,410	7,800
138.118(e)(iv),	, , , , , , , , , , , , , , , , , , ,			,	-,	,
3.B67(d)(v)	Impairment loss	5.3	1,160	-	-	1,160
138.118(e)(v)	Reversal of impairment loss	5.2	-	-	(1,000)	(1,000)
138.118(e)(vii)	Effect of movements in exchange rates		-	610	170	780
138.118(c),	At 31 December 2014					
3.B67(d)(viii)						
	Accumulated amortisation		-	8,210	40,240	48,450
	Accumulated impairment loss		16,160	-	2,850	19,010
			16,160	8,210	43,090	67,460
100 110(-)	Carrying amounts		04.000	7 100	10 100	E4 010
138.118(e)	At 1 January 2013		34,690	7,120	13,100	54,910
138.118(e)	At 31 December 2013/1 January 2014		34,690	4,720	8,000	47,410
138.118(e)	At 31 December 2014		35,030	7,850	16,240	59,120

ng unit, is ecognised goodwill ermine fair by MFRS
<i>ents</i> , then
of assets coverable e reasons
vents and
ent losses
. terminal s required
· · · · · · · · · · · · · · · · · · ·

3. If an entity classifies expenses based on their function, then any loss is allocated to the appropriate function. In our view, if an impairment loss cannot be allocated to a function, then it is included in other expenses as a separate line item if significant (e.g. impairment of goodwill), with additional

information given in a note.

In our view, an entity presents an impairment loss that is recognised in published interim financial statements in the same line item in the annual financial statements, even if the asset subsequently is sold and the gain or loss on disposal is included in a line item different from impairment losses in the annual financial statements.

- 4. 136.84, 133 If any portion of the goodwill acquired in a business combination during the period has not been allocated to a cash-generating unit at the end of the reporting period, then the entity discloses the amount of the unallocated goodwill together with the reasons why that amount remains unallocated.
- 5. Instead of calculating recoverable amount, an entity may use its most recent previous calculation of the recoverable amount of a cash-generating unit containing goodwill, if all of the following criteria are met:
 - there have been no significant changes in the assets and liabilities making up the unit since the calculation:
 - the calculation resulted in a recoverable amount that exceeded the carrying amount of the unit by a substantial margin; and
 - based on an analysis of the events and circumstances since the calculation, the likelihood that
 the current recoverable amount would be less than the current carrying amount of the unit is
 remote.

The disclosures illustrated here are based on the assumption that the calculation of the recoverable amount was prepared in the current period. If a calculation made in a preceding period is used, then the disclosures are adjusted accordingly.

Reference Notes to the financial statements

Intangible assets (continued)

5.1 **Amortisation**

138.118(d)

The amortisation of patents and trademarks and development costs is allocated to the cost of inventory and is recognised in cost of sales as inventory is sold.

5.2 Impairment loss and subsequent reversal¹

136 130(a) (d)(i)

In 2013, regulatory restrictions on the manufacture of a new product in the Standard Papers operating segment did not meet certain environmental standards, necessitating substantial changes to the manufacturing process. Before the inspection, the product was expected to be available for sale in 2014; however, as a result of the regulatory restrictions, production and the expected launch date was deferred.

136.130(e)

Accordingly, management estimated the recoverable amount of the Standard Papers operating segment (the product line) in 2013. The recoverable amount was based on the assumption that the production line would go live in August 2015. In 2014, following certain changes to the recovery plan, the Group reassessed its estimates and reversed part of the initially recognised impairment.

The recoverable amount of the Standard Papers operating segment estimated based on value in use method, was as follows:

2014 2013 Group RM'000 RM'000 15,760 10,830 Recoverable amount

136.130(e)

The estimate of value in use was determined using a pre-tax discount rate of 9.5% (2013: 9.8%) and a terminal growth rate of 3% from 2019 (2013: 3% from 2018).2

136.126(a), (b), 130(c), (b), (d)(ii)

136.130(q),132

The impairment loss and its subsequent reversal was allocated pro rata to the individual assets constituting the production line (part of the Standard Papers operating segment) as follows:

Group	Reversal	Impairment
	in	loss in
	2014	2013
	RM'000	RM'000
Plant and equipment	(3,930)	11,230
Capitalised development costs	(1,000)	2,850
	(4,930)	14,080

136.126(a), (b)

The impairment loss and subsequent reversal were recognised in cost of sales in the statements of profit or loss and other comprehensive income.3

Impairment testing for cash-generating units containing goodwill^{4, 5} 5.3

136.80

For the purpose of impairment testing, goodwill is allocated to the Group's operating divisions which represent the lowest level within the Group at which the goodwill is monitored for internal management

136.134(a)

136.135

The aggregate carrying amounts of goodwill allocated to each unit are as follows:

	Group		
	2014	2013	
	RM'000	RM'000	
European standard paper manufacturing and distribution	22,850	21,350	
New Zealand standard paper manufacturing and distribution	9,600	10,760	
	32,450	32,110	
Multiple units without significant goodwill	2,580	2,580	
	35,030	34,690	

its carrying amount.

Note Reference **Explanatory note**

1.	136,134	If fair value less costs to sell is determined using discounted cash flow projections, the disclosure is similar with recoverable amount determined using value in use.
2.	136.134(f)	If a reasonably possible change in a key assumption on which management has based its determination of the unit's (group of units') recoverable amount would cause the unit's (group of units') carrying amount to exceed its recoverable amount, then an entity discloses: • the amount by which the unit's (group of units') recoverable amount exceeds its carrying amount • the value assigned to the key assumption • the amount by which the value assigned to the key assumption must change, after incorporating any consequential effects of that change on the other variables used to measure recoverable amount, in order for the unit's (group of units') recoverable amount to be equal to

Notes to the financial statements

5. Intangible assets (continued)

5.3 Impairment testing for cash-generating units containing goodwill (continued)

European standard paper manufacturing and distribution

136.134(c), (e)

The European standard paper manufacturing and distribution cash-generating unit's impairment test was based on fair value less costs of disposal estimated using the market approach. The same method has been used in the previous financial year also. The fair value measurement was categorised as a Level 3 fair value based on inputs in the valuation techniques used.

In the past year, competing businesses in the same sector and of generally similar size were bought and sold by companies in the industry as part of the ongoing industry consolidation. The sales prices for these units were used to derive a price to earnings ratio that was applied to the earnings of the unit to determine recoverable amount. Price to earnings ratios in the industry ranged from 21 to 25. The Group used a lower range estimate of 21 to estimate the recoverable amount of the unit. Unit earnings were determined for purposes of this calculation to be RM33,750,000, based on the unit's actual operating results, adjusted for allocation of the Group's borrowing costs and income tax expense. The estimated recoverable amount significantly exceeds the carrying amount of the unit (including goodwill). Management considers that it is not reasonably possible for the assumed price to earnings ratio to change so significantly as to eliminate this excess.

New Zealand standard paper manufacturing and distribution

136.134(c), (d), (f), 101.125 The recoverable amount of the New Zealand standard paper manufacturing and distribution unit was based on its value in use, determined by discounting future cash flows to be generated by the New Zealand standard paper manufacturing and distribution unit. The carrying amount of the unit amounting to RM26,760,000 was determined to be higher than its recoverable amount of RM25,600,000 and an impairment loss of RM1,160,000 (2013: nil) was recognised. The impairment loss was allocated fully to goodwill, and is included in cost of sales.

Value in use was determined by discounting the future cash flows expected to be generated from the continuing use of the unit and was based on the following key assumptions:²

136.134(d)(i)-(v)

- Cash flows were projected based on past experience, actual operating results and the 5-year business plan. Cash flows for a further 20-year period were extrapolated using a constant growth rate of 4% (2013: 5%), which does not exceed the long-term average growth rate of the industry. Management believes that this 25-year forecast period was justified due to the long-term nature of the paper business.
- Revenue was projected at about RM22,000,000 in the first year of the business plan. The anticipated annual revenue growth included in the cash flow projections was between 5% and 7% for the years 2015 to 2019 based on average growth levels experienced over the five years.
- The paper price growth was assumed to be 1% per annum above inflation in the first 5 years which is in line with information obtained from external sources. The estimate was based on statistical analysis of long-term market price trends adjusted annually for actual experience.
- Environmental cost growth, based on past experience, was estimated to be 25% in 2015 and in line
 with inflation thereafter. This represents an increase over the 20% estimate used in the impairment
 testing in 2014, and reflects various regulatory developments in New Zealand where the unit
 operates.
- A pre-tax discount rate of 9.8% (2013: 10%) was applied in determining the recoverable amount of the unit. The discount rate was estimated based on an industry average weighted average cost of capital, which was based on a possible range of debt leveraging of 40% at a market interest rate of 7%.

136.134(e)(ii)

100	Wonderful Malaysia Berhad and its subsidiaries: Illustrative Financial Statements 2014 Company No. IX0IX0 – X (Incorporated in Malaysia)					
	This page has been left blank intentionally.					

Reference Notes to the financial statements

- 5. Intangible assets (continued)
- 5.3 Impairment testing for cash-generating units containing goodwill (continued)
 New Zealand standard paper manufacturing and distribution (continued)

The values assigned to the key assumptions represent management's assessment of future trends in the paper manufacturing industry and are based on both external sources and internal sources (historical data).

Following an impairment in the New Zealand standard paper manufacturing and distribution cashgenerating units, the recoverable amount is equal to the carrying amount. Therefore, any adverse change in a key assumption may result in a further impairment loss.

136.134(f)

The above estimates are particularly sensitive in the following areas:

- An increase of 1 percentage point in the discount rate used would have increased the impairment loss by RM1,050,000.
- A 10% decrease in future planned revenues would have increased the impairment loss by RM5,500,000.

102

Note	Reference	Explanatory note
1.	9Sch2(1)(j)(iii), 127.16(c)	An entity discloses the method used to arrive at the amount of the investments in subsidiaries, i.e. at cost or in accordance with MFRS 139.
	9Sch2(1)(j)	For investments which are quoted, listed or dealt in on any prescribed stock exchange, the entity discloses the market values of such investments, segregating investments quoted in Malaysia and outside Malaysia.
2.	10.7	The consolidated financial statements include all entities that are controlled by the parent. Control is presumed to exist when the investor has all of the following: • power over the investee; • exposure, or rights, to variable returns from its involvement with the investee; and • the ability to use its power over the investee to affect the amount of investor's returns.
	12.10(b)(iii), 18	An entity shall present a schedule that shows the effects on the equity attributable to owners of the parent of any changes in its ownership interest in a subsidiary that do not result in a loss of control.
	12.10(b)(iv), 19	 An entity shall disclose the gain or loss, if any, calculated in accordance with paragraph 25 of MFRS 10, and: (a) the portion of that gain or loss attributable to measuring any investment retained in the former subsidiary at its fair value at the date when control is lost; and (b) the line item(s) in profit or loss in which the gain or loss is recognised (if not presented separately).
3.	136.126(a), (b)	 An entity shall disclose the following for each class of assets: the amount of impairment losses recognised in profit or loss during the period and the line item(s) of the statement of profit or loss and other comprehensive income in which those impairment losses are included. the amount of reversals of impairment losses recognised in profit or loss during the period and the line item(s) of the statement of profit or loss and other comprehensive income in which those impairment losses are reversed.
	136.128	The information required in paragraph 126 of MFRS 136 may be presented with other information disclosed for the class of assets.
	136.130(a)	An entity discloses the events and circumstances that led to the recognition or reversal of the impairment loss.
4.	12.12(b)	An entity shall disclose for each of its subsidiaries that have non-controlling interests that are material to the reporting entity the principal place of business (and country of incorporation if different from the principal place of business) of the subsidiary.
5.	127.16(b)(iii)	Disclose the proportion of voting rights held if different from ownership interest.
6.	12.11	When the financial statements of a subsidiary used in the preparation of consolidated financial statements are as of a date or for a period that is different from that of the consolidated financial statements (see paragraphs B92 and B93 of MFRS 10), an entity shall disclose: • the date of the end of the reporting period of the financial statements of that subsidiary; and • the reason for using a different date or period.
	S168(1)(b)	The Companies Act, 1965 requires the financial year end of a subsidiary to be changed to coincide with the parent within two years after the entity becomes a subsidiary.

9Sch2(1)(j)(iii)

Reference Notes to the financial statements

Papyrus Pty

Limited*

Daun Maple

Silver Fir S.A.*

Research Co*

Sloan Bio-

MayCo*

Inc*

Investments in subsidiaries^{1,2}

127.10, 16(c) At cost Unquoted shares Quoted shares in Malaysia Quoted shares outside Malaysia Less: Impairment loss ³				2014 RM'000 280,180 XXX XXX (XXX) 280,180	2013 RM'000 190,360 XXX XXX (XXX) 190,360
9Sch2(1)(j)	Market value Quoted shares in Quoted shares of	•		XXX XXX	XXX XXX
9Sch5(2),	Details of the subsid	diaries are as follows:			
127.16(b), 12.10(a), 12(b)	Name of entity	Principal place of business/Country of incorporation ⁴	Principal activities	Effective ownership interest and voting interest ⁵	
	Wonder Paper Sdn Bhd	Malaysia	Manufacture and sale of paper products and recycled paper	2014 100%	2013 100%
	Wonder Vest Sdn Bhd	Malaysia	Construction	100%	100%
	Kiwi Vest Ltd.*	New Zealand	Manufacture and distribution of paper products	100%	100%
	Mermaid A/S*	Denmark	Manufacture and sale of paper used in printing industry	100%	100%
	Lei Sure Limited*	Romania	Manufacture and sale of paper products	100%	100%
	Papier GmbH*	Germany	Manufacture and distribution of recycled paper	100%	100%
	Oy Kossu AG#	Switzerland	Research and development of paper products	90%	90%
	Windmill N.V.*	Netherlands	Marketing and distribution of	75%	60%

Company

100%

48%

45%

48%

45%

S174(2)(c)(i)

United Kingdom

United States of

United Kingdom

Canada

Spain

America

12.11

The statutory financial year end of XXX Ltd., a newly acquired subsidiary was 30 November 2014 and it did not coincide with the Group. XXX Ltd is in the midst of changing its statutory financial year end to conform with the Group.⁶

paper products

recycled paper

recycled paper

paper products

paper products

Manufacture and distribution of

Marketing of paper products

Manufacture and distribution of

Research and development of

Research and development of

^{*} Audited by other member firms of KPMG International.

[#] Not audited by member firms of KPMG International.

Note Reference

104

Explanatory note

1. 12.7-9, 101.122

An entity discloses information about significant judgements and assumptions that it has made in determining:

- that it has control of another entity;
- that it has joint control of an arrangement or significant influence over another entity; and
- the type of joint arrangement (i.e. joint operation or joint venture) when the arrangement
 has been structured through a separate vehicle.

The above disclosures include changes to those judgements and assumptions, and those made when changes in facts and circumstances are such that the conclusion about when the entity has control, joint control or significant influence changes during the reporting period.

2. 12.10(b)(ii), 14-17

An entity discloses information that enables users of its consolidated financial statements to evaluate the nature of, and changes in, the risks associated with its interests in consolidated structured entities.

The entity discloses the terms of any contractual arrangements that could require the parent or its subsidiaries to provide financial support to a consolidated structured entity, including events and circumstances that could expose the entity to a loss – e.g. liquidity arrangements.

If during the reporting period a parent or any of its subsidiaries has, without a contractual obligation to do so, provided financial or other support to a consolidated structured entity, then the entity discloses:

- the type and amount of support provided, including situations in which the parent or its subsidiaries assisted the structured entity in obtaining financial support; and
- the reasons for providing the support.

In addition, if the above non-contractual financial or other support was provided to a previously unconsolidated structured entity and that provision of support resulted in the entity controlling the structured entity, then the entity discloses an explanation of the relevant factors in reaching that decision.

An entity also discloses any current intentions to provide financial or other support to a consolidated structured entity, including intentions to assist the structured entity in obtaining financial support.

3. 12.10(a)(ii), 12, B10-B11, B17

An entity discloses information that enables users of its consolidated financial statements to understand the interest that non-controlling interests have in the group activities and cash flows. The entity discloses the following information for each of its subsidiaries that has non-controlling interests that are material to the entity:

- the name of the subsidiary and its principal place of business (and country of incorporation if it is different from the principal place of business);
- the proportion of ownership interests and the proportion of voting rights held by noncontrolling interests if it is different from the proportion of ownership interests held;
- the profit or loss allocated to non-controlling interests of the subsidiary during the reporting period;
- accumulated non-controlling interests of the subsidiary at the end of the reporting period;
- dividends paid to non-controlling interests; and
- summarised financial information of the subsidiary (before inter-company eliminations).

However, if an entity's interest in a subsidiary is classified as held-for-sale in accordance with MFRS 5, then it is not required to present the summarised financial information for that subsidiary.

9Sch2(1)(j)(iii) 12.7(a), 9(b), 14, 101.122

Investments in subsidiaries (continued)

Although the Group owns less than half of the ownership interest in Daun Maple Inc and Silver Fir S.A. and less than half of the voting power of these entities, the Directors have determined that the Group controls these two entities. The Group controls Daun Maple Inc by virtue of an agreement with its other investors; the Group has de facto control over Silver Fir S.A., on the basis that the remaining voting rights in the investee are widely dispersed and that there is no indication that all other shareholders exercise their votes collectively.1

12.10(b)(ii)

The Group does not hold any ownership interests in two structured entities, Sloan Bio-Research Co and MayCo. However, based on the terms of agreements under which these entities were established, the Group receives substantially all of the returns related to their operations and net assets (Sloan Bio-Research Co and MayCo perform research activities exclusively for the Group) and has the current ability to direct these entities' activities that most significantly affect their returns. Consequently, they are regarded as subsidiaries of the Group. 1 The Group has issued a guarantee to certain banks in respect of the credit facilities amounting to RM700,000 granted to these entities.²

12.14

Non-controlling interests in subsidiaries³ 6.1

12.10(a)(ii), 12	The Group's subsidiaries that have material non-control	hat have material non-controlling interests ("NCI") are as follows:			
			20	14	
				Other	
				subsidiaries	
				with	
12.12(a)		Silver Fir	Windmill	immaterial	
		S.A.	N.V.	NCI	Total
		RM'000	RM'000	RM'000	RM'000
12.12(c), (d)	NCI percentage of ownership interest and voting interest	55%	25%		
12.12(f)	Carrying amount of NCI ⁴	4,435	7,330	570	12,335
12.12(e)	Profit allocated to NCI ⁴	1,585	2,090	85	3,760
12.12(g), B10,	Summarised financial information before intra-				
B11	group elimination				
	As at 31 December				
	Non-current assets	15,570	17,380		
	Current assets	6,140	8,550		
	Non-current liabilities	(8,760)	(3,060)		
	Current liabilities	(4,350)	(1,500)		
	Net assets	8,600	21,370		
	Year ended 31 December				
	Revenue	45,070	50,880		
	Profit for the year	7,200	8,360		
	Total comprehensive income	7,418	8,580		
	Cash flows from operating activities	3,800	3,390		
	Cash flows from investing activities	1,580	1,780		
	Cash flows from financing activities	(870)	(1,080)		
	Net increase in cash and cash equivalents	4,510	4,090		
	Dividends paid to NCI	-	-		
	•				

4. Although not required by MFRS 12, we have illustrated the reconciliation between summarised financial information about subsidiaries with material non-controlling interests and the amounts included in the consolidated financial statements.

5. 12.10(b)(i), 13 If applicable, an entity discloses information that enables users of its consolidated financial statements to evaluate the nature and extent of significant restrictions on its ability to access or use assets, and settle liabilities, of the group. In this regard, it discloses: (a) significant restrictions (e.g. statutory, contractual and regulatory restrictions) on its ability to access or use the assets and settle the liabilities of the group, such as: (i) those that restrict the ability of a parent or its subsidiaries to transfer cash or other assets to (or from) other entities within the group. (ii) guarantees or other requirements that may restrict dividends and other capital distributions being paid, or loans and advances being made or repaid, to (or from) other entities within the group. (b) the nature and extent to which protective rights of non-controlling interests can significantly

- (b) the nature and extent to which protective rights of non-controlling interests can significantly restrict the entity's ability to access or use the assets and settle the liabilities of the group (such as when a parent is obliged to settle liabilities of a subsidiary before settling its own liabilities, or approval of non-controlling interests is required either to access the assets or to settle the liabilities of a subsidiary).
- c) the carrying amounts in the consolidated financial statements of the assets and liabilities to which those restrictions apply.

12.13(a)

Reference Notes to the financial statements

9Sch2(1)(j)(iii) 6. Investments in subsidiaries (continued)

6.1 Non-controlling interests in subsidiaries (continued)

			20	013	
				Other subsidiaries with	
12.12(a)		Silver Fir S.A. RM'000	Windmill N.V. RM'000	immaterial NCI RM'000	Total RM'000
12.12(c), (d)	NCI percentage of ownership interest and voting interest	55%	25%		
12.12(f)	Carrying amount of NCI ⁴	3,550	3,950	920	8,420
12.12(e)	Profit allocated to NCI ⁴	480	1,645	65	2,190
12.12(g), B10, B11	Summarised financial information before intra- group elimination As at 31 December				
	Non-current assets	11,780	15,380		
	Current assets	5,680	6,550		
	Non-current liabilities	(6,760)	(3,860)		
	Current liabilities	(3,760)	(1,900)		
	Net assets	6,940	16,170		
	Year ended 31 December				
	Revenue	30,070	40,880		
	Profit for the year	4,800	6,580		
	Total comprehensive income	5,002	6,660		
	Cash flows from operating activities	3,890	3,590		
	Cash flows from investing activities	1,480	1,790		
	Cash flows from financing activities	(970)	(1,200)		
	Net increase in cash and cash equivalents	4,400	4,180		
	Dividends paid to NCI	-			
	-				

6.2 Significant restrictions⁵

12.13(c) Other than those disclosed elsewhere in the financial statements, the carrying amounts of assets to which significant restrictions apply are as follows:

	Grou	ıp
	2014	2013
	RM'000	RM'000
Cash and cash equivalents	2,890	2,600
Other assets	600	600
	3 490	3 200

The above restrictions arise from the following:

Restriction imposed by bank covenants

The covenants of a bank loan taken by Lei Sure Limited, a subsidiary of the Company, restricts the ability of the subsidiary to provide advances to other companies within the Group or to declare dividends to its shareholders until settlement of the loan.

12.13(b) Restriction imposed by shareholders' agreements

Generally, for all the subsidiaries which are not wholly owned by the Company, the non-controlling shareholders hold protective rights restricting the Group's ability to use the assets of the subsidiary and settle the liabilities of the Group, unless approval is obtained from non-controlling interests shareholders.

108

3. unless the investor has a legal or constructive obligation to support the associate. 128.39 When an investor resumes application of the equity method of accounting after having suspended its use, it must not take into account its share of the profits and reserve increments of the associate until such share offsets the share of losses and reserve decrements not recognised during the financial year(s) in which the equity method of accounting was not applied.

5. The summarised financial information required by paragraph B12 of MFRS 12 is prepared taking into 12.B15 account: fair value adjustments at acquisition date in accordance to MFRS 128; and alignment for accounting policy differences

7. Investments in associates¹

		GIC	Jup
9Sch2(1)(j)(iv)-(v)		2014	2013
127.10, 16(c)	At cost	RM'000	RM'000
	Unquoted shares	7,210	7,210
	Quoted shares in Malaysia	XXX	XXX
	Quoted shares outside Malaysia	XXX	XXX
	Share of post-acquisition reserves	13,040	8,370
	Less: Impairment loss ²	(XXX)	(XXX)
9Sch2(1)(j)(iv),		20,250	15,580
12.21(b)(iii)	Market value		
	Quoted shares in Malaysia	XXX	XXX
	Quoted shares outside Malaysia	XXX	XXX

Group

Details of a material associate are as follows:

		Principal place of business/Country		Effective o interest ar inter	nd voting
12.21(a)	Name of entity	of incorporation	Nature of the relationship	2014	2013
	•	•	Produce paper pulp and is one of the strategic		
	Paletel AB	Denmark	suppliers of the Group providing access to	40%	40%
			paper pulp.		

The following table summarises the information of the Group's material associate, adjusted for any differences in accounting policies and reconciles the information to the carrying amount of the Group's interest in the associate.⁴

			2014	
			Other	
12.21(b)(ii),	Group Summarised financial information ⁵	Paletel AB	immaterial associates	Total
21(c)(ii), B12	As at 31 December	RM'000	RM'000	RM'000
	Non-current assets	43,806	HIVI UUU	HIVI UUU
	Current assets	35,154		
	Non-current liabilities	(17,001)		
	Current liabilities	(11,334)		
	Net assets	50,625	-	
	Very and al 21 December			
	Year ended 31 December	11.075		
	Profit from continuing operations	11,675 <i>XXX</i>		
	Profit from discontinued operations Other comprehensive income	- XXX		
	Total comprehensive income	11,675	_	
	Included in the total comprehensive income is:		-	
	Revenue	257,960		
12.B14(b)	Reconciliation of net assets to carrying amount as at 31 December			
12.014(0)	Group's share of net assets	20,250	XXX	20,250
	Goodwill	XXX	XXX	XXX
	Elimination of unrealised profits	XXX	XXX	XXX
12.B16	Carrying amount in the statement of financial position	20,250	XXX	20,250
12.B16	Group's share of results for the year ended 31 December			
12.010	Group's share of profit or loss from continuing operations	4,670	XXX	4,670
	Group's share of profit or loss from discontinued operations	XXX	XXX	XXX
	Group's share of other comprehensive income	-	XXX	-
	Group's share of total comprehensive income	4,670	XXX	4,670
	Other information			
12.B12(a)	Dividends received by the Group	-		
	· ·			

associate.

110

and those that arise because the investor is severally liable for all or part of the liabilities of the

Investments in associates (continued)

12.21(b)(ii),	Group	Paletel AB	Other immaterial associates	Total
21(c)(ii), B12	Summarised financial information	RM'000	RM'000	RM'000
	As at 31 December			
	Non-current assets	34,500		
	Current assets	28,950		
	Non-current liabilities	(14,700)		
	Current liabilities	(9,800)		
	Net assets	38,950		
	Year ended 31 December			
	Profit from continuing operations	14,675		
	Profit from discontinued operations	XXX		
	Other comprehensive income			
	Total comprehensive income	14,675		
	Included in the total comprehensive income is:			
	Revenue	217,500		
12.B14(b)	Reconciliation of net assets to carrying amount as at 31 Dece	ember		
,	Group's share of net assets	15,580	XXX	15,580
	Goodwill	XXX	XXX	XXX
	Elimination of unrealised profits	XXX	XXX	XXX
12.B16	Carrying amount in the statement of financial position	15,580	XXX	15,580
12.B16	Group's share of results for the year ended 31 December			
.2.5.0	Group's share of profit or loss from continuing operations	5,870	XXX	5,870
	Group's share of profit or loss from discontinued operations	XXX	XXX	XXX
	Group's share of other comprehensive income	-	XXX	-
	Group's share of total comprehensive income	5,870	XXX	5,870
	Other information			
12.B12(a)	Dividends received by the Group			
	Have a switch above of leases			
10 7/1 \ 0/1 \	Unrecognised share of losses	of Callulana C A	Harrarar tha	Craum bas
12.7(b), 9(e),	Although the Group has 15% ownership in the equity interests			
101.122	determined that it has significant influence because it has repre	esentation on the	board of Celluic	se S.A.
12.22(c)	The Group has not recognised losses related to Cellulose S.A.	•		
	current financial year and RM21,970 (2013: RM17,620) cumula	atively, since the	Group has no o	bligation in
	respect of these losses.			
12.22(a)	Significant restrictions ¹			

Country A is having a financial economic crisis, thus the country imposed a restriction on its financial control, hence restricting Entity B's, an associate of the Company, ability to transfer fund to the Company.

12.23(b) Contingent liabilities²

Share of associates' contingent liabilities incurred jointly with other investors:

- Guaranteed bank facilities
- Retirement benefits payable on termination in certain circumstances to directors under service agreements

Group						
2014	2013					
RM'000	RM'000					
200	150					
540	430					
740	580					

2013 Other

1. 12.20-23

112

An entity discloses information that enables users of its financial statements to evaluate the nature, extent and financial effects of its interests in joint arrangements and the nature of, and changes in, the risks associated with its interests in joint ventures.

To provide information on the nature, extent and financial effects of an entity's interests in joint arrangements, MFRS 12 contains specific disclosure requirements:

- for each joint arrangement that is material to the entity, name, principal place of business, relationship with investor, the proportion owned;
- for each joint arrangement that is material to the entity, the accounting model, summarised financial information, the fair value of equity-accounted investment that has a quoted market price; and
- in aggregate for all individually immaterial joint ventures, the carrying amount, the amount of the
 entity's share of those joint ventures' or associates' profit or loss from continuing operations,
 post-tax profit or loss from discontinued operations, other comprehensive income and total
 comprehensive income.

In addition, the entity discloses:

- the nature and extent of any significant restrictions on the ability of joint ventures to transfer funds to the entity in the form of cash dividends, or to repay loans or advances made by the entity;
- when the financial statements of a joint venture used in applying the equity method are as of a date or for a period that is different from that of the entity:
 - the date of the end of the reporting period of the financial statements of that joint venture;
 and
 - the reason for using a different date or period; and
- the unrecognised share of losses of a joint venture, both for the reporting period and cumulatively, if the entity has stopped recognising its share of losses of the joint venture when applying the equity method.

In the context of information on risks associated with interests in joint ventures, total commitments relating to interests in joint ventures and that may give rise to a future outflow of cash or other resources and contingent liabilities incurred relating to interests in joint ventures.

2. 12.B15

The summarised financial information required by paragraph B12 and B13 of MFRS 12 is prepared taking into account:

- fair value adjustments at acquisition date in accordance to MFRS 128; and
- alignment for accounting policy differences

Reference Notes to the financial statements 7. Investment in joint venture¹

		7.	mivestinent in joint venture	Grou	ıp
Unquirted shares Custed shares Custed shares in Melaysia Custed shares in Melaysia Custed shares outside Melaysia Custed shares outside Melaysia Custed shares outside Melaysia Custed shares outside Melaysia Custed shares in Melaysia Custed shares in Melaysia Custed shares in Melaysia Custed shares in Melaysia Custed shares outside Melaysia Custed shares in Melaysia Custed shares outside Melaysia Custed shares of the Group rights to the net assets of the entity. Accordancy the Group shares outside Melaysia Custed shares o	9Sch2(1)(j)(viii)				•
Quoted shares in Melaysia XXX	127.10, 16(c)		At cost	RM'000	RM'000
Duoted shares outside Malaysia Share of post-acquisition reserves ASX					
Scharte of post-acquisition reserves 2000 20					
Market value			Less: Impairment loss		
2.20(a), 21 Wonder Pulp AG ("Pulp"), the only joint arrangement in which the Group participates, is principally engaged in the production of paper pulp in Denmark. Pulp is one of the strategic suppliers of the Group providing access to paper pulp. 12.70(c) Pulp is structured as a separate vehicle and provides the Group rights to the net assets of the entity. Accordingly, the Group has classified the investment in Pulp as a joint venture. 12.20(b), 23(a), In accordance with the agreement under which Pulp is established, the Group and the other investor to the joint venture have agreed to make additional contribution in proportion to their interests to make up any losses, if required, up to a maximum amount of RM6,000,000. This commitment has not been recognised in the consolidated financial statements. 12.21(b), 12.2(c) The following table summarises the financial information of Pulp, as adjusted for any differences in accounting policies. The table also reconciles the summarised financial information to the carrying amount of the Group's interest in Pulp, which is accounted for using the equity method. 12.21(a) w Percentage of ownership interest XXX				XXX	XXX
Quoted shares outside Malaysia XXX XXX	12.21(b)(iii)				
12.20(a), 21 Wonder Pulp AG ("Pulp"), the only joint arrangement in which the Group participates, is principally engaged in the production of paper pulp in Denmark. Pulp is one of the strategic suppliers of the Group providing access to paper pulp. Pulp is structured as a separate vehicle and provides the Group rights to the net assets of the entity. Accordingly, the Group has classified the investment in Pulp as a joint venture. In accordance with the agreement under which Pulp is established, the Group and the other investor to the joint venture have agreed to make additional contribution in proportion to their interests to make up any losses, if required, up to a maximum amount of RM6,000,000. This commitment has not been recognised in the consolidated financial statements. The following table summarises the financial information of Pulp, as adjusted for any differences in accounting policies. The table also reconciles the summarised financial information to the carrying amount of the Group's interest in Pulp, which is accounted for using the equity method. Group Percentage of ownership interest XX% XX% Percentage of ownership interest XXW XXX Percentage of voting interest XXX XXX YXX					
in the production of paper pulp in Denmark. Pulp is one of the strategic suppliers of the Group providing access to paper pulp. Pulp is structured as a separate vehicle and provides the Group rights to the net assets of the entity. Accordingly, the Group has classified the investment in Pulp as a joint venture. In accordance with the agreement under which Pulp is established, the Group and the other investor to the joint venture have agreed to make additional contribution in proportion to their interests to make up any losses, if required, up to a maximum amount of RM6,000,000. This commitment has not been recognised in the consolidated financial statements. 12.21(b), B12, The following table summarises the financial information of Pulp, as adjusted for any differences in accounting policies. The table also reconciles the summarised financial information to the carrying amount of the Group's interest in Pulp, which is accounted for using the equity method. Group 2014 Pulp 2013 RM7000			Quoted snares outside Maiaysia	XXX	XXX
Accordingly, the Group has classified the investment in Pulp as a joint venture. 12.20(b), 23(a), in accordance with the agreement under which Pulp is established, the Group and the other investor to the joint venture have agreed to make additional contribution in proportion to their interests to make up any losses, if required, up to a maximum amount of RM6,000,000. This commitment has not been recognised in the consolidated financial statements. 12.21(b), B12, The following table summarises the financial information of Pulp, as adjusted for any differences in accounting policies. The table also reconciles the summarised financial information to the carrying amount of the Group's interest in Pulp, which is accounted for using the equity method. Percentage of ownership interest			in the production of paper pulp in Denmark. Pulp is one of the strategic supplied access to paper pulp.	ers of the Grou	o providing
Summarised financial information* Summarised financial informa	12.7(c)			net assets of	the entity.
B13			joint venture have agreed to make additional contribution in proportion to their losses, if required, up to a maximum amount of RM6,000,000. This commitment h	interests to ma	ake up any
12.21(a)(iv)			accounting policies. The table also reconciles the summarised financial information	to the carrying	amount of
12.21(a)(iv) Percentage of ownership interest					
12.21(a)(iv) Percentage of ownership interest					
Summarised financial information? As at 31 December 12.B12(b)(ii) Non-current assets XXX XXX 12.B12(b)(iii) Current assets XXX XXX 12.B12(b)(iii) Current liabilities (XXX) XXX 12.B12(b)(iii) Current liabilities (XXX) XXX 12.B12(b)(iii) Current liabilities (XXX) XXX 12.B13(a) Cash and cash equivalents XXX XXX 12.B13(c) Non-current financial liabilities (excluding trade and other payables and provisions) (XXX) (XXX) 12.B13(b) Current financial liabilities (excluding trade and other payables and provisions) (XXX) (XXX) Year ended 31 December Profit/(Loss) from continuing operations XXX XXX Profit/(Loss) from discontinued operations XXX XXX Other comprehensive income XXX XXX Included in the total comprehensive income are: 12.B12(b)(v) Revenue XXX XXX 12.B13(d) Depreciation and amortisation (XXX) (XXX) 12.B13(e) Interest income XXX XXX Interest income XXX XXX Interest income XXX XXX Interest income XXX XXX Interest expense (XXX) (XXX) Interest expense	10.01/ \/; \		Descentage of acceptable interest		
Summarised financial information? As at 31 December 12.B12(b)(ii) Non-current assets XXX XXX 12.B12(b)(ii) Current assets XXX XXX 12.B12(b)(iii) Current liabilities (XXX) (XXX) 12.B12(b)(iii) Current liabilities (XXX) (XXX) 12.B13(a) Cash and cash equivalents XXX XXX 12.B13(c) Non-current financial liabilities (excluding trade and other payables and provisions) (XXX) (XXX) 12.B13(c) Current financial liabilities (excluding trade and other payables and provisions) (XXX) (XXX) 12.B13(b) Vear ended 31 December Profit/(Loss) from continuing operations XXX XXX Profit/(Loss) from discontinued operations XXX XXX Other comprehensive income XXXX XXX Included in the total comprehensive income are: 12.B12(b)(v) Revenue XXX XXX 12.B13(d) Depreciation and amortisation (XXX) (XXX) 12.B13(e) Interest income XXXX XXX Interest expense (XXX) (XXX) Interest expense	12.21(a)(iv)				
12.B12(b)(ii) Non-current assets XXX			recentage of voting interest	XX 70	/// /0
12.B12(b)(ii) Non-current assets XXX			Summarised financial information ²		
12.B12(b)(i) Current assets XXX XXX 12.B12(b)(iv) Non-current liabilities (XXX) (XXX) 12.B13(a) Cash and cash equivalents XXX XXX 12.B13(c) Non-current financial liabilities (excluding trade and other payables and provisions) (XXX) (XXX) 12.B13(b) Current financial liabilities (excluding trade and other payables and provisions) (XXX) (XXX) Year ended 31 December Profit/(Loss) from continuing operations XXX XXX Profit/(Loss) from discontinued operations XXX XXX Other comprehensive income XXX XXX Total comprehensive income XXX XXX Included in the total comprehensive income are: XXX XXX 12.B13(d) Depreciation and amortisation (XXX) (XXX) 12.B13(e) Interest income XXX XXX 12.B13(f) Interest expense (XXX) (XXX)					
12.B12(b)(i) Current assets XXX XXX 12.B12(b)(iv) Non-current liabilities (XXX) (XXX) 12.B13(a) Cash and cash equivalents XXX XXX 12.B13(c) Non-current financial liabilities (excluding trade and other payables and provisions) (XXX) (XXX) 12.B13(b) Current financial liabilities (excluding trade and other payables and provisions) (XXX) (XXX) Year ended 31 December Profit/(Loss) from continuing operations XXX XXX Profit/(Loss) from discontinued operations XXX XXX Other comprehensive income XXX XXX Total comprehensive income XXX XXX Included in the total comprehensive income are: XXX XXX 12.B13(d) Depreciation and amortisation (XXX) (XXX) 12.B13(e) Interest income XXX XXX 12.B13(f) Interest expense (XXX) (XXX)	12.B12(b)(ii)		Non-current assets	XXX	XXX
12.B12(b)(iii) 12.B13(a) 12.B13(b) 12.B13(c) 12.B13(c) 12.B13(c) 12.B13(d) 12.B13(e) 12.B13(e) 12.B13(e) 12.B13(e) 12.B13(e) 13.B13(e) 14.B13(e) 15.B13(e) 16.B13(e) 17.B13(e) 18.B13(e) 19.B13(e) 1	12.B12(b)(i)		Current assets	XXX	XXX
12.B13(a) Cash and cash equivalents XXX XXX 12.B13(c) Non-current financial liabilities (excluding trade and other payables and provisions) (XXX) (XXX) 12.B13(b) Vear ended 31 December Vear ended 31 December XXX XXX Profit/(Loss) from continuing operations XXX XXX XXX Profit/(Loss) from discontinued operations XXX XXX XXX Other comprehensive income XXX XXX XXX Included in the total comprehensive income are: XXX XXX XXX 12.B13(d) Depreciation and amortisation (XXX) (XXX) (XXX) 12.B13(e) Interest income XXX XXX XXX 12.B13(f) Interest expense (XXX) (XXX) (XXX)	12.B12(b)(iv)		Non-current liabilities	(XXX)	(XXX)
12.B13(c) 12.B13(b) Non-current financial liabilities (excluding trade and other payables and provisions) Current financial liabilities (excluding trade and other payables and provisions) Year ended 31 December Profit/(Loss) from continuing operations Profit/(Loss) from discontinued operations Other comprehensive income Total comprehensive income Included in the total comprehensive income are: Revenue 12.B12(b)(v) 12.B13(d) 12.B13(d) 12.B13(e) 13.B13(e) 14.XXX	12.B12(b)(iii)				
12.B13(b) Current financial liabilities (excluding trade and other payables and provisions) Year ended 31 December Profit/(Loss) from continuing operations Profit/(Loss) from discontinued operations Other comprehensive income Total comprehensive income Included in the total comprehensive income are: 12.B12(b)(v) Revenue 12.B13(d) Depreciation and amortisation (XXX) XXX XXX XXX XXX Interest income XXX XXX XXX XXX XXX XXX XXX					
Year ended 31 December Profit/(Loss) from continuing operations XXX XXX Profit/(Loss) from discontinued operations XXX XXX Other comprehensive income XXX XXX Total comprehensive income XXX XXX Included in the total comprehensive income are: XXX XXX 12.B12(b)(v) Revenue XXX XXX 12.B13(d) Depreciation and amortisation (XXX) (XXX) 12.B13(e) Interest income XXX XXX 12.B13(f) Interest expense (XXX) (XXX)					
Profit/(Loss) from continuing operations XXX XXX Profit/(Loss) from discontinued operations XXX XXX Other comprehensive income XXX XXX Included in the total comprehensive income are: XXX XXX 12.B12(b)(v) Revenue XXX XXX 12.B13(d) Depreciation and amortisation (XXX) (XXX) 12.B13(e) Interest income XXX XXX 12.B13(f) Interest expense (XXX) (XXX)	12.B13(b)		Current financial liabilities (excluding trade and other payables and provisions)	(XXX)	(XXX)
Profit/(Loss) from continuing operations XXX XXX Profit/(Loss) from discontinued operations XXX XXX Other comprehensive income XXX XXX Included in the total comprehensive income are: XXX XXX 12.B12(b)(v) Revenue XXX XXX 12.B13(d) Depreciation and amortisation (XXX) (XXX) 12.B13(e) Interest income XXX XXX 12.B13(f) Interest expense (XXX) (XXX)			Voor anded 21 December		
Profit/(Loss) from discontinued operations XXX XXX Other comprehensive income XXX XXX Total comprehensive income XXX XXX Included in the total comprehensive income are: XXX XXX 12.B12(b)(v) Revenue XXX XXX 12.B13(d) Depreciation and amortisation (XXX) (XXX) 12.B13(e) Interest income XXX XXX 12.B13(f) Interest expense (XXX) (XXX)				YYY	XXX
Other comprehensive income XXX XXX Total comprehensive income XXX XXX Included in the total comprehensive income are: XXX XXX 12.B12(b)(v) Revenue XXX XXX 12.B13(d) Depreciation and amortisation (XXX) (XXX) 12.B13(e) Interest income XXX XXX 12.B13(f) Interest expense (XXX) (XXX)					
Total comprehensive income XXX XXX Included in the total comprehensive income are: XXX XXX 12.B12(b)(v) Revenue XXX XXX 12.B13(d) Depreciation and amortisation (XXX) (XXX) 12.B13(e) Interest income XXX XXX 12.B13(f) Interest expense (XXX) (XXX)			·		
Included in the total comprehensive income are: 12.B12(b)(v) Revenue XXX XXX 12.B13(d) Depreciation and amortisation (XXX) (XXX) 12.B13(e) Interest income XXX XXX 12.B13(f) Interest expense (XXX) (XXX)			· · · · · · · · · · · · · · · · · · ·		
12.B12(b)(v) Revenue XXX XXX 12.B13(d) Depreciation and amortisation (XXX) (XXX) 12.B13(e) Interest income XXX XXX 12.B13(f) Interest expense (XXX) (XXX)			en e	7001	7000
12.B13(d) Depreciation and amortisation (XXX) (XXX) 12.B13(e) Interest income XXX XXX 12.B13(f) Interest expense (XXX) (XXX)	12 B12(b)(v)			XXX	XXX
12.B13(e) Interest income XXX XXX 12.B13(f) Interest expense (XXX) (XXX)					
12.B13(f) Interest expense (XXX) (XXX)					
	12.B13(I)		Income tax expense	XXX	XXX

1.	12.22(a)	An entity discloses the nature and extent of any significant restrictions (e.g. resulting from borrowing arrangements, regulatory requirements or contractual arrangements between investors with joint control of or significant influence over a joint venture) on the ability of joint venture to transfer funds to the entity in the form of cash dividends, or to repay loans or advances made by the entity.
2.	12.23(b)	An entity discloses the share of the contingent liabilities that are incurred jointly with other investors

and those that arise because the investor is severally liable for all or part of the liabilities of the joint

	<i>7</i> .	Investment in joint venture (continued)		
			Group	
			2014	2013
12.B14(b)		Reconciliation of net assets to carrying amount as at 31 December	RM'000	RM'000
		Group's share of net assets	XXX	XXX
		Goodwill	XXX	XXX
		Elimination of unrealised profits	XXX	XXX
12.B16		Carrying amount in the statement of financial position	XXX	XXX
12.B16		Group's share of results for year ended 31 December		
		Group's share of profit or loss from continuing operations	XXX	XXX
		Group's share of profit or loss from discontinued operations	XXX	XXX
		Group's share of other comprehensive income	XXX	XXX
		Group's share of total comprehensive income	XXX	XXX
		Other information		
12.B12(a)		Cash dividends received by the Group	XXX	XXX
12.22(a)		Significant restrictions ¹		
		Country A is having a financial economic crisis, thus the country imposed a restr		ial control,
		hence restricting Entity C's, a joint venture of the Company, ability to transfer fund	to the Company.	
12.23(b)		Contingent liabilities ²		
			Group	
			2014	2013
		Share of joint venture's contingent liabilities incurred jointly with other investors:	RM'000	RM'000
		- Guaranteed bank facilities	XXX	XXX
		- Retirement benefits payable on termination in certain circumstances to		
		directors under service agreements	XXX	XXX
		an ectors under service agreements	7001	7001

116

Note Reference Explanatory note

1. 9Sch2(1)(j) In addition to complying with MFRS 7.8, the Companies Act, 1965 requires an entity to disclose other investments in the following categories where applicable:

- investments in Federal Government securities;
- investments in other government, municipal or public debentures stock or bonds;
- investments in shares (of corporations which are not subsidiaries of the company) which are quoted, listed or dealt in on any prescribed stock exchange in Malaysia or elsewhere;
- investments in shares (of corporations which are not subsidiaries of the company) which are not so quoted, listed or dealt in on any prescribed stock exchange in Malaysia or elsewhere;
- investments in debentures (or corporations which are not subsidiaries of the company) which
 are quoted, listed or dealt in on any prescribed stock exchange in Malaysia or elsewhere;
- investments in debentures (of corporations which are not subsidiaries of the company) which are not so quoted, listed or dealt in on any prescribed stock exchange in Malaysia or elsewhere;
- other investments in corporations; and
- other investments.

The tabular presentation in note 8 is extended if there are more categories to be included.

2. 7.12-15 An entity also discloses information about:

- reclassifications of financial assets to or from the (amortised) cost categories, and the fair value categories;
- transfer of financial assets in which all or part of the assets did not qualify for derecognition;
- financial assets pledged as collateral for liabilities or contingent liabilities; and
- collateral that is permitted to be sold or repledged in the absence of default by the owner of the collateral
- 3. The nature and extent of credit risk arising from other investments are illustrated in note 31.4. An entity may choose to present such disclosures alongside the related financial instrument; this means presenting the credit risk related to other investments as part of note 8.
- In our view, derivative assets and liabilities are presented in a separate line item in the statement of financial position if they are significant. If derivative instruments are not significant, then they may be included within other financial assets and other financial liabilities, respectively, with additional details disclosed in the notes to the financial statements.
- **5.** 7.9, 11 An entity discloses the following if a loan or receivable (or group of loans or receivables) is designated at fair value through profit or loss:
 - the maximum exposure to credit risk at the end of the reporting period, and the amount by which any instruments mitigate that risk;
 - the change in fair value of the loan or receivable (during the period and cumulatively) that is
 attributable to changes in credit risk, and the method used to comply with this disclosure
 requirement; if the entity believes that this disclosure does not represent faithfully the change in
 fair value attributable to changes in credit risk, then it discloses the reasons and the relevant
 factors; and
 - the change in fair value of any instruments that mitigate the related credit risk (during the period and cumulatively) that is attributable to changes in credit risk.

Reference Notes to the financial statements 8. Other investments^{1, 2, 3}

	8.	Other investments ^{1, 2, 3}				
9Sch2(1)(j)			Share	S	Debentures	
7.8		Group		Quoted in	Quoted in	
			Unquoted	Malaysia	Malaysia	Total
		2014	RM'000	RM'000	RM'000	RM'000
		Non-current			7	
		Available-for-sale financial assets	2,500	12,670	3,350	18,520
		Held-to-maturity investments	-	-	19,210	19,210
9Sch3(1)(b)		Less: Impairment loss	_	_	(200)	(200)
		2000. Impairment 1000	_		19,010	19,010
			2,500	12,670	22,360	37,530
			2,300	12,070	22,000	37,330
		Current				
7.8(a)		Financial assets at fair value				
7.0(a)		through profit or loss:4				
		- Held for trading		5,400		5,400
		- Designated upon initial	-	5,400	-	5,400
		recognition ⁵	XXX	XXX	XXX	XXX
		recognition		5,400		5,400
			2 500	<u> </u>	22.260	
			2,500	18,070	22,360	42,930
00-1-0(1)(:)		NA 1				
9Sch2(1)(j)		Market value of quoted		40.070	00.500	40 570
		investments	-	18,070	22,500	40,570
9Sch2(1)(j)			Share		Debentures	
7.8		Group		Quoted in	Quoted in	
			Unquoted	Malaysia	Malaysia	Total
		2013	RM'000	RM'000	RM'000	RM'000
		Non-current	0.500	11.000	0.745	47.005
		Available-for-sale financial assets	2,500	11,080	3,745	17,325
		Held-to-maturity investments		-	18,815	18,815
			2,500	11,080	22,560	36,140
7.0()		Current				
7.8(a)		Financial assets at fair value				
		through profit or loss:				
		- Held for trading		6,179	-	6,179
				6,179	-	6,179
			2,500	17,259	22,560	42,319
9Sch2(1)(j)		Market value of quoted				
		investments		17,259	22,700	39,959

position must be disclosed.

Note Reference **Explanatory note**

1.	112.81(g)	An entity discloses, in respect of each type of temporary difference, and in respect of each type of unused tax losses and unused tax credits, the amount of deferred tax assets and liabilities recognised in the statement of financial position for each period presented; MFRSs are unclear as to what constitutes a type of a temporary difference. Disclosures presented in these illustrative financial statements are based on the statement of financial position captions related to the temporary differences. Another possible interpretation is to present disclosures based on the reason for the temporary difference, e.g. depreciation. In our view, it is not appropriate to disclose gross deductible temporary differences with the related valuation allowance shown separately because, under MFRSs, it is recognised temporary differences
		that are required to be disclosed.
2.	112.81(i), 87A	An entity discloses the amount of income tax consequences of dividends to the owners that were proposed or declared before the financial statements were authorised for issue, but that are not recognised as a liability in the financial statements. An entity also discloses the important features of the income tax system(s) and the factors that will affect the amount of the potential income tax consequences of dividends.
3.	112.82	 An entity discloses the amount of a deferred tax asset and the nature of the evidence supporting its recognition when: the utilisation of the deferred tax asset is dependent on future taxable profits in excess of the profits arising from the reversal of existing taxable temporary differences; and the entity has suffered a loss in either the current or preceding period in the tax jurisdiction to which the deferred tax asset relates.
4.	112.74	 Deferred tax assets and liabilities are offset only when: the entity has a legally enforceable right to set off current tax assets against current tax liabilities; and the deferred tax assets and the deferred tax liabilities relate to income taxes levied by the same taxation authority on either: the same taxable entity; or different taxable entities that intend either to settle current tax assets and liabilities on a net basis, or to realise the assets and settle the liabilities simultaneously, in each future period in which significant amounts of deferred tax assets or liabilities are expected to be settled
		or recovered.
5.	112.81(e)	The amount (and expiry date, if any) of deductible temporary differences, unused tax losses and

unused tax credits for which no deferred tax asset is recognised in the statement of financial

9Sch1(I)(iv) 9. Deferred tax assets/(liabilities)

Recognised deferred tax assets/(liabilities)^{1, 2}

112.81(g)(i) Deferred tax assets and liabilities are attributable to the following:

	Assets ³		Liabil	ities	Net ⁴	
	2014	2013	2014	2013	2014	2013
Group	RM'000	RM'000	RM'000	RM'000	RM'000	RM'000
Property, plant and equipment	3,030	4,520	(41,320)	(21,860)	(38,290)	(17,340)
Investment properties	-	-	(5,330)	(2,750)	(5,330)	(2,750)
Inventories	830	410	-	-	830	410
Loans and borrowings	-	-	(1,276)	-	(1,276)	-
Employee benefit plans	11,470	8,250	-	-	11,470	8,250
Provisions	5,570	5,280	-	-	5,570	5,280
Tax loss carry-forwards	4,360	3,860	-	-	4,360	3,860
Other items	770	2,390	(1,860)	(1,970)	(1,090)	420
Tax assets/(liabilities)	26,030	24,710	(49,786)	(26,580)	(23,756)	(1,870)
Set off of tax4	(24,620)	(10,910)	24,620	10,910	-	-
Net tax assets/						
(liabilities)	1,410	13,800	(25,166)	(15,670)	(23,756)	(1,870)
Company						
Loans and borrowings	-	-	(1,186)	-	(1,186)	_

112.81(e) 9Sch1(m)(iii)

Unrecognised deferred tax assets⁵

Deferred tax assets have not been recognised in respect of the following items (stated at gross):

	Group		Company	
	2014	2013	2014	2013
	RM'000	RM'000	RM'000	RM'000
Tax loss carry-forwards	30	3,890	-	-
Other deductible temporary differences	1,030	2,000	-	-
	1,060	5,890	-	_

112.81(e)

A tax loss of RM10,000 (2013: RM50,000) expires in 2016 under the tax legislation of Romania.

101.129, 112.82

In 2013, RM2,400,000 of previously unrecognised tax losses of a subsidiary that was suffering loss were recognised as management considered it probable that future taxable profits will be available against which they can be utilised. In 2014, management revised its estimates following the pilot of a new type of paper in Romania, which was proving to be popular with customers and was increasing the subsidiary's results from operating activities. As a result, an additional RM500,000 of previously unrecognised tax losses was recognised in 2014.

112.82A

In some of the countries in which the Group operates, local tax laws provide that gains on the disposal of certain assets are tax exempted, provided that the gains are not distributed. At 31 December 2014, the total tax exempt reserves amounted to RM600,000 (2013: RM540,000) would result in a tax liability of RM198,000 (2013: RM178,000) should the subsidiaries pay dividends from these reserves. This tax liability has not been provided for.

120 Wonderful Malaysia Berhad and its subsidiaries: Illustrative Financial Statements 2014 Company No. IXOIXO – X (Incorporated in Malaysia)

Note Reference Explanatory note

1.	112.81(g)(ii)	When the amount of deferred tax recognised in profit or loss in respect of each type of temporary
		difference is apparent from the changes in the amounts recognised in the statement of financial
		position, this disclosure is not required.

Reference

112.81(g)(i)

Notes to the financial statements

Deferred tax assets/(liabilities) (continued)
 Movement in temporary differences during the year¹

	At 1 January 2013 RM'000	Recognised in profit or loss (note 24) RM'000	Recognised in other comprehen- sive income (note 27) RM'000	At 31 December 2013/ 1 January 2014 RM'000	Recognised in profit or loss (note 24) RM'000	Recognised directly in equity (note 24) RM'000	Recognised in other comprehen- sive income (note 27) RM'000	Arising from business combinations (note 37) RM'000	Included in discontinued operation and disposal group held for sale (note 14 and note 25) RM'000	At 31 December 2014 RM'000
Group										
Property, plant and										
equipment	(6,150)	(11,190)	-	(17,340)	(22,220)	-	(100)	(730)	2,100	(38,290)
Investment properties	(2,210)	(540)	-	(2,750)	(2,580)	-	-	-	-	(5,330)
Inventories	-	410	-	410	50	-	-	(30)	400	830
Loans and borrowings	-	-	-	-	(586)	(600)	-	(90)	-	(1,276)
Employee benefit										
plans	6,740	1,460	50	8,250	3,400	-	(180)	-	-	11,470
Provisions	4,380	900	-	5,280	230	-	-	60	-	5,570
Tax loss carry-forwards	1,460	2,400	-	3,860	500	-	-	-	-	4,360
Other items	(50)	470		420	(1,510)		_	-	-	(1,090)
_	4,170	(6,090)	50	(1,870)	(22,716)	(600)	(280)	(790)	2,500	(23,756)
Company										
Loans and borrowings	-	-	-	-	(586)	(600)	-	-	-	(1,186)

1.	7.9, 11	 An entity discloses the following if a loan or receivable (or group of loans or receivables) is designated at fair value through profit or loss: the maximum exposure to credit risk at the end of the reporting period, and the amount by which any instruments mitigate that risk; the change in fair value of the loan or receivable (during the period and cumulatively) that is attributable to changes in credit risk, and the method used to comply with this disclosure requirement; if the entity believes that this disclosure does not represent faithfully the change in fair value attributable to changes in credit risk, then it discloses the reasons and the relevant factors; and the change in fair value of any instruments that mitigate the related credit risk (during the period and cumulatively) that is attributable to changes in credit risk.
2.	7.12-15	 An entity also discloses information about: reclassifications of financial assets to or from the (amortised) cost categories, and the fair value categories; transfer of financial assets in which all or part of the assets did not qualify for derecognition; financial assets pledged as collateral for liabilities or contingent liabilities; and collateral that is permitted to be sold or repledged in the absence of default by the owner of the collateral.
3.		The nature and extent of credit risk arising from other investments are illustrated in note 31.4. An entity may choose to present such disclosures alongside the related financial instrument; this means presenting the credit risk related to trade and other receivables as part of note 10.
4.	7.14	An entity discloses: (a) the carrying amount of financial assets it has pledged as collateral for liabilities or contingent liabilities, including amounts that have been reclassified in accordance with paragraph 37(a) of MFRS 139; and (b) the terms and conditions relating to its pledge.

9Sch2(1)(m), 101.78(b)

10. Trade and other receivables 1, 2, 3, 4

			Group		Com	oany
		Note	2014	2013	2014	2013
101.60	Non-current		RM'000	RM'000	RM'000	RM'000
9Sch2(1)(m)(ii)	Loans to subsidiaries	10.1	-	-	31,200	25,440
101.60	Current					
	Trade					
9Sch2(1)(m)(i)	Amount due from immediate holding					
	company	10.2	2,200	2,500	-	-
9Sch2(1)(m)(iii)	Amount due from associate	10.3	10,126	6,420	-	-
9Sch2(1)(m)(iv),						
101.78(b)	Trade receivables	10.4	116,870	167,630	-	-
	Amount due from contract customers	10.5	3,480	2,800	-	-
			132,676	179,350	-	-
	Non-trade					
9Sch2(1)(m)(ii)	Amount due from subsidiaries	10.1	-	-	2,376	7,430
9Sch2(1)(m)(vi),						
101.78(b)	Other receivables		500	100	500	-
			500	100	2,876	7,430
			133,176	179,450	2,876	7,430
			133,176	179,450	34,076	32,870

124.18(b)(i) **10.1** Loans to subsidiaries are unsecured, subject to interest at 6.5% (2013: 5% to 6%) per annum and repayable in 2018.

Amount due from subsidiaries is unsecured, interest free and repayable on demand.

- 124.18(b)(i) 10.2 Amount due from immediate holding company is unsecured.
- 124.18(b)(i) **10.3** Amount due from associate is unsecured.
- 111.40(c) 10.4 Included in trade receivables at 31 December 2014 are retentions of RM2,000,000 (2013: RM1,800,000) relating to construction work-in-progress. Retentions are unsecured, interest-free and are expected to be collected as follows:

	Group		
	2014	2013	
	RM'000	RM'000	
Within 1 year	200	750	
1 - 2 years	750	500	
2 - 3 years	500	350	
3 - 4 years	550	200	
	2.000	1.800	

10.5 Construction work-in-progress⁵

	P		Gro	up
		Note	2014	2013
			RM'000	RM'000
111.40(a)	Aggregate costs incurred to date		3,900	3,300
111.40(a)	Add: Attributable profits		2,800	2,000
			6,700	5,300
111.44(b)	Less: Progress billings		(4,620)	(3,800)
			2,080	1,500
	Represented by:			
111.42(a)	Amount due from contract customers		3,480	2,800
111.42(b)	Amount due to contract customers	18	(1,400)	(1,300)
			2,080	1,500

1.	7.13B	An entity shall disclose information to enable users of its financial statements to evaluate the effect or potential effect of netting arrangements on the entity's financial position. This includes the effect or potential effect of rights of set off associated with the entity's recognised financial assets and recognised financial liabilities that are within the scope of paragraph 13A of MFRS 7. When an entity applies amendments retrospectively, MFRS may require the presentation of a third statement of financial position. In our view, such a third statement would be required when the amendments have a material impact on the comparative statement of financial position at the
		beginning of the earliest comparative period.
2.	102.39	When an entity presents an analysis of expenses using classification based on the nature of expenses in the statement of profit or loss and other comprehensive income, it discloses the costs recognised as an expense for raw materials and consumables, labour and other costs, together with the amount of the net change in inventories for the period.
	101.98(a)	A write-down to net realisable value as well as any reversal of such write-down may be of such size, incidence or nature that it requires separate disclosure in accordance with MFRS 101.97.
	102.36(c)	For commodity broker-traders who principally acquire inventories with the purpose of selling in the near future and generating a profit from price arbitration would generally measure such inventories at fair value less costs of disposal, then disclose the carrying amounts of inventories carried at fair value less costs of disposal.
3.		In our view, write-downs of inventory to net realisable value as well as any reversals of such write-downs is presented in the same line item in profit or loss as the cost of inventories sold.

Reference

Notes to the financial statements

9Sch2(1)(m), 101.78(b)

136.126(b)

10. Trade and other receivables (continued)

10.6 Offsetting of financial assets and financial liabilities¹

The following table provides information of financial assets and liabilities that have been set off for presentation purpose:

			Balances that	Net carrying amount in the statement of financial
Group	Note	Gross amount	are set off	position
2014		RM'000	RM'000	RM'000
Trade receivables		197,550	(80,680)	116,870
Trade payables	20	(205,319)	80,680	(124,639)
2013 Trade receivables		234,530	(66,900)	167,630
Trade payables	20	(289,150)	66,900	(222,250)

Certain trade receivables and trade payables were set off for presentation purpose because they have enforceable right to set off and they intend either to settle on a net basis, or to realise the asset and settle the liability simultaneously.

Group

9Sch2(1)(k) 11. Inventories²

		2014 RM′000	2013 RM′000
101.78(c), 102.36(b)	Raw materials and consumables	56,600	65,530
101.78(c), 102.36(b)	Work-in-progress	29,430	20,610
101.78(c), 102.36(b)	Finished goods	59,766 145,796	55,050 141,190
102.36(h)		143,730	141,100
102.30(11)	Carrying amount of inventories pledged as security for bank borrowings (see note 16)	24,500	20,900
	Recognised in profit or loss:		
102.36(d) 101.98(a),	Inventories recognised as cost of sales	516,980	529,730
102.36(e) 101.98(a),	Write-down to net realisable value	450	1,250
102.36(f)	Reversal of write-down	(170)	-
400 00() (0)	2		

102.36(e)-(f), The write-down and reversal are included in cost of sales.³ 101.98(a)

> Due to regulatory restrictions imposed on a new product in the Standard Papers operating segment, the Group tested the related product line for impairment and also wrote down the related inventories to their net realisable value, which resulted in a loss of RM450,000 in 2013. In 2014, following a change in estimates, RM170,000 of the write-down was reversed (see note 5).

102.36(g)

Wonderful Malaysia Berhad and its subsidiaries: Illustrative Financial Statements 2014 Company No. IXOIXO – X (Incorporated in Malaysia)

Note Reference **Explanatory note**

126

1. An entity discloses, together with a commentary by management, the amount of significant cash and cash equivalent balances not available for use by the entity.

12. Derivative financial assets/(liabilities)

			2014		2013		
	Group	Nominal value RM'000	Assets RM'000	Liabilities RM'000	Nominal value RM'000	Assets RM'000	Liabilities RM'000
7.31	Derivatives held for trading at fair value through profit or loss - Forward exchange contracts - Interest rate swap	108,000	1,406 -	(1,192) -	106,000 35,000	2,253 998	(1,751) -
	Derivatives used for hedging - Interest rate swap	50,000	828	-	-	_	_
		158,000	2,234	(1,192)	141,000	3,251	(1,751)

Forward exchange contracts are used to manage the foreign currency exposures arising from the Group's receivables and payables denominated in currencies other than the functional currencies of Group entities. Most of the forward exchange contracts have maturities of less than one year after the end of the reporting period. Where necessary, the forward contracts are rolled over at maturity.

Interest rate swap is used to achieve an appropriate mix of fixed and floating interest rate exposure within the Group's policy. In the current financial year, the Group entered into interest rate swap with nominal value of RM50,000,000 to hedge the cash flow risk in relation to the floating interest rate of a bank loan (see note 31.7.1). The previous financial year's interest rate swap with nominal value of RM35,000,000 matured during the financial year.

107.45 **13. Cash and cash equivalents**¹

9Sch2(1)(m)(vii)
9Sch2(1)(m)(vii)
9Sch2(1)(m)(vii)

7.14

Deposits are placed with: Licensed banks Other corporations

Cash and bank balances

Gro	up	Comp	oany
2014	2013	2014	2013
RM'000	RM'000	RM'000	RM'000
12,820	7,850	12,070	5,830
1,720	770	1,500	700
14,540	8,620	13,570	6,530
3,810	9,880	1,410	4,960
18,350	18,500	14,980	11,490

Componi

Included in the deposits placed with licensed banks of the Group is RM1,000,000 (2013: RM800,000) pledged for a bank facility granted to a subsidiary.

1.	5.42	If there are changes to a plan of sale or distribution and an asset or a disposal group is no longer classified as held for sale or distribution, then the entity discloses, in the period of change, a description of the facts and circumstances leading to the decision and the effect of the decision on the results of operations for the period and any prior periods presented.
	5.8A	An entity that is committed to a sale plan involving loss of control of a subsidiary shall classify all assets and liabilities of that subsidiary as held for sale when the criteria set out in paragraphs 6-8 of MFRS 5 are met, regardless of whether the entity will retain a non-controlling interest in its former subsidiary after the sale.
	5.36A	An entity that is committed to a sale plan involving loss of control of a subsidiary shall disclose the information required in paragraph 33-36 of MFRS 5 when the subsidiary is a disposal group that meets the definition of a discontinued operation in accordance with paragraph 32 of MFRS 5.
	5.5B	The disclosure requirements of MFRS 5 apply to non-current assets or disposal groups classified as held for sale and to discontinued operations. Disclosures required by other MFRSs apply when it refers specifically to non-current assets or disposal groups classified as held for sale or to discontinued operations; for example the disclosure of earnings per share for a discontinued operation. Disclosures required by other MFRSs may also apply where they relate to assets and liabilities in a disposal group that are not within the measurement scope of MFRS 5. Additional disclosures may be necessary to comply with the general requirements of MFRS 101, in particular for a fair presentation and in respect of sources of estimation uncertainty.
2.	5.38, 39	The major classes of assets and liabilities classified as held for sale are disaggregated in the notes. This disclosure is not required if the disposal group is a newly acquired subsidiary that meets the criteria to be classified as held for sale on acquisition.
	5.38	An entity shall present separately any cumulative income or expense recognised in other comprehensive income relating to a non-current asset (or disposal group) classified as held for sale.
3.	5.15	An entity shall measure a non-current asset (or disposal group) classified as held for sale at the lower of its carrying amount and fair value less cost of disposal. If the value of non-current assets is stated at fair value less cost of disposal, an entity also complies with the disclosure requirements of MFRS 13.
4.		In our view, the disclosure requirements in the Ninth Schedule of the Companies Act, 1965 are still applicable such as disclosure of restriction of titles to property, amounts of land ascribed to freehold and leasehold portions and disclosure of balances with related corporations.

14. Disposal group held for sale¹

5.41(a), (b), (d)

Part of a manufacturing facility within the Standard Papers operating segment is presented as a disposal group held for sale following the commitment of the Group's management on 15 June 2014 to a plan to sell part of the facility. Efforts to sell the disposal group have commenced, and a sale is expected by April 2015. At 31 December 2014, the assets and liabilities of the disposal group are as follows:

5.38	Assets classified as held for sale ²		Group
		Note	2014
			RM'000
9Sch2(i)(vi)	Property, plant and equipment	а	81,640
	Inventories	b	27,500
	Receivables	С	34,960
			144,100
5.38	Liabilities classified as held for sale ²		
			RM'000
	Payables and accruals		42,700
	Deferred tax liabilities	9	1,400
			44,100

The carrying value of property, plant and equipment of the disposal group is the same as its carrying value before it was being reclassified to current asset.³

5.38 Cumulative income or expense recognised in other comprehensive income

The cumulative income or expenses recognised in other comprehensive income relating to the disposal group is RMXXX.

Note a4

9Sch3(1)

Property, plant and equipment held for sale comprise the following:

4 - 4 - 4 - 4 - 4 - 4 - 4 - 4 - 4 - 4 -	Note	2014
		RM'000
Cost	3	92,220
Accumulated depreciation	3	(10,580)
		81,640

Group

Note b4

The inventories held for sale comprise finished goods and are carried at cost.

Note c4

Receivables are carried at cost less an impairment loss of RM100,000.

130 Wonderful Malaysia Berhad and its subsidiaries: Illustrative Financial Statements 2014 Company No. IXOIXO – X (Incorporated in Malaysia)

Note Reference Explanatory note

1.	101.79(a)(ii)	An entity discloses the number of shares issued and fully paid, and issued but not fully paid.
	101.79(a)(vii)	An entity discloses details of shares reserved for issue under options and sales contracts, including the terms and amounts.

9Sch2(1)(a) 15. Capital and reserves Share capital 1

	onare capital	Group and Company			
		Number of shares 2014 '000	Amount 2014 RM'000	Number of shares 2013 '000	Amount 2013 RM'000
101.79(a)(i), (iii)	Authorised:				
	Ordinary shares of RM1 each	300,000	300,000	300,000	300,000
	Redeemable preference shares of RM1 each	20,000	20,000	20,000	20,000
	Non-redeemable preference shares of RM1 each	60,000	60,000	60,000	60,000
		380,000	380,000	380,000	380,000
101.79(a)(ii)	Issued and fully paid shares classified as equity instruments:				
101.79(a)(iv)	Ordinary shares of RM1 each				
	At 1 January	93,000	93,000	93,000	93,000
	Issued for cash under ESOS	50	50	-	-
	Issued for cash under private placement	1,395	1,395	-	
	At 31 December	94,445	94,445	93,000	93,000
101.79(a)(iv)	Non-redeemable preference shares of RM1 each				
	At 1 January/31 December	52,500	52,500	52,500	52,500
		146,945	146,945	145,500	145,500

Ordinary shares

101.79(a)(v)

The holders of ordinary shares are entitled to receive dividends as declared from time to time, and are entitled to one vote per share at meetings of the Company. In respect of the Company's treasury shares that are held by the Group, all rights are suspended until those shares are reissued.

Non-redeemable preference shares

Holders of non-redeemable preference shares receive a non-cumulative dividend of 7.88 sen per share at the Company's discretion. They do not have the right to participate in any additional dividends declared for ordinary shareholders. The non-redeemable preference shares do not carry the right to vote except for variation of holders' rights to the class of shares and rank equally with regard to the Company's residual assets, except that preference shareholders participate only to the extent of the par value of the shares.

Share premium

Share premium comprises the premium paid on subscription of shares in the Company over and above the par value of the shares.

101.79(b) Capital reserve

The capital reserve comprises the equity portion of convertible notes issued (see note 16.2).

101.79(b) Translation reserve

The translation reserve comprises all foreign currency differences arising from the translation of the financial statements of foreign operations, as well as from the translation of financial liabilities that hedge the Company's net investment in a foreign operation.

132

1.	116.77(f)	If items of property, plant and equipment are stated at revalued amounts, then the entity discloses
		the revaluation surplus, indicating the change for the period and any restrictions on the distribution of
		the balance to shareholders.

2.	101.79(a)(vi)	An entity discloses separately the amount of treasury shares held, either in the statement of financial position or the statement of changes in equity or in the notes.
	124.18	If any of the shares are acquired from parties who are able to control or exercise significant influence over the Group, then an entity discloses details of the transaction.

3.	LR(A)12D	Similar disclosure is required in respect of share buy-back during the year, if any.
		Bursa Malaysia requires the following disclosure in the annual report in relation to share buy-back:
		(1) A monthly breakdown of purchase(s) of its own shares made during the financial year showing the number of shares purchased each month and the purchase price per share or the highest, lowest and average price paid, and the total consideration paid for such purchase(s).
		(2) A monthly breakdown of resale(s) of its treasury shares during the financial year showing the number of treasury shares resold each month and the resale price of each share, or the highest, lowest and average resale price and the total consideration received for such resale(s).
		(3) The details of the shares retained as treasury shares during the financial year.
		(4) The details of shares cancelled during the financial year.

9Sch2(1)(a)

Capital and reserves (continued)

101.79(b)

Hedging reserve

The hedging reserve comprises the effective portion of the cumulative net change in the fair value of cash flow hedges related to hedged transactions that have not yet occurred.

101.79(b)

Fair value reserve

The fair value reserve comprises the cumulative net change in the fair value of available-for-sale financial assets until the investments are derecognised or impaired.

101.79(b)

Revaluation reserve¹

The revaluation reserve relates to the revaluation of property, plant and equipment immediately prior to its reclassification as investment property.

101.79(b)

Share option reserve

The share option reserve comprises the cumulative value of employee services received for the issue of share options. When the option is exercised, the amount from the share option reserve is transferred to share premium. When the share options expire, the amount from the share option reserve is transferred to retained earnings. Share option is disclosed in note 17.2.

101.79(a)(vi), (b)

Treasury shares²

The shareholders of the Company, by a special resolution passed in a general meeting held on 1 April 2013, approved the Company's plan to repurchase its own shares. The Directors of the Company are committed to enhancing the value of the Company to its shareholders and believe that the repurchase plan can be applied in the best interests of the Company and its shareholders.

There was no repurchase of issued share capital in the current financial year. For the financial year ended 31 December 2013, the Company repurchased 520,000 of its issued share capital from the open market. The average price paid for the shares repurchased was RM5.38 per share including transaction costs, and the repurchase transactions were financed by internally generated funds. The shares repurchased are held as treasury shares.

During the financial year, the Company re-issued 41,000 treasury shares by resale in the open market. The average resale price of the treasury shares was RM7.32 per share. The proceeds from the resale will be utilised to retire a bank loan which is due for repayment in the following financial year.

LR(A)12D(2)

Details of the resale of treasury shares were as follows:³

2014	Average resale price RM	Highest resale price RM	Lowest resale price RM	Number of treasury shares resold	Total consideration received RM
January	7.32	8.80	6.50	41,000	300,000

At 31 December 2014, the Group held 479,000 (2013: 520,000) of the Company's shares.

Subsequent cancellation of treasury shares

The shares repurchased were cancelled and an amount equivalent to their nominal value was transferred to the capital redemption reserve in accordance with the requirement of Section 67A of the Companies Act, 1965. The transfer to capital redemption reserve and the premium paid on the shares repurchased were made out of the share premium and retained earnings.

features.

134

9Sch2(1)(n) 16. Loans and borrowings^{1, 2}

			Group		Company	
		Note	2014 2013		2014	2013
			RM'000	RM'000	RM'000	RM'000
101.69	Non-current ³					
9Sch2(1)(n)(iii)	Bank loans	16.1	35,120	70,930	-	-
9Sch2(1)(n)(i)	Bonds – unsecured		95,861	95,000	-	-
9Sch2(1)(n)(i)	Convertible notes – unsecured	16.2	46,222	-	46,222	-
	Redeemable preference shares	16.3	19,948	-	19,948	-
9Sch2(1)(n)(ii)	Finance lease liabilities	16.4	16,130	9,130	-	-
9Sch2(1)(o)(iii)	Loan from associate	16.5	-	20,000	-	-
			213,281	195,060	66,170	-
101.69	Current					
9Sch2(1)(n)(iii)	Bank loans	16.1	35,000	40,000	-	-
9Sch2(1)(n)(ii)	Finance lease liabilities	16.4	3,000	12,690	-	-
9Sch2(1)(n)(iv)	Other bank facilities – unsecured		5,150	1,170	-	-
9Sch2(1)(n)(iii)	Bank overdraft – unsecured		3,340	2,820	-	-
			46,490	56,680	-	-
			259,771	251,740	66,170	-

16.1 Bank loans Security

116.74(a), 9Sch2(1)(n)(iii) The bank loans are secured over land and buildings (see note 3), investment properties (see note 4) and inventories (see note 11).

Breach of loan covenant^{2, 3}

7.19

The Group has a secured bank loan that amounts to RM20,000,000 at 31 December 2014. According to the terms of the agreement, this loan is repayable in tranches over the next 5 years. However, the loan contains a debt covenant stating that at the end of each quarter, the Group's net debt (in the covenant defined as the Group's loans and borrowings net of cash and cash equivalents) cannot exceed 0.5 times of total equity. At 31 December 2014, the Group's debt to equity ratio was 0.6 (see note 32). Consequently, the entire loan has been classified as current liability and the management is currently negotiating with the bank to waive the covenant.

Group and Company

16.2 Convertible notes⁴

	Company
	2014
	RM'000
Proceeds from issue of 50,000,000 convertible notes	50,000
Transaction costs	(2,000)
Net proceeds	48,000
Amount classified as equity (see note 15)	(2,400)
Accreted interest	622
Carrying amount at 31 December	46,222

7.17, 132.38

The amount of the convertible notes classified as equity of RM2,400,000 is net of attributable transaction costs of RM100.000.

The convertible notes are convertible into 2,500,000 ordinary shares of RM1 each in June 2018 at the option of the holder, which is at a rate of one (1) ordinary share of RM1 each for every twenty (20) convertible notes held; unconverted notes become repayable on demand. The convertible notes carry a coupon rate of 6.5% per annum.

Note	Reference	Explanatory note
1.	IC 2.13	When a change in prohibition against redemption of a financial instrument leads to a transfer between financial liabilities and equity, the entity discloses separately the amount, timing and reason for the transfer.
2.	117.31(d)	An entity discloses the total of future minimum sublease payments expected to be received under non-cancellable subleases at the end of the reporting period. A sublease must be accounted for separately if there is no right of set off.
	117.31(e)	A general description of the lessee's material leasing arrangements is required, including but not limited to the following: • the basis on which contingent rent payable is determined; • the existence and terms of renewal or purchase options and escalation clauses; and • restrictions imposed by lease arrangements such as those concerning dividends, additional debts and further leasing.

9Sch2(1)(n)

Loans and borrowings (continued)

16.3 Redeemable preference shares¹

Issued and fully paid shares classified as debt instruments:

Redeemable preference shares of RM1 each

At 1 January Issued for cash Transaction costs At 31 December

Group and Company				
	Number of			
Amount	shares			
2014	2014			
RM'000	'000			
<u>-</u>	_			
20,000	20,000			
(52)	-			
19,948	20,000			

101.79(a)(v)

The salient features of the redeemable preference shares are as follows:

- they do not carry the right to vote, except for variation of holders' rights to the class of shares,
- they rank equally with other shares with regard to the Company's residual assets, except that holders of redeemable preference shares participate only to the extent of the par value of the shares,
- the holders are entitled to receive dividends,
- they are not convertible to ordinary shares,
- they are redeemable at the option of the holder on or after 31 May 2020 at RM1 each, and

9Sch2(1)(b)

the Group is obliged to pay holders of redeemable preference shares annual dividends of 4.4% of the par amount on 31 May each year until and including upon maturity.

Finance lease liabilities²

117.31(b) 9Sch2(3)

Finance lease liabilities are payable as follows:

Group

			Present			Present
	Future		value of	Future		value of
	minimum		minimum	minimum		minimum
	lease		lease	lease		lease
	payments	Interest	payments	payments	Interest	payments
	2014	2014	2014	2013	2013	2013
	RM'000	RM'000	RM'000	RM'000	RM'000	RM'000
Less than one year	5,350	2,350	3,000	15,310	2,620	12,690
Between one and five years	11,280	3,430	7,850	11,240	3,850	7,390
More than five years	10,000	1,720	8,280	5,310	3,570	1,740
	26,630	7,500	19,130	31,860	10,040	21,820

117.31(e)

Included in the Group's finance lease liabilities are leases of production plant and equipment amounting to RM15,800,000 (2013: RM12,300,000) under finance leases expiring from one to nine years. At the end of the lease term, the Group has the option to purchase the equipment at 60% of market value, a price deemed to be a bargain purchase option. The terms of the leases require that additional debt and further leases are not undertaken without prior approval of the lessor.

16.5 Loan from associate

124.18(b)(i)

Loan from associate was unsecured, subject to interest at 8% per annum and payable on 30 June 2015. During the financial year, the Group early settled the loan.

1. 119.133 Entities are not required to split post-employment benefit assets and liabilities into current and non-current classifications.

119.138

An entity shall assess whether all or some disclosures should be disaggregated to distinguish plans or groups of plans with materially different risks. For example, an entity may disaggregate disclosure about plans showing one or more of the following features:

- different geographical locations
- different characteristics such as flat salary pension plans, final salary pension plans or post employment medical plans
- different regulatory requirements
- · different reporting segments
- different funding arrangements (e.g. wholly unfunded, wholly or partly funded)

119.34, 148(d)

For any multi-employer defined benefit plans for which sufficient information is not available to use defined benefit accounting, an entity should disclose the following:

- the fact that the plan is a defined benefit plan.
- the reason why sufficient information is not available to enable the entity to account for the plan as a defined benefit plan.
- the expected contributions to the plan for the next annual reporting period.
- information about any deficit or surplus in the plan that may affect the amount of future contributions, including the basis used to determine that deficit or surplus and the implications, if any, for the entity.
- an indication of the level of participation of the entity in the plan compared with other
 participating entities. Examples of measures that might provide such indication include the
 entity's proportion of the total contributions to the plan or the entity's proportion of the total
 number of active members, retired members, and former members entitled to benefits, if that
 information is available.

2. 119.93 For contributory plans, the accounting requirements are as follows:

Contributions from employees set out in the formal terms of the plan either reduce service cost (if they are linked to service) or reduce remeasurements of the net defined benefit liability (asset) (e.g. if the contributions are required to reduce a deficit arising from losses on plan assets or actuarial losses).

Employee contributions in respect of service are attributed to periods of service as a negative benefit under the plan's benefit formula. However, if an employee's service in later years will lead to a materially higher benefit than in earlier years, then an entity is required to attribute benefit on a straight-line basis from:

- the date when service by the employee first leads to benefits under the plan (whether or not the benefits are conditional on future service); until
- the date when further service will lead to no material amount of further benefits under the plan, other than from further salary increases.

119.139(b)

119.147(a)

119.139(c)

Reference Notes to the financial statements

17. Employee benefits¹

9Sch2(1)(q) 17.1 Retirement benefits

Net defined benefit liability Liability for long-service leave Cash-settled share-based payment liability Total employee benefit liabilities

Group					
2014	2013				
RM'000	RM'000				
17,000	15,490				
6,470	5,610				
XXX	XXX				
23,470	21,100				

119.139(a) The Group makes contributions to two non-contributory defined benefit plans² that provide pension and medical benefits for employees upon retirement. The plans entitle a retired employee to receive an annual payment equal to 1/60 of final salary for each year of service that the employee provided, and to the reimbursement of certain medical costs.

The defined benefit plans expose the Group to actuarial risks, such as longevity risk, currency risk, interest rate risk and market (investment) risk.

Funding

The plan is fully funded by the Group's subsidiaries, except for the separate defined benefit plan for directors and executive officers which is funded by the parent company. The funding requirements are based on the pension fund's actuarial measurement framework set out in the funding policies of the plan. The funding of the plan is based on a separate actuarial valuation for funding purpose for which the assumptions may differ from the assumptions above. Employees are not required to contribute to the plans.

The Group expects to pay RM350,000 in contributions to its defined benefit plans in 2015.

Movement in net defined benefit liability^{3, 4, 5}

The following table shows a reconciliation from the opening balance to the closing balance for net defined benefit liability and its components:

		Defined benefit		Fair va	alue	Net defined	
Group		obligation		of plan assets		benefit liability	
		2014	2013	2014	2013	2014	2013
		RM'000	RM'000	RM'000	RM'000	RM'000	RM'000
119.140	Balance at 1 January	20,390	19,130	(4,900)	(5,000)	15,490	14,130
	Included in profit or loss						
119.141(a)	Current service cost	4,120	4,010	-	-	4,120	4,010
119.141(d)	Past service credit	1,000	1,200	-	-	1,000	1,200
119.141(b)	Interest cost/(income)	640	40	(360)	(350)	280	(310)
		5,760	5,250	(360)	(350)	5,400	4,900
	Included in other						
	comprehensive income						
119.141(c)	Remeasurement loss/(gain)						
	- Actuarial loss/(gain) arising						
	from:						
119.141(c)(ii)	- Demographic assumptions	(350)	50	-	-	(350)	50
119.141(c)(iii)	 Financial assumptions 	(300)	230	-	-	(300)	230
	 Experience adjustments 	(200)	170	-	-	(200)	170
119.141(c)(i)	- Return on plan assets						
	excluding interest income	-	-	(50)	(250)	(50)	(250)
119.141(e)	Effect of movements in exchange						
	rate	XXX	XXX	XXX	XXX	XXX	XXX
		(850)	450	(50)	(250)	(900)	200
	Other						
119.141(f)	Contributions paid by the						
	employer	-	-	(2,990)	(3,740)	(2,990)	(3,740)
119.141(g)	Benefits paid	(3,740)	(4,440)	3,740	4,440	-	
		(3,740)	(4,440)	750	700	(2,990)	(3,740)
119.140	Balance at 31 December	21,560	20,390	(4,560)	(4,900)	17,000	15,490

In 2014, the pension arrangements for a number of employees in France have been adjusted to reflect new legal requirements in that country. As a consequence of the change in the retirement age, a past service cost (credit) was recognised immediately in the profit or loss.

3.	119.140, 141	If applicable an entity discloses the following in a separate reconciliation of the opening and closing				
		balances of the present value of the defined benefit obligations, plan assets, the effect of the asset				
		ceiling and any reimbursement rights.				
		current service cost				
		interest income or expense				
		 remeasurement of the net defined liability (asset), showing separately 				
		- the return on plan assets				
		- actuarial gains and losses arising from changes in demographic assumptions				
		- actuarial gains and losses arising from changes in financial assumptions				
		- changes in the effect of limiting a net defined benefit asset to the asset ceiling				
		past service cost and gains and losses arising from settlements				
		the effect of changes in foreign exchange rates				
		contribution to the plan, showing separately those by the employer and by plan participants				
		payments from the plan, showing separately the amount paid in respect of any settlements				
		the effect of business combinations and disposals				
4.	119.147(c)	This disclosure may also include other information about the distribution of the timing of benefit				
		payments, such as a maturity analysis of the benefit payments.				
5.	119.130	Administration expenses do not include the cost of managing the plan assets. These costs are				
		deducted from the return on plan assets.				
6.	119.144	Significant actuarial assumptions are disclosed in absolute terms and not just as a margin between				

different percentages or other variables. When an entity provides disclosures in total for a grouping of

plans, it shall provide such disclosures in the form of weighted averages or narrow ranges.

141

Reference Notes to the financial statements

17. Employee benefits (continued)

17.1 Retirement benefits (continued) Plan assets

1	19	.142	Plan assets	comprise:

		Grou	ıp
		2014	2013
119.142(b)	Equity securities:	RM'000	RM'000
	- Consumer Markets	300	280
	- Pharmaceuticals	180	220
	- Oil and Gas	500	550
	- Telecoms	220	290
	- Financial Institutions	680	700
		1,880	2,040
119.142(c)	Government bonds	1,900	1,800
119.142(e)	Derivatives:		
	- Interest rate swaps	75	85
	- Forward foreign currency contracts	85	80
	- Longevity swaps	40	135
		200	300
119.143	Property occupied by the Group	300	340
119.143	Company's own ordinary shares	280	420
		4,560	4,900

All equity securities and government bonds have quoted price in active markets. All government bonds are issued by Malaysian government and are rated AAA or AA, based on rating agency XYZ's ratings.

At each reporting date, an Asset-Liability Matching study is performed by the pension fund's asset manager in which the consequences of the strategic investment policies are analysed. The strategic investment policy of the pension fund can be summarised as follows:

- a strategic asset mix comprising 40 50% equity securities, 40 50% government bonds and 0 10% other investments;
- interest rate risk is managed with the objective of reducing the cash flow interest rate risk by 40% through the use of debt instruments (government bonds) and interest rate swaps;
- currency risk is managed with the objective of reducing the risk by 30% through the use of forward foreign currency contracts; and
- longevity risk is managed with the objective of reducing the risk by 25% through the use of longevity swaps.

Defined benefit obligation

101.125 **Actuarial assumptions**⁶

Principal actuarial assumptions at the end of the reporting period (expressed as weighted averages):

	2014	2013
Discount rate	5.1%	4.8%
Future salary growth	2.5%	2.5%
Medical cost trend rate	4.5%	4.0%
Future pension growth	3.0%	2.0%

Group

Assumptions regarding future mortality are based on published statistics and mortality tables. The average life expectancy of an individual retiring at age 60 is 18 (2013: 18) for males and 22 (2013: 20) for females at the end of the reporting date.

At 31 December 2014, the weighted-average duration of the defined benefit obligation was 17.1 years (2013: 17.5 years).

142	Wonderful Malaysia Berhad and its subsidiaries: Illustrative Financial Statements 2014 Company No. IX0IX0 – X (Incorporated in Malaysia)
	This page has been left blank intentionally.

Reference

Notes to the financial statements

17. Employee benefits (continued)

17.1 Retirement benefits (continued)

Sensitivity analysis

101.125, 19, 119.145 Reasonably possible changes at the reporting date to one of the relevant actuarial assumptions, holding other assumptions constant, would have affected the defined benefit obligation by the amounts shown below.

Group

	Defined benefit obligation		
	Increase	Decrease	
2014	RM'000	RM'000	
Discount rate (1% movement)	(3,350)	3,500	
Future salary growth (1% movement)	1,800	(1,720)	
Future pension growth (1% movement)	1,750	(1,680)	
Future mortality (1% movement)	(700)	670	
Medical cost trend rate (1% movement)	3,800	(2,500)	
2013			
Discount rate (1% movement)	(3,050)	3,400	
Future salary growth (1% movement)	1,780	(1,700)	
Future pension growth (1% movement)	1,650	(1,600)	
Future mortality (1% movement)	(750)	770	
Medical cost trend rate (1% movement)	3,700	(2,800)	

Although the analysis does not account to the full distribution of cash flows expected under the plan, it does provide an approximation of the sensitivity of the assumptions shown.

144 Wonderful Malaysia Berhad and its subsidiaries: Illustrative Financial Statements 2014
 Company No. IXOIXO – X (Incorporated in Malaysia)

Note Reference **Explanatory note**

1. 2.	.52	An entity provides additional disclosures if the required disclosures in MFRS 2 are not sufficient to
		enable the user to understand the nature and extent of the share-based payment arrangements, how
		the fair value of services have been determined for the period and the effect on profit or loss.

2. 2.45(b)(v) An entity discloses the number and the weighted average exercise price of options that expired during the period.

Reference

Notes to the financial statements

17. Employee benefits (continued)

17.2 Share-based payments arrangement¹

Share option programme (equity settled)

2.45(a)

145

On 1 January 2009, 1 January 2013 and 1 January 2014, the Group granted share options to qualified key management personnel to purchase shares in the Company under the Employees Share Option Scheme approved by the shareholders of the Company on 1 October 2007. On 1 January 2014, the Group further granted share options on similar terms (except for exercise price) to qualified senior employees. In accordance with these programmes, holders of vested options are entitled to purchase shares at the market price of the shares at the date of grant.

The terms and conditions related to the grants of the share option programme are as follows; all options are to be settled by physical delivery of shares:

2.45(a)	Grant date/employees entitled Option grant to key management on 1 January 2009	Number of options ('000) 4,000	Vesting conditions 3 years of service and 5% increase in operating income in each of the 3 years	Contractual life of options 10 years
	Option grant to key management on 1 January 2013	2,000	3 years of service and 5% increase in operating income in each of the 3 years	6 years
	Option grant to key management on 1 January 2014	1,000	3 years of service and 5% increase in operating income in each of the 3 years	5 years
	Option grant to senior employees on 1 January 2014	1,000	3 years of service	5 years
	Total share options	8,000		
2.45(b)	The number and weighted average exerc	ise prices of sl	Weighted Weighted	Number of

		Weighted average exercise price	Number of options ('000)	weighted average exercise price	Number of options ('000)
		2014	2014	2013	2013
2.45(b)(i)	Outstanding at 1 January	RM9.17	6,000	RM9.00	4,000
2.45(b)(ii)	Granted during the year	RM12.00	2,000	RM9.50	2,000
2.45(b)(iii)	Forfeited during the year	RM9.20	(500)	-	-
2.45(b)(iv)	Exercised during the year	RM9.00	(50)		
2.45(b)(vi)	Outstanding at 31 December	RM9.93	7,450	RM9.17	6,000
2.45(b)(vii)	Exercisable at 31 December	RM9.00	3,650	RM9.00	4,000

2.45(d) The options outstanding at 31 December 2014 have an exercise price in the range of RM9.00 to RM12.00 (31 December 2013: RM9.00 to RM9.50) and a weighted average contractual life of 7.2 years (31 December 2013: 8.3 years).

2.45(c) During the financial year, 50,000 share options were exercised. The weighted average share price at the date of exercise for the year was RM9.00 (2013: no options exercised).

1.	2.10, 11	For equity-settled share-based payment transactions, other than transactions with employees and others providing similar services, an entity measures the goods or services received directly at the fair value of goods and services, unless that fair value cannot be estimated reliably.
	2.48	If the entity has measured the fair value of goods or services received during the period directly, then the entity discloses how that fair value was determined, e.g. whether fair value was measured at a market price for those goods or services.
	2.49	If goods and services received in transactions, other than with employees and others providing similar services, were measured at the fair value of equity instruments granted because the fair value of the goods and services could not be estimated reliably, then the entity discloses that fact and discloses why the fair value could not be measured reliably.
	2.47(b), (c)	If the fair value of goods and services received was measured based on the fair value of equity instruments granted, then an entity discloses the number and weighted average fair value at the measurement date of any equity instruments other than share options, as well as the nature and incremental fair value and of any modifications made to share-based payment arrangements during the period.
2.		Deferred income related to a government grant generally is classified as a non-current liability. The portion that will be recognised in profit or loss in the next year is shown as a current liability.
3.	120.24	In this illustrative financial statements, WMB has elected to present government grants related to assets as deferred income. Alternatively, an entity may present such grants as a deduction in arriving at the carrying amount of the assets.
4.	120.39(c)	An entity discloses any unfulfilled condition and other contingencies attaching to government assistance that has been recognised.

17. Employee benefits (continued)

17.2 Share-based payments arrangement (continued)

2.46 The fair value of services received in return for share options granted is based on the fair value of share options granted, measured using a binomial lattice model, with the following inputs:¹

Key

Group

Group

		IX 0	₹y		
		management personnel		Sen	ior
				employees	
	Fair value of share options and assumptions	2014	2013	2014	2013
2.46	Fair value at grant date	RM4.50	RM4.00	RM3.90	-
2.47(a)(i)	Weighted average share price	RM12.00	RM10.50	RM12.00	-
	Share price at grant date	RM12.00	RM10.50	RM12.00	-
	Expected volatility (weighted average volatility) ¹	42.5%	40.9%	42.5%	-
	Option life (expected weighted average life)	4.6 years	5.8 years	4.4 years	-
	Expected dividends	3.2%	3.2%	3.2%	-
	Risk-free interest rate (based on Malaysian				
	government bonds)	3.9%	3.8%	3.9%	-

Value of employee services received for issue of share options

		2014	2013
		RM'000	RM'000
2.51(a)	Share options granted in 2009	(600)	-
2.51(a)	Share options granted in 2013	1,900	2,500
2.51(a)	Share options granted in 2014	2,800	-
2.51(a)	Total expense recognised as share-based payments	4,100	2,500

The share options expense is not recognised in the profit or loss of the Company as it has been recharged to the subsidiaries benefiting from the services of the employees.

18. Deferred income

	Note	2014	2013
Non-current ²		RM'000	RM'000
Government grant ³		14,620	15,000
Current			
Amount due to contract customers	10.5	1,400	1,300
		16,020	16,300

Government grant⁴

120.39(b)

The Group received a government grant in 2011 which was conditional upon the construction of a factory on a specified site. The factory commenced its operations in the current year. The grant is being amortised over the useful life of the building. During the financial year, RM380,000 (2013: Nil) has been amortised and recognised as other income in profit or loss.

1.	137.92	In extremely rare cases, disclosure of some or all of the information required in respect of provisions can be expected to prejudice seriously the position of the entity in a dispute with other parties. In such cases only the following is disclosed: • the general nature of the dispute; • the fact that the required information has not been disclosed; and • the reason why the required information has not been disclosed.
	137.85	 An entity discloses the following for each class of provision: a brief description of the nature of the obligation and the expected timing of any resulting outflows of economic benefits an indication of the uncertainties about the amount or timing of those outflows; where necessary to provide adequate information, the major assumptions made concerning future events the amount of any expected reimbursement, stating the amount of any asset that has been recognised in that regard.
	137.84	There is no requirement to disclose comparative information in the reconciliation of provisions.
2.		In our view, the reversal of a provision is presented in the same line item in the statement of profit or loss and other comprehensive income as the original estimate.
	101.98(f), (g)	An entity discloses separately items of income and expenses related to reversals of provisions and litigation settlements.
3.	137.9	MFRS 137, <i>Provisions, Contingent Liabilities and Contingent Assets</i> applies to provisions for restructuring, including in the context of discontinued operations. When a restructuring meets the definition of a discontinued operation, additional disclosures may be required by MFRS 5, <i>Non-current Assets Held for Sale and Discontinued Operations</i> .

19. Provisions¹

			Restruc-	Site	Onerous		
	Group	Warranties	turing	restoration	contracts	Legal	Total
	•	RM'000	RM'000	RM'000	RM'000	RM'000	RM'000
137.84(a)	At 1 January 2014	2,000	5,000	9,000	-	-	16,000
3.10	Assumed in a business combination	-	-	-	-	200	200
137.84(b)	Provisions made during						
	the year	2,800	4,000	7,500	1,600	-	15,900
137.84(c)	Provisions used during						
	the year	(2,000)	(5,000)	(5,000)	-	-	(12,000)
137.84(d)	Provisions reversed during the year ²	_	_	(4,000)	_	_	(4,000)
137.84(e)	Unwinding of discount	-	-	600	-	-	600
137.84(a)	At 31 December 2014	2,800	4,000	8,100	1,600	200	16,700
	2013						
101.69	Non-current	1,000	3,000	-	-	-	4,000
101.69	Current	1,000	2,000	9,000	-	-	12,000
		2,000	5,000	9,000	-	-	16,000
	2014						
101.69	Non-current	1,000	-	8,100	-	-	9,100
101.69	Current	1,800	4,000	-	1,600	200	7,600
		2,800	4,000	8,100	1,600	200	16,700

Warranties

137.85(a), (b)

The provision for warranties relates mainly to paper sold during the financial years ended 31 December 2013 and 2014. The provision is based on estimates made from historical warranty data associated with similar products and services. The Group expects to incur most of the liability over the next financial year. An expected reimbursement of warranty expense incurred of RM250,000 has been recognised in other receivables following a supplier accepting responsibility for the defective products.

Restructuring³

137.85(a), (b) 101.98(b), 125 During the financial year ended 31 December 2013, the Group committed to a plan to restructure one of the product lines in the American paper manufacturing and distribution division due to a decrease in demand as a result of deteriorated economic circumstances. Following the announcement of the plan, the Group recognised a provision of RM5,000,000 for expected restructuring costs, including contract termination costs, consulting fees and employee termination benefits. Estimated costs were based on the terms of the relevant contracts. RM5,000,000 was charged against the provision in 2014. The restructuring was completed in 2014.

During the financial year ended 31 December 2014, a provision of RM4,000,000 was made to cover the costs associated with restructuring part of a manufacturing facility within the Standard Paper's operating segment that will be retained when the remainder of the facility is sold (see note 14). Estimated restructuring costs mainly include employee termination benefits and are based on a detailed plan agreed between management and employee representatives. The restructuring and the sale are expected to be completed by June 2015.

1.	IC 5.11	An entity discloses its interest in and the nature of any decommissioning, restoration, and environmental rehabilitation funds, as well as any restrictions on access to the funds' assets.
	137.85(c), IC 5.13	If a right to receive reimbursement from the fund has been recognised as an asset, then an entity discloses the amounts of the asset and expected reimbursement.
	137.86, IC 5.12	If an obligation to make contributions to the fund has not been recognised as a liability, then an entity discloses the estimated financial effect of the obligation, a description of uncertainties related to the amount or timing of contributions, and any possible reimbursement.

19. Provisions (continued)

Site restoration¹

137.85(a), 101.125 A provision of RM9,000,000 was made during the financial year ended 31 December 2013 in respect of the Group's obligation to rectify environmental damage in Romania. The required work was completed during 2014 at a cost of RM5,000,000. The unused provision of RM4,000,000 was reversed.

137.85(a), (b)

In accordance with Romanian law, land contaminated by the subsidiary in Romania must be restored to its original condition before the end of 2018. During the financial year ended 31 December 2014, the Group provided RM7,500,000 for this purpose. Because of the long-term nature of the liability, the biggest uncertainty in estimating the provision is the costs that will be incurred. In particular, the Group has assumed that the site will be restored using technology and materials that are available currently. The Group has estimated a range of reasonably possible outcomes of the total cost which range from RM6,500,000 to RM8,500,000, reflecting different assumptions about pricing of the individual components of the cost. The provision has been calculated using a discount rate of 10%, which is the risk-free rate in the jurisdiction of the liability. The rehabilitation is expected to occur progressively within the next four years.

101.129

Onerous contracts

137.85(a), (b)

In 2013, the Group entered into a non-cancellable lease for office space which, due to changes in its activities, the Group ceased to use by 31 December 2014. The lease expires in 2017. The facilities have been sublet for the remaining lease term, but changes in market conditions have meant that the rental income is lower than the rental expense (see note 33). The obligation for the discounted future payments, net of expected rental income, has been provided for.

Legal

137.85, 3.23

As a result of the acquisition of Papyrus Pty Limited (see note 37), the Group assumed a contingent liability related to a legal action by a former employee of Papyrus Pty Limited.

9Sch2(1)(o) 20. Trade and other payables

			Grou	р	Company	
		Note	2014	2013	2014	2013
			RM'000	RM'000	RM'000	RM'000
	Trade					
9Sch2(1)(o)(iv)	Trade payables	10.6	124,639	222,250	-	
	Non-trade					
9Sch2(1)(o)(ii)	Loans from subsidiaries		-	-	13,850	-
9Sch2(1)(o)(vi)	Other payables		6,570	4,870	750	3,910
	Accrued expenses		2,278	1,879	2,260	410
			8,848	6,749	16,860	4,320
		,	133,487	228,999	16,860	4,320

124.18(b)(i) Loans from subsidiaries are unsecured, interest free and repayable on demand.

issue is further discussed in our publication Insights to IFRS.

Note Reference Explanatory note

1.	118.35(c)	An entity discloses the amount of revenue arising from exchanges of goods or services included in each significant category of revenue.
2.	118.8, IE21	In an agency relationship, amounts collected on behalf of and passed on to the principal are not revenue of the agent. The revenue of the agent is the amount of commission, plus any other

amounts charged by the agent to the principal or other parties. In our view, determining whether an entity is acting as an agent or principal is based on an evaluation of the risks and responsibilities taken by the entity, including inventory risk and responsibility for the delivery of goods and services. This

118.35(b) **21.** Revenue¹

9Sch1(a)				Discont	inued			
		Conti	nuing	opera	ation			
		operations		(see no	(see note 25)		Total	
	Group	2014	2013	2014	2013	2014	2013	
		RM'000	RM'000	RM'000	RM'000	RM'000	RM'000	
			Restated*		Restated		Restated	
	Sale of goods	845,930	797,310	75,430	231,930	921,360	1,029,240	
	Services	131,200	147,860	-	-	131,200	147,860	
111.39(a)	Construction contracts	6,590	6,410	-	-	6,590	6,410	
	Commissions	4,510	3,070	-	-	4,510	3,070	
140.75(f)(i)	Rental income from							
	investment properties	14,690	8,530	-	-	14,690	8,530	
	Dividends	3,600	3,180	-	-	3,600	3,180	
		1,006,520	966,360	75,430	231,930	1,081,950	1,198,290	
	_							
	Company							
	Dividends	16,560	6,150	-	-	16,560	6,150	

^{*} Not applicable for the Company.

101.122, 118.8, IE21 Commission relates to the sale of products where the Group acts as an agent in the transaction rather than as the principal.² Management considered the following factors in distinguishing between an agent and a principal:

- The Group does not take title of the goods and has no responsibility in respect of the goods sold.
- Although the Group collects the revenue from the customer, all credit risk is borne by the supplier of the goods.
- The Group cannot vary the selling prices set by the supplier by more than 1%.

154 Wonderful Malaysia Berhad and its subsidiaries: Illustrative Financial Statements 2014 Company No. IXOIXO – X (Incorporated in Malaysia)

Note Reference **Explanatory note**

1. 7.20 There is no guidance in MFRSs as to what is included in finance income and finance costs. An entity discloses as part of its accounting policies which items constitute finance income and finance costs.

22. Finance income¹

		Group		Company	
		2014 RM'000	2013 RM'000	2014 RM'000	2013 RM'000
7.20(b)	Interest income of financial assets that are not at fair value through profit or loss:				
	 recognised before impairment 	8,125	4,800	4,260	1,650
7.20(d)	 recognised after impairment 	800	-	-	
		8,925	4,800	4,260	1,650
	Other finance income	56	-	-	
		8,981	4,800	4,260	1,650
123.26(a)	Recognised in profit or loss Capitalised on qualifying assets as a reduction of borrowing costs:	8,966	4,800	4,260	1,650
	- property, plant and equipment	15	-	_	-
		8,981	4,800	4,260	1,650

9Sch1(d)(i)

Included in interest income of the Group is interest income arising from debentures quoted in Malaysia amounting to RM1,100,000 (2013: RM1,100,000).

23. Finance costs¹

		Group		Company	
		2014 RM'000	2013 RM′000	2014 RM'000	2013 RM′000
7.20(b)	Interest expense of financial liabilities that are not at fair value through profit or loss:				
9Sch1(g)(i)	- debentures	5,782	4,782	-	-
9Sch1(g)(i)	- loans	4,112	8,490	-	-
9Sch1(g)(i)	- overdrafts	230	198	-	-
9Sch1(g)(i)	 other borrowings 	8,498	3,101	2,901	-
	 redeemable preference shares classified as 				
	liability	880	-	880	
		19,502	16,571	3,781	
	Other finance costs	213	189	111	-
		19,715	16,760	3,892	-
123.26(a)	Recognised in profit or loss Capitalised on qualifying assets:	17,600	16,760	3,892	-
	- property, plant and equipment	2,015	-	-	-
	- intangible assets	100	-	-	
		19,715	16,760	3,892	-

1.	IC 125.4	A change in the tax status of an entity or its shareholders does not give rise to increases or decreases in amounts recognised directly in equity, unless those consequences relate to transactions and events that result in a direct credit or charge to the recognised amount of equity. Those tax consequences that relate to changes in the recognised amount of equity, in the same or a different period (not included in net profit or loss), are charged or credited directly to equity.
2.	9Sch1(l)(iii)	Any relief granted because of double deduction is to be distinguished from provision made for all taxes on income.
3.	112.80(h)	An entity discloses the amount of income tax expense (income) relating to those changes in accounting policies and errors that are included in the determination of profit or loss in accordance with MFRS 108, Accounting Policies, Changes in Accounting Estimates and Errors because they cannot be accounted for retrospectively.
4.	112.80(e)	In the reconciliation of the current year's tax expense, any benefit arising from a previously unrecognised tax loss, tax credit or temporary difference of a prior period that is used to reduce current tax expense, are disclosed separately.
5.	112.80(g)	Any deferred tax expenses arising from the write-down, or reversal of a previous write-down, of a deferred tax asset are disclosed separately.

24. Tax expense¹

Recognised in profit or loss

	Recognised in profit or loss		Group		Company	
		Note	2014	2013	2014	2013
			RM'000	RM'000	RM'000	RM'000
	Income tax expense on					
	continuing operations		25,136	18,000	940	410
112.81(h)(ii)	Income tax benefit on					
	discontinued operation					
	(excluding gain on sale)	25	(250)	(440)	-	-
112.81(h)(i)	Income tax on gain on sale of					
	discontinued operation	25	3,300	-	-	-
	Share of tax of equity-accounted					
	associates/joint venture		2,654	3,160	-	
	Total income tax expense		30,840	20,720	940	410
	Major components of income tax					
	expense include:					
	Current tax expense					
9Sch1(I)(i),						
112.80(a)	Malaysian – current year		591	6,395	354	410
9Sch1(I)(i),						
112.80(b)	– prior year		970	(340)	-	-
9Sch1(I)(ii),						
112.80(a)	Overseas – current year		3,489	5,415	-	-
9Sch1(I)(ii),						
112.80(b)	– prior year		420	-	-	-
9Sch1(I)(iii)	Double taxation relief ²		XXX	XXX	XXX	XXX
112.80(h)	Change in accounting policy 3		XXX	XXX	XXX	XXX
112.80(e)	Tax benefits arising from					
	previously unrecognised:4		1004	1004	1007	2004
	- Tax losses		XXX	XXX	XXX	XXX
	- Temporary differences		XXX	XXX	XXX	XXX
	Total current tax recognised in		E 470	11 170	054	410
	profit or loss		5,470	11,470	354	410
	Deferred tax expense					
112.80(c)	Origination and reversal of					
112.00(0)	temporary differences		22,966	8,440	1,520	_
	Under/(Over) provision in prior		22,000	0,110	1,020	
	year		130	50	(934)	_
112.80(f)	Recognition of previously				,	
	unrecognised tax losses		(380)	(2,400)	-	_
112.80(d)	Effect of changes in tax rate		XXX	XXX	XXX	XXX
112.80(g)	Write-down of deferred tax					
	asset/(Reversal of a previous					
	write-down of deferred tax					
	assets) ⁵		XXX	XXX	XXX	XXX
112.80(h)	Change in accounting policy		XXX	XXX	XXX	XXX
	Total deferred tax recognised in					
	profit or loss	9	22,716	6,090	586	-
	Share of tax of equity-accounted					
	associates/joint venture		2,654	3,160	-	-
	Total income tax expense		30,840	20,720	940	410
						_

1.	112.85	The reconciliation of the effective tax expense is based on an applicable tax rate that provides the most meaningful information to users. In these illustrative financial statements, the reconciliation is based on the entity's domestic tax rate, with a reconciliation item in respect of tax rates applied by the Group entities in other jurisdictions. However, in some cases, it might be more meaningful to aggregate separate reconciliations prepared using the domestic tax rate in each individual jurisdiction.
2.		In these illustrative financial statements, total income tax expense for the purpose of reconciliation of the effective tax rate includes income tax expense of the Group and income tax expense of equity-accounted investees. A different presentation of the reconciliation that excludes tax expense of equity-accounted investees is also commonly used.

Tax expense (continued)

Reconciliation of tax expense¹ 112.81(c)

	Gro	oup	Com	pany
	2014	2013	2014	2013
	RM'000	RM'000	RM'000	RM'000
Profit for the year	71,140	55,090	4,960	3,950
Total income tax expense ²	30,840	20,720	940	410
Profit excluding tax	101,980	75,810	5,900	4,360
Income tax calculated using Malaysian tax rate of				
25% (2013: 25%)	25,495	18,953	1,475	1,090
Effect of tax rates in foreign jurisdictions	(540)	1,320	-	-
Difference in effective tax rate of equity-accounted				
associate/joint venture	140	180	-	-
Effect of higher tax rate on gain on disposal of				
discontinued operation	1,185	-	-	-
Non-deductible expenses	5,680	2,607	1,945	1,350
Tax exempt income	(2,360)	(310)	(1,546)	(2,030)
Recognition of previously unrecognised tax losses	(380)	(2,400)	-	-
Current year losses for which no deferred tax asset				
was recognised	100	660	-	-
Under/(Over) provided in prior years	1,520	(290)	(934)	
	30,840	20,720	940	410

Income tax recognised directly in equity 112.81(a)

		Gro	Group		Company	
	Note	2014 RM'000	2013 RM'000	2014 RM'000	2013 RM'000	
Convertible notes		11111 000	11111000	11111 000	111111111111111111111111111111111111111	
- deferred tax	9	600	-	600	-	

9Sch1(m) Income tax savings arising from tax losses

95cn (m)	income tax savings arising from tax losses				
		G	roup	Cor	npany
		2014	2013	2014	2013
		RM'000	RM'000	RM'000	RM'000
9Sch1(m)(i)	Income tax savings arising from utilisation of				
	current year tax losses	200	100	-	-
9Sch1(m)(ii)	Income tax savings arising from utilisation of prior				
	year tax losses previously unrecognised	380	2,400	-	-
	Total income tax savings arising from tax losses	580	2,500	-	-

1.	5.35	The nature and amount of any adjustments related to the disposal of discontinued operations in prior periods are classified and disclosed separately.
2.		In some cases there may be transactions between the continuing and discontinued operations, for example intra-segment sales and purchases. If the transactions between the continuing and discontinued operations are expected to continue after the operations are disposed of, then in our view the presentation of the discontinued operation should reflect the continuance of the relationship as such information enables users of the financial statements to evaluate the financial effects of the discontinued operations.
3.	5.33(b)	This information is not required to be presented for disposal groups that are newly acquired subsidiaries that meet the criteria to be classified as held for sale on acquisition.
4.	9Sch1	The Ninth Schedule of the Companies Act, 1965 requires such information to be disclosed regardless of whether it arises from discontinued operation.
5.	5.33(c)	The net cash flow attributable to the operating, investing and financing activities of discontinued operations instead may be disclosed separately in the statement of cash flows.
	5.33(c)	This information need not be presented for a newly acquired subsidiary that is classified as held for sale on acquisition.
6.	127.41(f)	 If control of a subsidiary is lost, the parent discloses the gain or loss, if any: (i) the portion of that gain or loss attributable to recognising any investment retained in the former subsidiary at its fair value at the date when control is lost; and (ii) the line item(s) in the statement of profit or loss and other comprehensive income in which the gain or loss is recognised (if not presented separately in the statement of profit or loss and other comprehensive income).

25. Discontinued operation 1/Disposal of subsidiary

In May 2014, the Group sold its entire Packaging operating segment. The segment was not a discontinued operation or classified as held for sale as at 31 December 2013 and the comparative consolidated statement of profit or loss and other comprehensive income has been re-presented to show the discontinued operation separately from continuing operations. Management committed to a plan to sell this segment in early 2014 due to the strategic decision to place greater focus on the Group's core operation, being the manufacture of paper used in the printing industry.

Profit attributable to the discontinued operation was as follows:

101.98(e)	Results of discontinued operation ^{2,3}		Group	0
	·	Note	2014	2013
			RM'000	RM'000
5.33(b)(i), 34	Revenue	21	75,430	231,930
5.33(b)(i), 34	Expenses		(77,050)	(236,590)
5.33(b)(i), 34	Results from operating activities		(1,620)	(4,660)
112.81(h)(ii)	Tax benefit	24	250	440
5.33(b)(i), 34	Results from operating activities, net of tax		(1,370)	(4,220)
5.33(b)(iii)	Gain on sale of discontinued operation		8,460	-
112.81(h)(i),				
5.33(b)(ii)	Tax on gain on sale of discontinued operation	24	(3,300)	_
	Profit/(Loss) for the year		3,790	(4,220)
9Sch1(f)(i)	Included in results from operating activities are:4			
	Depreciation of property, plant and equipment		2,400	7,200
5.33(d)	The profit from discontinued operation of RM3,790,000	(2013: loss	of RM4,220,000)	is attributable
	entirely to the owners of the Company.			
	Onch the section of t		Group	
5.33(c), 34	Cash flows from/(used in) discontinued operation ⁵ /dispos	iai	2014 RM′000	2013 RM′000
	of subsidiary		(2,250)	
	Net cash used in operating activities Net cash from investing activities		108,900	(9,100) 8,520
	Net cash from financing activities		708,900 XXX	8,520 XXX
	Effect on cash flows	-	106,650	(580)
	Lifect off cash flows	_	100,000	(360)
107.40(d)	Effect of disposal on the financial position of the Group			
			Note	2014
				RM'000
	Property, plant and equipment			79,860
	Inventories			1,340
	Trade receivables			38,770
	Other receivables			780
107.40(c)	Cash and cash equivalents			1,100
	Deferred tax liabilities		9	(1,100)
	Trade and other payables			(19,210)
	Net assets and liabilities			101,540
	Gain on sale of discontinued operation ⁶			8,460
107.40(a), (b)	Consideration received, satisfied in cash			110,000
	Cash and cash equivalents disposed of			(1,100)
	Net cash inflow			108,900
	Gain on disposal of subsidiary			
	Discontinued operations			
12.19(b)	- Attributable to gain on disposed interest			8,460
12.19(b)	- Attributable to gain on retained interest as associate/joint	venture/simple	investment	XXX
				8,460
	Other subsidiaries			
12.19(b)	- Attributable to gain on disposed interest			XXX
12.19(b)	- Attributable to gain on retained interest as associate/joint	venture/simple	investment	XXX

XXX

MFRS 139.

1.		In these illustrative financial statements, this note is used to primarily capture disclosures required by Ninth Schedule of the Companies Act, 1965 and has been referenced to the "profit for the year" line since we are of the view that the disclosures should include charges or credit arising from discontinued operations. It may be appropriate to reference this note to "results from operating activities" line if the disclosures are separate for discontinued operations or where there are no discontinued operations.
2.	A9C Part A(18)	A9C Part A (18) requires the disclosure of the amount of non-audit fees paid to external auditors or company affiliated to the audit firm for the financial year. Bursa Malaysia did not define the term "affiliated". We are of the view that the term should be interpreted broadly.
3.	101.87, 97	An entity does not present any items of income or expense as extraordinary items, in the statements presenting profit or loss and other comprehensive income, or in the notes. Exceptional events such as a flood are part of the normal business risks faced by an entity and do not warrant presentation in a separate component of the statement of profit or loss. In addition, an entity is required to disclose the nature and the amount of materials items of income and expense.
4.	9Sch1(f)(iii)	Ninth Schedule of the Companies Act, 1965 requires disclosure of amount charged for impairment of investments. We are of the view that this amount should include the impairment loss reclassified from equity on instruments categorised as available-for-sale.
5.	121.52(a)	An entity discloses the amount of exchange differences recognised in profit or loss except for those arising on financial instruments measured at fair value through profit or loss in accordance with

26. Profit for the year¹

20	b. Profit for the year	Group Company				
		Note	2014	2013	2014	2013
	Profit for the year is arrived at after		RM'000	RM'000	RM'000	RM'000
	charging:		11111 000	11111 000	11111 000	11111 000
9Sch1(g)	Auditors' remuneration:					
93C111(q)	- Audit fees					
	KPMG in Malaysia		1,000	800	400	370
	Overseas affiliates of KPMG in		1,000	800	400	370
			1 750	1 250		
	Malaysia		1,750	1,250	-	-
	Other auditors		600	500	-	-
	- Non-audit fees ²		04.0	470	470	400
	KPMG in Malaysia		210	170	170	130
	Local affiliates of KPMG in Malaysia		360	420		-
	Overseas affiliates of KPMG in Malaysia		100	100	100	100
	Other auditors		XXX	XXX	XXX	XXX
9Sch1(f)(i)	Depreciation of property, plant and					
	equipment	3	50,010	51,220	-	-
101.97	Flood related expenses ³	а	4,600	-	-	-
	Impairment loss:					
9Sch1(f)(i)	 Property, plant and equipment 	3	-	11,230	-	-
9Sch1(f)(ii)	- Intangible assets	5	1,160	2,850	-	-
9Sch1(j)	- Trade receivables	31	936	2,332	-	-
9Sch1(f)(iii)	- Other investments ⁴	31	200	-	-	-
121.52(a)	Net foreign exchange loss ⁵		2,510	3,230	480	-
101.104	Personnel expenses (including key					
	management personnel):					
	 Contributions to state plans 		14,680	12,670	106	91
	- Expenses related to defined benefit plans	17	5,400	4,900	-	-
	- Share-based payments	17	4,100	2,500	-	-
	- Wages, salaries and others		186,350	166,590	880	760
117.35(c)	Rental expense in respect of:					
9Sch1(g)(ii)	- Property		4,350	4,470	-	-
9Sch1(g)(iii)	- Plant and equipment		1,250	2,100	-	-
101.34(a)	Loss on disposal of other investments		150	-	-	-
	and after crediting:					
	Amortisation of government grant	18	380	-	-	-
	Dividend income from:					
	Subsidiaries					
9Sch1(c)	- Unquoted shares		-	-	16,560	6,150
	Other investments					
9Sch1(d)(i)	- Quoted shares in Malaysia		2,000	1,850	-	-
9Sch1(d)(iii)	- Unquoted shares		1,600	1,330	-	-
101.34(a), 98(c)	Gain on disposal of property, plant and					
9Sch1(h)	equipment		260	1,000	-	-
9Sch1(e)(ii)	Rental income from property		14,690	8,530	-	-
9Sch1(f)	Reversal of impairment loss:					
	- Intangible assets	5	1,000	-	-	-
	- Property, plant and equipment	3	3,930	-	-	-
	- Trade receivables	31	105	1,256	<u>-</u>	<u>-</u>
	- Other investments		XXX	XXX	XXX	XXX

Note a

101.97

A wholly owned subsidiary incurred expenses amounting to RM4,600,000 due to a flood. The expenses relate to the survey of facilities and the removal of damaged items.

Wonderful Malaysia Berhad and its subsidiaries: Illustrative Financial Statements 2014
 Company No. IXOIXO – X (Incorporated in Malaysia)

Note Reference Explanatory note

1. 101.94 An entity may present reclassification adjustments directly in the statement of profit or loss and other comprehensive income or in the notes. This analysis is based on presentation directly in the statement of profit or loss and comprehensive income.

27. Other comprehensive income

	_		2014			2013	
101.90	Group	Refore	Tax (expense)	Net	Refore	Tax (expense)	Net
		tax	/benefit	of tax	tax	/benefit	of tax
	Items that will not be reclassified	RM'000	RM'000	RM'000	RM'000	RM'000	RM'000
	subsequently to profit or loss						
	Remeasurement of defined benefit						
	liability	900	(180)	720	(200)	50	(150)
	Revaluation of property, plant and						
	equipment on transfer of properties to	0.000	(4.00)	4.000			
	investment properties	2,000	(100)	1,900	(0.00)	-	(4.50)
		2,900	(280)	2,620	(200)	50	(150)
	Share of gains/(losses) of equity-			V/V/			VVV
	accounted associates/joint venture			XXX			XXX
				2,620			(150)
	Items that are or may be reclassified						
	subsequently to profit or loss						
	Cash flow hedge						
	- Gains arising during the year	1,023	-	1,023	-	_	-
	- Reclassification adjustments for	,		•			
	gains included in profit or loss ¹	(170)	-	(170)	-	-	-
	- (Gains)/Losses capitalised to initial						
	carrying amount of hedge items	XXX	XXX	XXX	XXX	XXX	XXX
		853	-	853	-	-	-
	Fair value of available-for-sale financial						
	assets						
	- Gains arising during the year	1,700	-	1,700	860	-	860
	- Reclassification adjustments for						
	gains on disposal included in profit	(4.4.0)		(110)	(450)		(450)
	or loss ¹	(110)	-	(110)	(450)	-	(450)
	 Reclassification adjustments for losses from impairment included 						
	in profit or loss ¹	XXX	XXX	XXX	XXX	XXX	XXX
	in pront or 1033	1,590	-	1,590	410	-	410
	Foreign currency translation differences	1,000		1,000	110		110
	for foreign operations						
	- Gains arising during the year	2,669	-	2,669	2,472	-	2,472
	- Reclassification to profit or loss on						
	disposal of subsidiary ¹	XXX	XXX	XXX	XXX	XXX	XXX
		2,669	-	2,669	2,472	-	2,472
	Hedge of net investment						
	 Losses arising during the year 	(1,234)	-	(1,234)	-	-	-
	- Reclassification adjustments for						
	gains/(losses) included in profit or	1001	1000	\ \ \ \ \ \ \ \ \ \ \ \ \ \ \ \ \ \ \	2007	1000	1006
	loss 1	(1.224)	XXX	(1.224)	XXX	XXX	XXX
		(1,234)	-	(1,234)	2.000	-	2 002
	Chara of going///s	3,878	-	3,878	2,882		2,882
	Share of gains/(losses) of equity-			VVV			VVV
	accounted associates/joint venture			3,878			2,882
				3,070			۷,00۷

4.

133.73

Note Reference Explanatory note

1.	133.2	An entity is required to present earnings per share if its ordinary shares or potential ordinary shares
		are publicly traded, or if it is in the process of issuing ordinary shares or potential ordinary shares in
		public securities markets.

- 2. 133.70(c), (d) Entities are also required to disclose the following, where applicable:

 instruments (including contingently issuable shares) that could potentially dilute basic earnings per share in the future, but were not included in the calculation of diluted earnings per share because they are anti-dilutive for the periods presented.
 a description of ordinary share transactions or potential ordinary share transactions, other than those accounted for in accordance with MFRS 133.64, that occur after the end of the reporting period and that would have changed significantly the number of ordinary shares or potential ordinary shares outstanding at the end of the period if those transactions had occurred before the end of the reporting period.
- 3. When earnings per share calculations reflect changes in the number of shares due to events that happened after the end of the reporting period, an entity discloses that fact.

If an entity discloses, in addition to basic and diluted earnings per share, amounts per share using a

reported component of profit other than profit or loss for the period attributable to ordinary shareholders, such amounts are calculated using the weighted average number of ordinary shares determined in accordance with MFRS 133, *Earnings per Share*.

If a component of profit is used that is not reported as a line item in the statement of profit or loss and other comprehensive income, then an entity presents a reconciliation between the component used and a line item that is reported in the statement of profit or loss and other comprehensive income.

28. Earnings/(Loss) per ordinary share 1, 2, 3

Basic earnings/(loss) per ordinary share

The calculation of basic earnings/(loss) per ordinary share at 31 December 2014 was based on the profit attributable to ordinary shareholders and a weighted average number of ordinary shares outstanding, calculated as follows:

133.70(a) Profit/(Loss) attributable to ordinary shareholders

Group	/	2014	/	/ 2013		
	Continuing operations RM'000	Discontinued operation RM'000	Total RM'000	Continuing Doperations RM'000	Discontinued operation RM'000	Total RM'000
Profit/(Loss) for the year attributable to owners						
of the Company Dividends on non-	63,590	3,790	67,380	57,120	(4,220)	52,900
redeemable preference						
shares	(4,140)	-	(4,140)	(4,140)	-	(4,140)
Profit/(Loss) attributable to ordinary shareholders	59,450	3,790	63,240	52,980	(4,220)	48,760

Group 2014

2013

57.2

(4.6)

52.6

		'000	'000
133.70(b)	Weighted average number of ordinary shares at 31 December	93,571	92,653
		Gı	oup
		201	4 2013
		Sei	n Sen

From continuing operations 63.5

133.68 From discontinued operation 4.1

Basic earnings per ordinary share 67.6

Diluted earnings/(loss) per ordinary share

The calculation of diluted earnings/(loss) per ordinary share at 31 December 2014 was based on profit/(loss) attributable to ordinary shareholders and the weighted average number of ordinary shares outstanding after adjustment for the effects of all dilutive potential ordinary shares, calculated as follows:

133.70(a) Profit/(Loss) attributable to ordinary shareholders (diluted)⁴

Group	/ 2014			//		
	Continuing operations RM'000	Discontinued operation RM'000	Total RM'000	Continuing operations RM'000	Discontinued operation RM'000	Total RM'000
Profit/(Loss) attributable						
to ordinary shareholders						
(basic)	59,450	3,790	63,240	52,980	(4,220)	48,760
Interest expense on						
convertible notes, net						
of tax	622	-	622	-	-	_
Profit/(Loss) attributable						
to ordinary						
shareholders (diluted)	60,072	3,790	63,862	52,980	(4,220)	48,760

1.	133.41	Potential ordinary shares are treated as being dilutive only when their conversion to ordinary shares would decrease earnings (increase loss) per share from continuing operations.
	133.58, 60	All financial instruments or other contracts that may result in the issuance of ordinary shares of the reporting entity to the holder of the financial instrument or other contracts, at the option of the issuer or the holder are potential ordinary shares of the entity.
2.	133.45	For the purpose of calculating diluted earnings per share, an entity assumes the exercise of dilutive options and other dilutive potential ordinary shares of the entity. The assumed proceeds from the issue are deemed to have been received at fair value. The difference between the number of ordinary shares issued and the number of shares that would have been issued at their fair value is treated as an issue of ordinary shares for no consideration.
3.	110.13	If the dividends are declared after the end of the reporting period but before the financial statements are authorised for issue, the dividends are not recognised as a liability at the end of the reporting period because no obligation exists at that time.

133.68

Reference Notes to the financial statements

28. Earnings/(Loss) per ordinary share (continued)

133.70(b) Diluted earnings/(loss) per ordinary share (continued)

	2014	2013
	'000	'000
Weighted average number of ordinary shares at 31 December (basic)	93,571	92,653
Effect of conversion of convertible notes ¹	1,700	-
Effect of share options on issue ²	390	360
Weighted average number of ordinary shares at 31 December (diluted)	95,661	93,013

Group

Group

2012

The average market value of the Company's shares for purpose of calculating the dilutive effect of share options was based on quoted market prices for the period during which the options were outstanding.

	2014	2013
	Sen	Sen
From continuing operations	62.8	56.9
From discontinued operation	4.0	(4.5)
Diluted earnings/(loss) per ordinary share	66.8	52.4

101.107 **29. Dividends**³

Dividends recognised by the Company:

		Total	
	Sen per	amount	
	share	RM'000	Date of payment
2014			
Final 2013 preference (non-redeemable			
preference shares)	7.88	4,140	28 February 2014
Final 2013 ordinary	5.85	5,450	28 February 2014
Interim 2014 ordinary	3.00	2,840	28 September 2014
Total amount		12,430	
	_		
2013			
Final 2012 preference (non-redeemable			
preference shares)	7.88	4,140	28 February 2013
Final 2012 ordinary	0.75	690	28 February 2013
Interim 2013 ordinary	0.45	410	9 September 2013
Total amount		5,240	

101.137(a) 110.13 After the end of the reporting period the following dividends were proposed by the Directors. These dividends will be recognised in subsequent financial period upon approval by the owners of the Company.

		Total
	Sen per	amount
	share	RM'000
Final 2014 preference (non-redeemable preference shares)	7.88	4,140
Final 2014 ordinary	9.60	9,070
Total amount		13,210

101.137(b)

Other than the above, there is no cumulative preference dividends not recognised in the current financial year.

170

1.	8.2, 3	An entity is required to present segment information if its securities are publicly traded, or if it is in
		the process of issuing equity or debt securities in public securities markets. Other entities may
		choose to present segment information, but such entities should not describe information as
		segment information unless this information complies fully with MFRS 8, Operating Segments.

- Entities are required to disclose the following about each reportable segment if the specified amounts are included in the measure of profit or loss reviewed by the chief operating decision maker ("CODM"), or are otherwise provided regularly to the CODM, even if not included in that measure of segment profit or loss:

 revenues from external customers;
 revenues from transactions with other operating segments of the same entity;
 interest revenue;
 - interest expense;depreciation and amortisation;
 - material items of income and expense disclosed in accordance with paragraph 97 of MFRS 101,
 Presentation of Financial Statements;
 - the entity's interest in the profit or loss of associates and joint ventures accounted for by the equity method;
 - income tax expense or income; and
 - material non-cash items other than depreciation and amortisation.
- In these illustrative financial statements the packaging segment, which is also a discontinued operation, is presented as an operating segment.
- **4.** 8.23 An entity shall report a measure of total assets and liabilities for each reportable segment only if such amounts are regularly provided to the chief operating decision maker.

30. Operating segments^{1, 2}

8.20-22, A

The Group has five reportable segments, as described below, which are the Group's strategic business units. The strategic business units offer different products and services, and are managed separately because they require different technology and marketing strategies. For each of the strategic business units, the Chief Operating Decision Maker ("CODM") (i.e. the *Group's Chief Executive Officer*) reviews internal management reports at least on a quarterly basis. The following summary describes the operations in each of the Group's reportable segments:

Standard Papers Includes purchasing, manufacturing and distributing pulp and paper.

• Recycled Papers Includes purchasing, recycling and distributing pulp and paper.

Packaging Includes designing and manufacturing packaging materials; this segment was

sold in May 2014 (see note 25).3

Paper Products
 Includes manufacturing and distribution of paper bags, paper boxes,

wallpaper materials and consumable paper products.

• Research and Includes research and development activities.

Development

Other non-reportable segments comprise operations related to construction and rental of investment property. None of these segments met the quantitative thresholds for reporting segments in 2014 and 2013.

There are varying levels of integration between Paper Products reportable segments and the Standard Papers and Recycled Papers reportable segments. This integration includes transfers of raw materials and shared distribution services, respectively. Inter-segment pricing is determined on negotiated basis.

Performance is measured based on segment profit before tax, interest, depreciation and amortisation, as included in the internal management reports that are reviewed by the CODM. Segment profit is used to measure performance as management believes that such information is the most relevant in evaluating the results of certain segments relative to other entities that operate within these industries.

Segment assets⁴

The total of segment asset is measured based on all assets (including goodwill) of a segment, as included in the internal management reports that are reviewed by the CODM. Segment total asset is used to measure the return on assets of each segment.

Segment liabilities⁴

Segment liabilities information is neither included in the internal management reports nor provided regularly to the CODM. Hence, no disclosure is made on segment liability.

Segment capital expenditure

Segment capital expenditure is the total cost incurred during the financial year to acquire property, plant and equipment, and intangible assets other than goodwill.

8 16

8.27(a)

8.20, 23, 25, 27

8.23, 27

8.23

Note	Reference	Explanatory note
1.	8.IG5	Because the Group's reportable segments are based on differences in products and services, no additional disclosures of revenue information about products and services are required, i.e. the disclosures required in MFRS 8.32 with regard to revenue from external customers for each product or service, or each group of similar products and services, are provided already in the overall table on information about reportable segments.
2.	8.23	An entity reports interest revenue separately from interest expense for each reportable segment unless a majority of the segment's revenues are from interest, and the CODM relies primarily on net interest revenue to assess the performance of the segment and to make decisions about resources to be allocated to the segment. In that situation, an entity may report that segment's interest revenue net of interest expense, and disclose that it has done so.

30. Operating segments (continued)

			dard	Recy	cled	Pack	aging	Pap	er	Resear	ch and		
Group		pap	ers	pap	ers	(discon	tinued)	prod	ucts	develo	pment	Total	
		2014	2013	2014	2013	2014	2013	2014	2013	2014	2013	2014	2013
		RM'000	RM'000	RM'000	RM'000	RM'000	RM'000	RM'000	RM'000	RM'000	RM'000	RM'000	RM'000
8.21(b)	Segment profit/(loss)	68,802	74,201	47,868	37,658	(1,620)	(4,660)	27,676	27,869	16,578	12,096	159,304	147,164
	Included in the measure of segment profit/(loss) are:												
8.23(a), 32	Revenue from external customers ¹	337,784	382,004	232,347	198,799	75,430	231,930	287,534	239,480	-	-	933,095	1,052,213
8.23(b)	Inter-segment revenue	10,980	19,897	17,871	13,799	-	-	1,298	1,348	187,989	179,328	218,138	214,372
8.23(i)	Write-down of inventories	(450)	(1,250)	-	-	-	-	-	-	-	-	(450)	(1,250)
8.23(i)	Impairment of property, plant and												
	equipment	-	(11,230)	-	-	-	-	-	-	-	-	-	(11,230)
8.23(i)	Impairment of intangible assets	(1,160)	(2,850)	-	-	-	-	-	-	-	-	(1,160)	(2,850)
8.23(i)	Reversal of impairment of property,												
	plant and equipment	3,930	-	-	-	-	-	-	-	-	-	3,930	-
8.23(i)	Reversal of impairment of												
	intangible assets	1,000	-	-	-	-	-	-	-	-	_	1,000	-
8.23(g)	Share of profit of associates	4,670	5,870	-	-	-	-	-	-	-	-	4,670	5,870
	Not included in the measure of segment profit but provided to CODM												
8.23(e)	Depreciation and amortisation	(11,688)	(12,375)	(13,635)	(14,989)	(2,400)	(7,200)	(14,897)	(11,389)	(7,923)	(7,291)	(50,543)	(53,244)
8.23(d)	Finance costs ²	(7,366)	(6,117)	(4,899)	(3,878)	-	-	(2,892)	(2,873)	-	-	(15,157)	(12,868)
8.23(c)	Finance income ²	3,173	1,787	1,233	1,234	-	-	209	309	2,133	238	6,748	3,568
8.23(h)	Tax expense	XXX	XXX	XXX	XXX	XXX	XXX	XXX	XXX	XXX	XXX	XXX	XXX
8.21(b)	Segment assets	369,505	307,331	209,843	234,982	101,540	11,298	109,372	108,943	80,982	78,987	871,242	741,541
0.21(8)	Included in the measure of segment	000,000	007,001	200,010	201,002	101,010	11,200	100,012	100,010	00,002	70,007	071,212	7 11,011
	=												
0.24(a)	assets are: Investment in associates	20.250	15 500									20.250	15 500
8.24(a)		20,250	15,580	-	-	-	-	-	-	-	-	20,250	15,580
8.24(b)	Additions to non-current assets												
	other than financial instruments	100.677	6.070	20.002	10 500		(2,000)	10.000	1 000	10.000	0.004	164.047	20.215
and deferred tax assets		109,677	6,376	30,983	12,509	-	(2,092)	12,389	1,098	10,998	2,324	164,047	20,215

174

4	0.40	MEDC Organization that information should albert business satisfies and asserting accounts that are
1.	8.16	MFRS 8 requires that information about other business activities and operating segments that are
		not reportable be combined and disclosed in an "all other segments" category separate from other
		reconciling items in the reconciliations required by MFRS 8.28. The sources of the revenue included
		in the "all other segments" category are described. In our view, business activities which do not
		meet the definition of an operating segment (e.g. corporate activities) are not included in the "all
		other segments" category; instead the amounts for these activities are reported in the reconciliation
		of the total reportable segment amounts to the financial statements.

30. Operating segments (continued)

Reconciliations of reportable segment revenues, profit or loss, assets and other material items

		Group		
		2014	2013	
8.28(b)	Profit or loss	RM'000	RM'000	
	Total profit or loss for reportable segments	159,304	147,164	
	Other non-reportable segments ¹	5,896	8,767	
	Components not monitored by CODM	3,655	5,490	
	Elimination of inter-segment profits	(13,088)	(13,338)	
	Loss on discontinued operation	(1,620)	(4,660)	
	Depreciation and amortisation	(50,010)	(51,220)	
	Finance costs	(17,600)	(16,760)	
	Finance income	8,966	4,800	
	Unallocated expenses: ¹			
	Corporate expenses	(2,931)	(2,837)	
	Others	(86)	(96)	
	Consolidated profit before tax and discontinued operations	92,486	77,310	

176	derful Malaysia Berhad and its subsidiaries: Illustrative Financial Statements 2014 pany No. IX0IX0 – X (Incorporated in Malaysia)							
	This page has been left blank intentionally.							

30. Operating segments (continued)

Reconciliations of reportable segment revenues, profit or loss, assets and other material items (continued)

8.28	Group	External revenue RM'000	Depreciation and amortisation RM'000	Finance costs RM'000	Finance income RM'000	Segment assets RM'000	Additions to non-current assets RM'000
		022.005	(EO E42)	/1E 1E7\	6.740	071 040	164.047
	Total reportable segments	933,095	(50,543)	(15,157)	6,748	871,242	164,047
	Other non-reportable segments	80,988	(877)	(1,772)	2,344	89,009	-
	Components not monitored by CODM	67,867	(990)	(1,231)	434	73,594	12,233
	Elimination of inter-segment transactions or balances	-	-	560	(560)	(3,899)	-
	Discontinued operation	(75,430)	2,400	-	-	(101,540)	-
	Consolidated total	1,006,520	(50,010)	(17,600)	8,966	928,406	176,280
8.28		External revenue RM'000	Depreciation and amortisation RM'000	Finance costs RM'000	Finance income RM′000	Segment assets RM'000	Additions to non-current assets RM'000
8.28	2013	revenue RM'000	and amortisation RM'000	costs RM′000	income RM'000	assets RM'000	non-current assets RM'000
8.28	Total reportable segments	revenue RM'000	and amortisation RM'000	costs RM'000 (12,868)	income RM'000 3,568	assets	non-current assets
8.28		revenue RM'000	and amortisation RM'000	costs RM′000	income RM'000	assets RM'000	non-current assets RM'000
8.28	Total reportable segments Other non-reportable segments Components not monitored by CODM	revenue RM'000	and amortisation RM'000	costs RM'000 (12,868) (2,897) (1,233)	income RM'000 3,568 873 597	assets RM'000 741,541	non-current assets RM'000
8.28	Total reportable segments Other non-reportable segments	revenue RM'000 1,052,213 87,987	and amortisation RM'000 (53,244) (3,176)	costs RM'000 (12,868) (2,897)	income RM'000 3,568 873	assets RM'000 741,541 77,659	non-current assets RM'000
8.28	Total reportable segments Other non-reportable segments Components not monitored by CODM	revenue RM'000 1,052,213 87,987	and amortisation RM'000 (53,244) (3,176)	costs RM'000 (12,868) (2,897) (1,233)	income RM'000 3,568 873 597	741,541 77,659 67,687	non-current assets RM'000

Explanatory note

Note

Reference

An entity presents entity-wide disclosures related to the following items regardless of whether the information is used by the Chief Operating Decision Maker in assessing segment performance: products and services geographic areas non-current assets other than financial instruments, deferred tax assets, post-employment benefit assets and rights arising under insurance contracts

This information is provided by both: the entity's country of domicile; and by foreign individual country, if material. In our view, disclosing such information by region, e.g. Europe or Asia, does not meet the requirement to disclose information by individual foreign country, if material. Such information should be disclosed by the individual foreign country, e.g. France, the Netherlands, and Singapore, when material. These disclosures apply to all entities subject to MFRS 8, including entities that have only one reportable segment. However, information required by the entity-wide disclosures need not be repeated if it is included already in the segment disclosures.

2. 8.34, MFRS 8 no longer regards all government-related entities as a single customer by default. MFRS 8 requires exercising judgement to assess whether a government and entities known to the reporting entity to be under the control of that government are considered a single customer. In doing so, it requires the reporting entity to consider the extent of economic integration between those entities.

30. Operating segments (continued) Geographical segments¹

8.33(a), (b)

8.34

The Standard Papers and Recycled Papers segments are managed on a worldwide basis, but operate manufacturing facilities and sales offices in Malaysia (country of domicile), The Netherlands, Germany, and the United States of America.

In presenting information on the basis of geographical segments, segment revenue is based on geographical location of customers. Segment assets are based on the geographical location of the assets. The amounts of non-current assets do not include financial instruments (including investments in associates) and deferred tax assets.

Geographical information

Group		Non-current
2014	Revenue RM'000	assets RM'000
Malaysia	204,750	210,435
The Netherlands	125,551	59,816
Germany	225,678	68,775
United Kingdom	270,290	20,000
The United States of America	202,643	38,071
Other countries	53,038	22,173
Packaging (discontinued)	(75,430)	-
	1,006,520	419,270

	Revenue	assets
2013	RM'000	RM'000
Malaysia	218,290	191,840
The Netherlands	110,450	36,000
Germany	325,877	60,104
The United States of America	203,268	56,910
Other countries	340,405	112,106
Packaging (discontinued)	(231,930)	
	966,360	456,960

Non-current

Major customers²

The following are major customers with revenue equal or more than 10% of the Group's total revenue:

	Kevei	nue	Segment
	2014	2013	
All common control companies of:	RM'000	RM'000	
- Customer A	125,651	115,555	Standard Papers and Recycled Papers
- Customer B	136,715	144,321	Standard Papers and Recycled Papers

financial liabilities measured at amortised cost.

Note Reference Explanatory note

1.		An entity tailors the illustrative notes to reflect its objectives, policies and processes and the exposures to financial risks.
2.	7.8	 An entity discloses the carrying amounts of each of the following categories, as defined in MFRS 139, either in the statement of financial position or in the notes: financial assets at fair value through profit or loss, showing separately (i) those designated as such upon initial recognition and (ii) those classified as held for trading in accordance with MFRS 139; held-to-maturity investments; loans and receivables; available-for-sale financial assets;
		 financial liabilities at fair value through profit or loss, showing separately (i) those designated as such upon initial recognition and (ii) those classified as held for trading in accordance with MFRS 139; and

31. Financial instruments¹

7.6, 8 31.1 Categories of financial instruments²

The table below provides an analysis of financial instruments categorised as follows:

- (a) Loans and receivables ("L&R");
- (b) Fair value through profit or loss ("FVTPL"):
 - Held for trading ("HFT"), or
 - Designated upon initial recognition ("DUIR");
- (c) Available-for-sale financial assets ("AFS");
- (d) Held-to-maturity investments ("HTM"); and
- (e) Financial liabilities measured at amortised cost ("FL").

2014 Financial assets	Carrying amount RM'000	L&R/ (FL) RM'000	FVTPL- HFT RM'000	FVTPL- DUIR RM'000	AFS RM'000	HTM RM'000	Deriva- tives used for hedging RM'000
Group							
Other investments	42,930		5,400	XXX	18,520	19,010	-
Trade and other receivables	133,176	133,176	-	-	-	-	-
Derivative financial assets	2,234	-	1,406	-	-	-	828
Cash and cash equivalents	18,350	18,350	-	-	-	-	-
	196,690	151,526	6,806	- -	18,520	19,010	828
Company							
Trade and other receivables	34,076	34,076	-	-	-	-	-
Cash and cash equivalents	14,980	14,980	-	-	_	_	-
	49,056	49,056	-	-	-	-	-
Financial liabilities Group							
Loans and borrowings	(259,771)	(259,771)	-	-	-	-	-
Trade and other payables Derivative financial	(133,487)	(133,487)	-	-	-	-	-
liabilities	(1,192)	-	(1,192)	-	_	_	-
	(394,450)	(393,258)	(1,192)	-	-	-	-
Company Loans and borrowings	(66,170)	(66,170)	_	_	_	_	-
Trade and other payables	(16,860)	(16,860)	-	_	-	-	_
, ,	(83,030)	(83,030)	-	-	-	-	-
		· · · · · · · · · · · · · · · · · · ·					

Note Reference Explanatory note

1.	7.20(a)	MFRS 7 requires an entity to disclose the net gains and losses arising from the use of financial
		instruments. This can be disclosed either in the statement of profit or loss and other comprehensive
		income or in the notes:
		 (i) financial instruments at fair value through profit or loss, showing separately those on financial instruments designated as such upon initial recognition and those on financial instruments that are held for trading;
		(ii) available-for-sale financial assets, showing separately amount of gain or loss recognised in other comprehensive income and amount reclassified from equity to profit or loss;
		(iii) held-to-maturity investments;
		(iv) loans and receivables; and
		(v) financial liabilities measured at amortised cost.

31. Financial instruments (continued)

31.1 Categories of financial instruments (continued)

2013	Carrying amount	L&R/ (FL)	FVTPL- HFT	FVTPL- DUIR	AFS	нтм
Financial assets	RM'000	RM'000	RM'000	RM'000	RM'000	RM'000
Group						
Other investments	42,319	-	6,179	XXX	17,325	18,815
Trade and other receivables	179,450	179,450	-	-	-	-
Derivative financial assets	3,251	-	3,251	-	-	-
Cash and cash equivalents	18,500	18,500	-	-	-	-
	243,520	197,950	9,430	-	17,325	18,815
Company						
Company Trade and other receivables	22.070	22.070				
	32,870	32,870	-	-	-	-
Cash and cash equivalents	11,490	11,490				
	44,360	44,360				
Financial liabilities Group						
Loans and borrowings	(251,740)	(251,740)	-	_	-	-
Trade and other payables	(228,999)	(228,999)	-	_	-	-
Derivative financial liabilities	(1,751)	-	(1,751)	-	-	-
	(482,490)	(480,739)	(1,751)	-	-	-
Company						
Trade and other payables	(4,320)	(4,320)	-	-	-	-

31.2 Net gains and losses arising from financial instruments¹

		Group		Company	
		2014	2013	2014	2013
	Net gains/(losses) on:	RM'000	RM'000	RM'000	RM'000
	Fair value through profit or loss:				
7.20(a)(i)	- Held for trading	1,120	890	-	-
7.20(a)(i)	- Designated upon initial recognition	XXX	XXX	XXX	XXX
		1,120	890	-	-
	Available-for-sale financial assets:				
7.20(a)(ii)	- recognised in other comprehensive income	1,700	410	-	-
7.20(a)(ii)	 reclassified from equity to profit or loss 	(110)	-	-	-
		1,590	410	-	-
7.20(a)(iii)	Held-to-maturity investments	7,195	3,456	-	-
7.20(a)(iv)	Loans and receivables	1,545	1,211	3,799	1,650
7.20(a)(v)	Financial liabilities measured at amortised cost	(18,835)	(18,643)	(3,911)	<u>-</u> _
		(7,385)	(12,676)	(112)	1,650

Note	Reference	Explanatory note
1.	7.34(a)	MFRS 7 requires the disclosure of risk information in a format based on the information provided internally to key management personnel of the entity (as defined in MFRS 124, <i>Related Party Disclosures</i> , e.g. the entity's board of directors or chief executive officer).
	7.34(c)	An entity discloses concentrations of risk if not apparent from disclosures required by MFRS 7.34(a) and (b).
	7.35, IG20	If the quantitative data at the end of the reporting period are not representative, then an entity provides further information that is representative such as the entity's average exposure to risk during the financial year. For example, if an entity's business is seasonal and the balance of loans and receivables fluctuates materially during the financial year, then a sensitivity analysis based solely on the position at the end of the reporting period would not be representative.
2.	7.36, B2	The disclosures in respect of credit risk apply to each "class" of financial asset, which is not defined in MFRS 7. In determining classes of financial instruments, an entity shall at a minimum distinguish instruments measured at amortised cost from those measured at fair value and treat as a separate class or classes those financial instruments outside the scope of MFRS 7.
3.	7.36(a), B9	The disclosure of maximum exposure to credit risk ignores any collateral held or other credit enhancement, and is usually the gross carrying amount of the financial asset, net of any amounts offset in accordance with MFRS 132, Financial Instruments: Presentation and any impairment losses recognised in accordance with MFRS 139, Financial Instruments: Recognition and Measurement.
4.	7.36(b)	The disclosure of collateral held as security and other credit enhancements, and their financial effect (e.g. a quantification of the extent to which collateral and other credit enhancements mitigate credit risk) in respect of the amount that best represents the maximum exposure to credit risk.
5.	7.B8, IG18-19	The identification of concentrations of risk requires judgement taking into account the circumstances of the entity. For example, concentrations of credit risk may arise from industry sectors, credit rating or other measures of credit quality, geographical distribution or a limited number of individual counterparties. Therefore, the disclosure of risk concentrations includes a description of the shared characteristics.

31. Financial instruments (continued)

31.3 Financial risk management¹

The Group has exposure to the following risks from its use of financial instruments:

- Credit risk
- Liquidity risk
- Market risk

31.4 Credit risk²

7.33(a)

7.31

Credit risk is the risk of a financial loss to the Group if a customer or counterparty to a financial instrument fails to meet its contractual obligations. The Group's exposure to credit risk arises principally from its receivables from customers and investment in debt securities. The Company's exposure to credit risk arises principally from loans and advances to subsidiaries and financial guarantees given to banks for credit facilities granted to subsidiaries.

Receivables

Risk management objectives, policies and processes for managing the risk

7.33(b)

Management has a credit policy in place and the exposure to credit risk is monitored on an ongoing basis. Normally financial guarantees given by banks, shareholders or directors of customers are obtained, and credit evaluations are performed on customers requiring credit over a certain amount.

Exposure to credit risk, credit quality and collateral

7.36(a)

As at the end of the reporting period, the maximum exposure³ to credit risk arising from receivables is represented by the carrying amounts in the statement of financial position.

7.36(c)

Management has taken reasonable steps to ensure that receivables that are neither past due nor impaired are stated at their realisable values. A significant portion of these receivables are regular customers that have been transacting with the Group. The Group uses ageing analysis to monitor the credit quality of the receivables. Any receivables having significant balances past due more than 60 days, which are deemed to have higher credit risk, are monitored individually.

7.36(b)

The Group receives financial guarantees given by banks, shareholders or directors of customers in managing exposure to credit risks. At the end of the reporting period, financial guarantees received by the Group amounted to RM51,258,000 (2013: RM71,553,000) in respect of RM79,668,000 (2013: RM99,670,000) trade receivables. The remaining balance of trade receivables are not secured by any collateral or supported by any other credit enhancements.⁴

7.34(c)

The exposure of credit risk for trade receivables as at the end of the reporting period by geographic region was:⁵

Domestic North America Europe Others

	Group
201	4 2013
RM'00	0 RM'000
42,65	4 39,652
40,00	7 55,121
45,43	78,456
4,58	0 6,121
132,67	6 179,350

Note	Reference	Explanatory note
1.	7.37(a)	An ageing analysis of financial assets that are past due but not impaired as at the end of the reporting period are disclosed for each class of financial asset.
	7.37(b)	An analysis of financial assets that are individually determined to be impaired as at the end of the reporting period, and the factors considered by the entity in determining that the financial asset was impaired, is disclosed for each class of financial asset.
2.	7.16	If an entity recognises an impairment of financial assets resulting from credit losses in a separate account, then the entity discloses a reconciliation of changes in that account during the period for each class of financial asset. In the rare circumstances that an entity does not utilise such an account, then there is no requirement to produce equivalent information.
3.	7.38	When an entity obtains financial or non-financial assets during the period by taking possession of collateral it holds as security or calling on other credit enhancements (e.g. guarantees), and such assets meet the recognition criteria in other standards, an entity discloses for such assets held at reporting date:
		(a) the nature and carrying amount of the assets; and(b) when the assets are not readily convertible into cash, its policies for disposing of such assets or for using them in its operations.
4.		In these illustrative financial statements, the credit quality of other receivables has not been described in view that it is not considered significant to the financial statements.

31. Financial instruments (continued)

31.4 Credit risk (continued)

Receivables (continued)

Impairment losses^{1, 4}

7.37(a)

The Group maintains an ageing analysis in respect of trade receivables only. The ageing of trade receivables as at the end of the reporting period was:

Group 2014	Gross RM'000	Individual impairment RM'000	Collective impairment RM'000	Net RM'000
Not past due	129,461	-	-	129,461
Past due 0-30 days	2,323	_	-	2,323
Past due 31-120 days	4,458	(1,250)	(2,316)	892
Past due more than 120 days	976	(976)	-	-
,	137,218	(2,226)	(2,316)	132,676
2013				
Not past due	174,200	-	-	174,200
Past due 0-30 days	5,502	(520)	(2,231)	2,751
Past due 31-120 days	5,539	(800)	(2,340)	2,399
Past due more than 120 days	1,797	(1,797)	-	-
,	187.038	(3.117)	(4.571)	179.350

7.16 The movements in the allowance for impairment losses of trade receivables during the financial year were:²

	Group		
	2014	2013	
	RM'000	RM'000	
At 1 January	7,688	8,187	
Impairment loss recognised	936	2,332	
Impairment loss reversed	(105)	(1,256)	
Impairment loss written off	(3,977)	(1,575)	
At 31 December	4,542	7,688	

Group

7.37(b)

At 31 December 2014, there is a significant individual impairment loss of RM750,000 relating to a customer that was declared bankrupt during the financial year. Although the goods sold to the customer were subject to a retention clause, the Group has no indication that the customer is still in possession of the goods.³

7.B5(d)

The allowance account in respect of trade receivables is used to record impairment losses. Unless the Group is satisfied that recovery of the amount is possible, the amount considered irrecoverable is written off against the receivable directly.

188 Wonderful Malaysia Berhad and its subsidiaries: Illustrative Financial Statements 2014 Company No. IX0IX0 – X (Incorporated in Malaysia) This page has been left blank intentionally.

31. Financial instruments (continued)

31.4 Credit risk (continued)

Investments and other financial assets

Risk management objectives, policies and processes for managing the risk

7.33(b) Investments are allowed only in liquid securities and only with counterparties that have a credit rating equal to or better than the Group. Transactions involving derivative financial instruments are with approved financial institutions.

Exposure to credit risk, credit quality and collateral

7.34(c), 36(a) As at the end of the reporting period, the Group has only invested in domestic securities. The maximum exposure to credit risk is represented by the carrying amounts in the statement of financial position.

In view of the sound credit rating of counterparties, management does not expect any counterparty to fail to meet its obligations except for the impairment loss recognised in respect of quoted debentures below. The Group does not have overdue investments that have not been impaired.

The investments and other financial assets are unsecured.

Impairment losses

7.16, 37(b), 9Sch3(1)(b)

7.33(b)

7.34(c), 36(a)

7.36(c)

7.36(c)

7.36(b)

An impairment loss in respect of unsecured quoted debentures of the Group and the Company of RM200,000 (2013: Nil) was recognised during the financial year owing to significant financial difficulties being experienced by the issuer.

The movements in the allowance for impairment loss during the financial year were:

	Group		
	2014	2013	
	RM'000	RM'000	
At 1 January	-	-	
Impairment loss recognised	200	-	
At 31 December	200	-	

Group

Financial guarantees

Risk management objectives, policies and processes for managing the risk

The Company provides unsecured financial guarantees to banks in respect of banking facilities granted to certain subsidiaries. The Company monitors on an ongoing basis the results of the subsidiaries and repayments made by the subsidiaries.

Exposure to credit risk, credit quality and collateral

The maximum exposure to credit risk amounts to RM87,331,000 (2013: RM82,409,000) representing the outstanding banking facilities of the subsidiaries as at the end of the reporting period.

As at the end of the reporting period, there was no indication that any subsidiary would default on repayment.

The financial guarantees have not been recognised since the fair value on initial recognition was not material.

190 Wonderful Malaysia Berhad and its subsidiaries: Illustrative Financial Statements 2014 Company No. IX0IX0 – X (Incorporated in Malaysia) This page has been left blank intentionally.

31. Financial instruments (continued)

31.4 Credit risk (continued)

Inter-company loans and advances

Risk management objectives, policies and processes for managing the risk

The Company provides unsecured loans and advances to subsidiaries. The Company monitors the results of the subsidiaries regularly.

Exposure to credit risk, credit quality and collateral

7.34(c), 36(a) As at the end of the reporting period, the maximum exposure to credit risk is represented by their carrying amounts in the statement of financial position.

Loans and advances are only provided to subsidiaries which are wholly owned by the Company.

Impairment losses

As at the end of the reporting period, there was no indication that the loans and advances to the subsidiaries are not recoverable. The Company does not specifically monitor the ageing of current advances to the subsidiaries. Nevertheless, these advances have been overdue for less than a year. Non-current loans to subsidiaries are not overdue.

31.5 Liquidity risk

Liquidity risk is the risk that the Group will not be able to meet its financial obligations as they fall due. The Group's exposure to liquidity risk arises principally from its various payables, loans and borrowings.

The Group maintains a level of cash and cash equivalents and bank facilities deemed adequate by the management to ensure, as far as possible, that it will have sufficient liquidity to meet its liabilities when they fall due.

It is not expected that the cash flows included in the maturity analysis could occur significantly earlier, or at significantly different amounts.

7.36(c)

7.33(b)

7.33(a)

7.33(b), 39(c)

7.B10A

statement of financial position.

1. 7.B11 In preparing the maturity analyses required by MFRS 7.39(a) and (b), an entity uses its judgement to determine an appropriate number of time bands. 7.B11C(b) When an entity is committed to make amounts available in instalments, each instalment is allocated to the earliest period in which the entity can be required to pay. 7.B11C(a) When a counterparty has a choice of when an amount is paid, the liability is allocated to the earliest period in which the entity can be required to pay. 7.B11D Contractual cash flows are undiscounted and therefore may not agree with the carrying amounts in the

31. Financial instruments (continued)

31.5 Liquidity risk (continued)

Maturity analysis¹

7.34(a) 9Sch2(1)(n), (3) The table below summarises the maturity profile of the Group's and the Company's financial liabilities as at the end of the reporting period based on undiscounted contractual payments:

2014 Group	Carrying amount RM′000	Contractual interest rate/coupon	Contractual cash flows RM'000	Under 1 year RM′000	1-2 years RM′000	2-5 years RM'000	More than 5 years RM'000
7.39(a) Non-derivative financial liabilities							
Bank loans	70,120	5.0% to 6.0%	79,132	36,750	14,648	18,711	9,023
Bonds – unsecured	95,861	6.5%	126,000	6,500	6,500	113,000	-
Convertible notes – unsecured	46,222	6.5%	63,000	3,250	3,250	56,500	-
Redeemable preference shares	19,948	4.4%	25,280	880	880	2,640	20,880
Finance lease liabilities	19,130	3.5% to 4.0%	26,630	5,350	6,768	4,512	10,000
Other bank facilities – unsecured	5,150	3.5% to 4.5%	5,150	5,150	-	-	-
Bank overdrafts – unsecured	3,340	6.0% to 6.5%	3,340	3,340	-	-	-
Trade and other payables	133,487 393,258		133,487 462,019	133,487 194,707	32,046	195,363	39,903
7.39(b) Derivative financial liabilities Forward exchange contracts (gross settled): Outflow Inflow	(214) 393,044	- 	108,262 (108,476) 461,805	108,262 (108,476) 194,493	- - - 32,046	- - 195,363	- - - 39,903
Company 7.39(a) Non-derivative financial liabilities	· ·	•	<u> </u>	· ·	· -	•	
Convertible notes – unsecured	46,222	6.5%	63,000	3,250	3,250	56,500	-
Redeemable preference shares	19,948	4.4%	25,280	880	880	2,640	20,880
Other payables	16,860	-	16,660	16,660	-	-	-
	83,030		104,940	20,790	4,130	59,140	20,880

194	Wonderful Malaysia Berhad and its subsidiaries: Illustrative Financial Statements 2014 Company No. IX0IX0 – X (Incorporated in Malaysia)		
	This page has been left blank intentionally.		

31. Financial instruments (continued)

31.5 Liquidity risk (continued)

Maturity analysis (continued)

2013 Group	Carrying amount RM′000	Contractual interest rate/coupon	Contractual cash flows RM'000	Under 1 year RM'000	1-2 years RM'000	2-5 years RM′000	More than 5 years RM'000
Non-derivative financial liabilities							
Bank loans	110,930	5.0% to 6.5%	116,478	58,139	23,173	29,601	5,565
Bonds – unsecured	95,000	6.5%	132,500	6,500	6,500	119,500	-
Finance lease liabilities	21,820	3.5% to 4.3%	31,860	15,310	7,720	3,520	5,310
Other bank facilities – unsecured	1,170	3.5% to 4.5%	1,170	1,170	-	-	-
Bank overdrafts – unsecured	2,820	6.0% to 6.5%	2,820	2,820	-	-	-
Trade and other payables	228,999	-	228,999	228,999	-	-	-
Loan from associate	20,000	8.0%	23,200	1,600	21,600		· <u>-</u>
	480,739		537,027	314,538	58,993	152,621	10,875
Derivative financial liabilities Forward exchange contracts (gross settled):							
•	-	-	105,850	105,850	_	_	-
Inflow	(502)	-	(106,352)	(106,352)	-	-	-
	480,237		536,525	314,036	58,993	152,621	10,875
Company Non-derivative financial liabilities Other payables	4,320	-	4,320	4,320	<u>-</u>		
	Group Non-derivative financial liabilities Bank loans Bonds – unsecured Finance lease liabilities Other bank facilities – unsecured Bank overdrafts – unsecured Trade and other payables Loan from associate Derivative financial liabilities Forward exchange contracts (gross settled): Outflow Inflow Company Non-derivative financial liabilities	2013 Group Non-derivative financial liabilities Bank loans Bonds – unsecured Finance lease liabilities Other bank facilities – unsecured Bank overdrafts – unsecured Trade and other payables Loan from associate 20,000 Derivative financial liabilities Forward exchange contracts (gross settled): Outflow Inflow Company Non-derivative financial liabilities Company Non-derivative financial liabilities	Carrying amount Group RM'000 RM'0	2013	Carrying amount RM'000	Carrying amount RM'000 RM'0000 RM'00000 RM'0000 RM'	Carrying amount PM** Carrying amount PM** Contractual cash flows RM'000 R

Note Reference **Explanatory note**1. 7.33 For each type of risks arising from financial instrument, incl

- 7.33 For each type of risks arising from financial instrument, including market risks (namely currency risk, interest rate risk and other price risk), an entity discloses:

 (a) the exposures to the risk and how they arise;
 - (b) its objectives, policies and processes for managing the risk and the methods used to measure the risk; and
 - (c) any changes in (a) and (b) from the previous period.
- The disclosure of quantitative data about exposures to risks arising from financial instruments is based on the information provided internally to key management personnel of the entity (as defined in MFRS 124, Related Party Disclosures), for example the entity's board of directors and chief executive officer.
 - 7.40 MFRS 7 requires a sensitivity analysis of market risks unless the exposure is not material (see MFRS 101 for a discussion of materiality). An entity discloses:
 - (a) a sensitivity analysis for each type of market risk to which the entity is exposed at the end of the reporting period, showing how profit or loss and equity would have been affected by changes in the relevant risk variable that were reasonably possible at the end of the reporting period. The estimation of a reasonably possible change in a relevant risk variable depends on an entity's circumstances:
 - (b) the methods and assumptions used in preparing the sensitivity analysis; and
 - (c) changes from the previous period in the methods and assumptions used, and the reasons for such changes.
 - 7.41 If an entity prepares a sensitivity analysis, such as value-at-risk, that reflects interdependencies between risk variables (e.g. interest rates and exchange rates) and uses it to manage financial risks, it may use that sensitivity analysis in place of the analysis specified in MFRS 7.40. The entity also discloses:
 - (a) an explanation of the method used in preparing such a sensitivity analysis, and of the main parameters and assumptions underlying the data provided; and
 - (b) an explanation of the objective of the method used and of limitations that may result in the information not fully reflecting the fair value of the assets and liabilities involved.
 - 7.42 An entity discloses the fact and reasons when the sensitivity analyses are unrepresentative of a risk inherent in a financial instrument, for example, because the year end exposure does not reflect the exposure during the financial year.

31. Financial instruments (continued)

31.6 Market risk^{1, 2}

Market risk is the risk that changes in market prices, such as foreign exchange rates, interest rates and other prices that will affect the Group's financial position or cash flows.

31.6.1 Currency risk

7.33(a)

The Group is exposed to foreign currency risk on sales, purchases and borrowings that are denominated in a currency other than the respective functional currencies of Group entities. The currencies giving rise to this risk are primarily U.S. Dollar ("USD"), Great Britain Pound ("GBP") and Swiss Franc ("CHF").

7.33(b)

Risk management objectives, policies and processes for managing the risk

The Group hedges at least 70% of its foreign currency denominated trade receivables and trade payables. The Group uses forward exchange contracts to hedge its foreign currency risk. Most of the forward exchange contracts have maturities of less than one year after the end of the reporting period. Where necessary, the forward exchange contracts are rolled over at maturity.

Exposure to foreign currency risk

7.34(a)

The Group's exposure to foreign currency (a currency which is other than the functional currency of the Group entities) risk, based on carrying amounts as at the end of the reporting period was:

	2014			2013		
	$D\epsilon$	enominated i	n	Denominated in		
Group	USD	GBP	CHF	USD	GBP	CHF
	RM'000	RM'000	RM'000	RM'000	RM'000	RM'000
Balances recognised in the						
statement of financial						
position						
Trade receivables	43,650	13,670	-	62,500	17,800	-
Bank loans	(4,470)	(8,450)	(12,600)	(5,210)	(48,550)	(12,570)
Trade payables	(39,800)	(33,470)	-	(102,450)	(26,800)	-
Intra-group balances	XXX	XXX	XXX	XXX	XXX	XXX
	(620)	(28,250)	(12,600)	(45,160)	(57,550)	(12,570)
Forecast transactions						
Forecast sales	77,905	37,900	-	68,945	48,900	-
Forward exchange contract on						
forecast sales	(74,092)	(34,170)	-	(69,270)	(36,580)	-
Forecast purchases	(73,450)	(30,500)	-	(90,660)	(20,990)	-
Forward exchange contract on						
forecast purchases	78,956	29,520	-	81,212	25,140	-
	9,319	2,750	-	(9,773)	16,470	_
Net exposure	8,699	(25,500)	(12,600)	(54,933)	(41,080)	(12,570)

Currency risk sensitivity analysis

Foreign currency risk arises from Group entities which have a Euro functional currency. The exposure to currency risk of Group entities which do not have a Euro functional currency is not material and hence, sensitivity analysis is not presented.

7.40(b)

A 10% (2013: 10%) strengthening of the Euro against the following currencies at the end of the reporting period would have increased (decreased) equity and post-tax profit or loss by the amounts shown below. This analysis is based on foreign currency exchange rate variances that the Group considered to be reasonably possible at the end of the reporting period. The analysis assumes that all other variables, in particular interest rates, remained constant and ignores any impact of forecasted sales and purchases.

7.40(a)

	2014		201	1	
Group	Equity RM'000	Profit or loss RM'000	Equity RM'000	Profit or loss RM'000	
	HIVI 000		HIVI 000		
USD	-	387	-	365	
GBP	-	1,181	-	1,088	
CHF	(120)	-	(112)	<u>-</u>	
	(120)	1,568	(112)	1,453	

Wonderful Malaysia Berhad and its subsidiaries: Illustrative Financial Statements 2014 Company No. IX0IX0 – X (Incorporated in Malaysia)

Note Reference **Explanatory note**

198

1. In these illustrative financial statements, this sensitivity analysis relates to fixed rate instruments classified as available for sale.

Reference

Notes to the financial statements

Financial instruments (continued)

31.6 Market risk (continued)

31.6.1 Currency risk (continued)

Currency risk sensitivity analysis (continued)

A 10% (2013: 10%) weakening of Euro against the above currencies at the end of the reporting period would have had equal but opposite effect on the above currencies to the amounts shown above, on the basis that all other variables remained constant.

31.6.2 Interest rate risk

7.33(a)

The Group's investments in fixed rate debt securities and its fixed rate borrowings are exposed to a risk of change in their fair value due to changes in interest rates. The Group's variable rate borrowings are exposed to a risk of change in cash flows due to changes in interest rates. Investments in equity securities and short term receivables and payables are not significantly exposed to interest rate risk.

7.33(b)

Risk management objectives, policies and processes for managing the risk

The Group adopts a policy of ensuring that between 40% and 60% of its exposure to changes in interest rates on borrowings is on a fixed rate basis. The Group has entered into interest rate swap with a notional contract amount of RM50,000,000 (2013: Nil) in order to achieve an appropriate mix of fixed and floating rate exposure within the Group's policy. At 31 December 2014, the swap matures over the next four years following the maturity of a floating rate bank loan and has a fixed swap rate of 7.5% (see note 31.7.1).

Exposure to interest rate risk

7.34(a)

The interest rate profile of the Group's and the Company's significant interest-bearing financial instruments, based on carrying amounts as at the end of the reporting period was:

	Group		Company	
	2014	2013	2014	2013
Fixed rate instruments	RM'000	RM'000	RM'000	RM'000
Financial assets	36,900	31,180	44,770	31,970
Financial liabilities	(197,981)	(150,370)	(66,170)	-
	(161,081)	(119,190)	(21,400)	31,970
Floating rate instruments				
Financial liabilities	(61,790)	(101,370)	-	

Interest rate risk sensitivity analysis Fair value sensitivity analysis for fixed rate instruments

The Group does not account for any fixed rate financial assets and liabilities at fair value through profit or loss, and the Group does not designate derivatives as hedging instruments under a fair value hedge accounting model. Therefore, a change in interest rates at the end of the reporting period would not affect profit or loss.

A change of 100 basis point in interest rates would have increased or decreased equity by RM15,000 (2013: RM6,000) arising from interest bearing available-for-sale instrument.¹

Cash flow sensitivity analysis for variable rate instruments

7.40(b)

A change of 100 basis points ("bp") in interest rates at the end of the reporting period would have increased/(decreased) equity and post-tax profit or loss by the amounts shown below. This analysis assumes that all other variables, in particular foreign currency rates, remain constant.

		Equ	ity	Profit o	or loss
7.40(a)	Group	100 bp	100 bp	100 bp	100 bp
		increase	decrease	increase	decrease
	2014	RM'000	RM'000	RM'000	RM'000
	Floating rate instruments	-	-	(618)	618
	Interest rate swap	50	(50)	-	-
	Cash flow sensitivity (net)	50	(50)	(618)	618

well as the nature of the risks being hedged.

Note	Reference	Explanatory note
1.	7.22	For each type of hedge, an entity discloses a description of the hedge, a description of the financial
		instruments designated as hedging instruments and their fair values at end of the reporting period as

2.		For cash flow hedges, other than as illustrated, an entity also discloses where applicable:
	7.23(b)	(a) a description of any forecast transactions for which hedge accounting had previously been used,
		but which is no longer expected to occur; and
	7.23(e)	(b) the amount that was removed from equity during the period and included in the initial amount cost
		or other carrying amount of a non-financial asset or non-financial liability whose acquisition or
		incurrence was a hedged highly probable forecast transaction.

		incurrence was a hedged highly probable forecast transaction.
3.	7.22, 24	For a fair value hedge, an entity discloses:
		(a) a description of the hedge;
		(b) a description of the financial instrument designated as hedging instrument and its fair value at the
		end of the reporting period;
		(c) the nature of the risk being hedged;
		(d) gain or loss on the hedging instrument;
		(e) gain or loss on the hedged item attributable to the hedge risk;
		(f) the ineffectiveness recognised in profit or loss that arises from cash flow hedges; and
		(g) the ineffectiveness recognised in profit or loss that arises from hedges of net investments in
		foreign operations.

- 31. Financial instruments (continued)
- 31.6 Market risk (continued)
- 31.6.2 Interest rate risk (continued)

Cash flow sensitivity analysis for variable rate instruments (continued)

	•	Equ	Profit or loss		
7.40(a)	Group	100 bp	100 bp	100 bp	100 bp
		increase	decrease	increase	decrease
	2013	RM'000	RM'000	RM'000	RM'000
	Floating rate instruments	-	-	(1,014)	1,014
	Interest rate swap	52	(52)	-	-
	Cash flow sensitivity (net)	52	(52)	(1,014)	1,014

31.6.3 Other price risk

Equity price risk arises from the Group's investments in equity securities.

Risk management objectives, policies and processes for managing the risk

Management of the Group monitors the equity investments on a portfolio basis. Material investments within the portfolio are managed on an individual basis and all buy and sell decisions are approved by the Risk Management Committee of the Group.

Equity price risk sensitivity analysis

This analysis assumes that all other variables remain constant and the Group's equity investments moved in correlation with the FTSE Bursa Malaysia KLCI ("FBMKLCI").

A 10% (2013: 10%) strengthening in FBMKLCI at the end of the reporting period would have increased equity by RM1,267,000 (2013: RM980,000) for investments classified as available for sale and post-tax profit or loss by RM540,000 (2013: RM465,000) for investments classified as fair value through profit or loss. A 10% (2013: 10%) weakening in FBMKLCI would have had equal but opposite effect on equity and profit or loss respectively.

31.7 Hedging activities^{1, 3}

31.7.1 Cash flow hedge²

The Group has entered into an interest rate swap to hedge the cash flow risk in relation to the floating interest rate of a bank loan of RM50,000,000 (2013: Nil). The interest rate swap has the same nominal value of RM50,000,000 (2013: Nil) and is settled every six monthly, consistent with the interest repayment schedule of the bond.

The following table indicates the periods in which the cash flows associated with the interest rate swap are expected to occur and affect profit or loss:

		Expected				More
Group	Carrying	cash	Under 1			than 5
	amount	flows	year	1-2 years	2-5 years	years
2014	RM'000	RM'000	RM'000	RM'000	RM'000	RM'000
Interest rate swap	828	1,045	250	262	533	-

During the financial year, a gain of RM1,023,000 was recognised in other comprehensive income and RM170,000 was reclassified from equity to profit or loss as finance income.

Ineffectiveness loss amounting to RM25,000 was recognised in profit or loss during the financial year in respect of the hedge.

31.7.2 Hedge of net investment in a foreign operation

The Group's Swiss Franc denominated secured bank loan has been designated as a hedge of the Group's investment in its subsidiary in Switzerland. The carrying amount of the loan as at the end of the reporting period was RM12,600,000. A foreign exchange loss of RM30,000 was recognised in other comprehensive income which comprises the loss arising from foreign currency risk between Ringgit Malaysia and Swiss Franc that is determined to be effective hedge.

Ineffectiveness loss amounting to RM2,000 was recognised in profit or loss in respect of the hedge.

7.40(a), (b)

7.33(a)

7.33(b)

7.22

7.23(a)

7.22(b) 7.23(c), (d)

7.24(b)

7.22

7.24(c)

202

Note	Reference	Explanatory note
1.	7.25	An entity discloses the fair value of each class of financial assets and financial liabilities in a way that permits it to be compared with the carrying amount.
	7.B2	"Classes" are distinct from "categories" of financial instruments specified in MFRS 139. In determining classes of financial instrument, an entity shall at the minimum distinguish instruments measured at amortised cost from those measured at fair value and treat as a separate class or classes those financial instruments outside the scope of MFRS 7.
2.	13.93(b), 97	For fair value measurements recognised in the statement of financial position and fair values disclosed, an entity discloses the level in the fair value hierarchy into which the fair value measurements are categorised in their entirety.

Reference

Notes to the financial statements

31. Financial instruments (continued)

31.8 Fair value information¹

7.29(a)

The carrying amounts of cash and cash equivalents, short term receivables and payables and short term borrowings reasonably approximate their fair values due to the relatively short term nature of these financial instruments.

7.29(b)

It was not practicable to estimate the fair value of the Group's investment in unquoted shares due to the lack of comparable quoted prices in an active market and the fair value cannot be reliably measured.

7.25, 13.93(a) -(b), 97, 99 The table below analyses financial instruments carried at fair value and those not carried at fair value for which fair value is disclosed, together with their fair values and carrying amounts shown in the statement of financial position.²

2014	Fair value o	of financial ii fair va		carried at	Fair value	of financial in at fair v		ot carried	Total fair value	Carrying amount
Group	Level 1 RM'000	Level 2 RM'000	Level 3 RM'000	Total RM′000	Level 1 RM'000	Level 2 RM'000	Level 3 RM'000	Total RM′000	RM′000	RM′000
Financial assets										
Quoted debentures	3,350	-	-	3,350	19,150	-	-	19,150	22,500	22,360
Quoted shares	18,070	-	-	18,070	-	-	-	-	18,070	18,070
Interest rate swaps	-	-	828	828	-	-	-	-	828	828
Forward exchange contracts	-	1,406	-	1,406	-	-	-	-	1,406	1,406
	21,420	1,406	828	23,654	19,150	-	-	19,150	42,804	42,664
Financial liabilities		_	-							
Forward exchange contracts	-	(1,192)	-	(1,192)	-	-	-	-	(1,192)	(1,192)
Bank loans	-	-	-	-	-	-	(69,130)	(69,130)	(69,130)	(70,120)
Bonds – unsecured	-	-	-	-	-	(95,500)	-	(95,500)	(95,500)	(95,861)
Convertible notes – unsecured	-	-	-	-	-	(45,880)	-	(45,880)	(45,880)	(46,222)
Redeemable preference shares	-	-	-	-	-	-	(19,360)	(19,360)	(19,360)	(19,948)
Finance lease liabilities	-	-	-	-	-	-	(18,280)	(18,280)	(18,280)	(19,130)
	-	(1,192)	-	(1,192)	-	(141,380)	(106,770)	(248,150)	(249,342)	(252,473)
2014										
Company										
Financial assets										
Loans to subsidiaries	-	-	-	-	-	-	30,550	30,550	30,550	31,200
Financial liabilities										
Convertible notes – unsecured	-	-	-	-	-	-	(45,880)	(45,880)	(45,880)	(46,222)
Redeemable preference shares	-	-	-	-	-	-	(19,360)	(19,360)	(19,360)	(19,948)
	-	-	-	-	-	-	(65,240)	(65,240)	(65,240)	(66,170)

204	Wonderful Malaysia Berhad and its subsidiaries: Illustrative Financial Statements 2014 Company No. IX0IX0 – X (Incorporated in Malaysia)
	This page has been left blank intentionally.

- 31. Financial instruments (continued)
- 31.8 Fair value information (continued)

Fair value of financial instruments carried at 2013 fair value		Fair value o	f financial in at fair v		ot carried	Total fair value	Carrying amount			
Group	Level 1 RM'000	Level 2 RM'000	Level 3 RM'000	Total RM′000	Level 1 RM'000	Level 2 RM'000	Level 3 RM'000	Total RM′000	RM′000	RM′000
Financial assets										
Quoted debentures	3,745	-	-	3,745	18,955	-	-	18,955	22,700	22,560
Quoted shares	17,259	-	-	17,259	-	-	-	-	17,259	17,259
Interest rate swaps	-	-	998	998	-	-	-	-	998	998
Forward exchange contracts		2,253		2,253	-			-	2,253	2,253
_	21,004	2,253	998	24,255	18,955	-	-	18,955	43,210	43,070
Financial liabilities										
Forward exchange contracts	-	(1,751)	-	(1,751)	-	-	-	-	(1,751)	(1,751)
Bank loans	-	-	-	-	-	-	(109,800)	(109,800)	(109,800)	(110,930)
Bonds – unsecured	-	-	-	-	-	(94,750)	-	(94,750)	(94,750)	(95,000)
Finance lease liabilities	-	-	-	-	-	-	(20,780)	(20,780)	(20,780)	(21,820)
Loans from associates	-	-	-	-	-	-	(20,500)	(20,500)	(20,500)	(20,000)
_		(1,751)	-	(1,751)	-	(94,750)	(151,080)	(245,830)	(247,581)	(249,501)
2013 Company Financial assets Loans to subsidiaries	-		<u>-</u>		-	-	24,850	24,850	24,850	25,440

206 Wonderful Malaysia Berhad and its subsidiaries: Illustrative Financial Statements 2014 Company No. IX0IX0 – X (Incorporated in Malaysia) This page has been left blank intentionally.

13.93(c), 95

Reference Notes to the financial statements

31. Financial instruments (continued)

31.8 Fair value information (continued)

Level 2 fair value

13.93(d) **Derivatives**

The fair value of forward exchange contracts is estimated by discounting the difference between the contractual forward price and the current forward price for the residual maturity of the contract using a risk-free interest rate (based on government bonds).

Non-derivative financial liabilities

Fair value, which is determined for disclosure purposes, is calculated based on the present value of future principal and interest cash flows, discounted at the market rate of interest at the end of the reporting period. In respect of the liability component of convertible notes, the market rate of interest is determined by reference to similar liabilities that do not have a conversion option.

Transfers between Level 1 and Level 2 fair values

13.93(c) There has been no transfer between Level 1 and Level 2 fair values during the financial year (2013: no transfer in either directions).

On XX September 2014, available-for-sale financial assets with a carrying amount of RMXXX were transferred from Level 1 to Level 2 because quoted prices in the market for such debt securities became no longer regularly available. In order to determine the fair value of such debt securities, the Group used a valuation technique in which all significant inputs were based on observable market data. There has been no transfer from Level 2 to Level 1 in 2014 (2013: no transfer in either directions).

Group

Level 3 fair value

13.93(e) The following table shows a reconciliation of Level 3 fair values:

			44
		2014	2013
	Derivatives used for hedging	RM'000	RM'000
13.93(e)	At 1 January	-	-
13.93(e)(iii)	Purchases	XXX	XXX
13.93(e)(iii)	Settlement	XXX	XXX
13.93(e)(iv)	Transfer into Level 3	XXX	XXX
13.93(e)(iv)	Transfer out of Level 3	XXX	XXX
13.93(e)(i)	Gains and losses recognised in profit or loss		
13.93(e)(i), (f)	Other expenses – Unrealised	(195)	XXX
13.93(e)(i), (f)	Other expenses – Realised	XXX	XXX
		XXX	XXX
13.93(e)(ii)	Gains and losses recognised in other comprehensive income		
13.93(e)(ii)	Cash flow hedge	1,023	XXX
13.93(e)	At 31 December	828	XXX

208

1.	13.93	Most of the MFRS 13 disclosure requirements regarding financial assets and financial liabilities measured at fair value are already required under MFRS 7.
		However, MFRS 13 includes additional disclosure requirements on recurring fair value measurements categorised within Level 3, including a narrative description of the sensitivity of the fair value measurements to changes in unobservable inputs, inter-relationships with another unobservable input and, for financial assets and liabilities, if changing one or more of the unobservable inputs to reflect reasonably possible alternative assumptions would change fair value significantly.
		Contingent consideration is measured at fair value using unobservable inputs (Level 3) on a recurring basis.

31. Financial instruments (continued)

31.8 Fair value information (continued)

Level 3 fair value (continued)

13.93(d), (h), 99

13.93(h)(ii)

The following table shows the valuation techniques used in the determination of fair values within Level 3, as well as the key unobservable inputs used in the valuation models.

(a) Financial instruments carried at fair value

Description of valuation technique and Type inputs used inputs Derivative The fair value of interest rate swaps is Interest used for based on broker quotes. Those quotes rate (2014: 3 - 8%) hedging are tested for reasonableness by discounting estimated future cash flows based on the terms and maturity of each contract and using market interest rates for a similar instrument at the measurement date.

Significant significant unobservable inputs and fair value measurement

The estimated fair value would increase (decrease) if the interest rate were higher (lower).

Sensitivity analysis¹

	Profit o	r loss	Other comp income, n	
	Increase RM'000	Decrease RM'000	Increase RM'000	Decrease RM'000
2014 Interest rate (1% movement)	56	(52)	-	-
2013 Interest rate (1% movement)	XXX	(XXX)	XXX	(XXX)

(b) Financial instruments not carried at fair value

Type	Description of valuation technique and inputs used
Redeemable preference shares,	Discounted cash flows using a rate based on the current market
bank loans, finance lease	rate of borrowing of the respective Group entities at the
liabilities and loan to subsidiaries	reporting date.

13.93(g) Valuation processes applied by the Group for Level 3 fair value

The Group has an established control framework in respect to the measurement of fair values of financial instruments. This includes a valuation team that has overall responsibility for overseeing all significant fair value measurements, including Level 3 fair values, and reports directly to the Chief Finance Officer. The valuation team regularly reviews significant unobservable inputs and valuation adjustments.

210	Wonderful Malaysia Berhad and its subsidiaries: Illustrative Financial Statements 2014 Company No. IX0IX0 – X (Incorporated in Malaysia)
	This page has been left blank intentionally.

Reference

Notes to the financial statements

31. Financial instruments (continued)

7.13B, 13E, B50

31.9 Master netting or similar agreements

The Group enters into derivative transactions under International Swaps and Derivatives Association ("ISDA") master netting agreements. In general, under such agreements the amounts owed by each counterparty on a single day in respect of all transactions outstanding in the same currency are aggregated into a single net amount that is payable by one party to the other. In certain circumstances – e.g. when a credit event such as a default occurs, all outstanding agreement are terminated, the termination value is assessed and only a single net amount is payable in settlement of all transactions.

The ISDA agreements do not meet the criteria for offsetting in the statement of financial position. This is because the Group currently does not have any legally enforceable right to offset recognised amounts, because the right to offset is enforceable only on the occurrence of future events such as a default on the bank loans or other credit events.

The following table sets out the carrying amounts of recognised financial instruments that are subject to the above agreements.

Carrying

7.13C, B46	Group	Note	amounts of financial instruments in the statement of financial position RM'000	Related financial instruments that are not offset RM'000	Net amount RM'000
	2014				
	Derivative financial assets Interest rate swaps used for hedging Forward exchange contracts held for trading at	12	828	(442)	386
	FVTPL	12	1,406	(750)	656
			2,234	(1,192)	1,042
	Derivative financial liabilities Forward exchange contracts held for trading at FVTPL	12	(1,192)	1,192	-
	2013 Derivative financial assets Interest rate swaps held for trading at FVTPL Forward exchange contracts held for trading at	12	998	(538)	460
	FVTPL	12	2,253	(1,213)	1,040
			3,251	(1,751)	1,500
	Derivative financial liabilities Forward exchange contracts held for trading at FVTPL	12	(1,751)	1,751	

212

Note	Reference	Explanatory note				
1.	101.134	An entity discloses information that enables users of its financial statements to evaluate the entity's objectives, policies and processes for managing capital.				
	101.135	 To comply with the above requirement, an entity discloses the following: (a) qualitative information about its objectives, policies and processes for managing capital, including: (i) a description of what it manages as capital; (ii) when an entity is subject to externally imposed capital requirements, the nature of those requirements and how those requirements are incorporated into the management of capital; and (iii) how it is meeting its objectives for managing capital. (b) summary quantitative data about what it manages as capital. Some entities regard some financial liabilities (e.g. some forms of subordinated debt) as part of capital. Other entities regard capital as excluding some components of equity (e.g. components arising from cash flow hedges). (c) any changes in (a) and (b) from the previous period. (d) whether during the period it complied with any externally imposed capital requirements to which it is subject. (e) when the entity has not complied with such externally imposed capital requirements, the consequences of such non-compliance. The entity bases these disclosures on the information provided internally to key management personnel, e.g. the entity's board of directors or CEO. 				

32. Capital management¹

101.134

The Group's objectives when managing capital is to maintain a strong capital base and safeguard the Group's ability to continue as a going concern, so as to maintain investor, creditor and market confidence and to sustain future development of the business. The Directors monitor and are determined to maintain an optimal debt-to-equity ratio that complies with debt covenants and regulatory requirements.

101.135(a), (b)

During 2014, the Group's strategy, which was unchanged from 2013, was to maintain the debt-to-equity ratio at the lower end range within 0.4:1 to 0.7:1. The debt-to-equity ratios at 31 December 2014 and at 31 December 2013 were as follows:

	Group		
	2014	2013	
	RM'000	RM'000	
Total loans and borrowings (note 16)	259,771	251,740	
Less: Cash and cash equivalents (note 13)	(18,350)	(18,500)	
Net debt	241,421	233,240	
Total equity	408,500	321,342	
Debt-to-equity ratio	0.6	0.7	

101.135(c)

There was no change in the Group's approach to capital management during the financial year.

101.135(e)

The Group is also required to maintain a maximum debt-to-equity ratio of 0.5 to comply with a bank covenant, failing which, the bank may call an event of default. The Group has breached this covenant (see note 16).

214

IC 127.10 If an entity has any arrangement that is in the legal form of a lease but to which lease accounting is not applied because it does not, in substance, involve a lease, then it provides appropriate disclosures in order for users of the financial statements to understand the arrangement and the accounting treatment, including at least the following: the significant terms of the arrangement including its life of the underlying asset and any restrictions on its use, and the transactions that are linked together, including any options; and

- the amount recognised as income in the period and the line item of statement of profit or loss and other comprehensive income in which it is included.
- In a case of an arrangement that is not in the legal form of a lease but to which lease accounting is applied because it contains a lease, payments and other consideration required by such an arrangement are separated into those for the lease and those for other elements, on the basis of their relative fair values. If an entity concludes, in the case of an operating lease, that it is impracticable to separate the payments reliably, then it:
 - treats all payments as future minimum lease payments for disclosure purposes;
 - discloses those payments separately from the minimum lease payments of other arrangements that do not include payments for non-lease elements; and
 - states that the disclosed payments also include payments for non-lease elements in the arrangements.
- In assessing the classification of each element as a finance or operating lease, land and buildings are assessed separately in accordance to MFRS 117.
- 2. 117.35(d)(iii) An entity discloses any restrictions imposed by lease agreements, such as restrictions on dividends, additional debt and further leasing.
- additional debt and further leasing.
- If an entity is a lessor in a finance lease, it discloses:
 a reconciliation between the total gross investment in the lease at the end of reporting period, and the present value of minimum lease payments receivable at the end of the reporting period
 - the total gross investment in the lease and the present value of minimum lease payments receivable at the end of the reporting period grouped as follows: not later than one year; later than one year but no later than five years; and later than five years
 - unearned finance income
 - the unguaranteed residual values accruing to the benefit of the lessor
 - the accumulated allowance for uncollectible minimum lease payments receivable
 - contingent rents recognised as income in the period
 - a general description of the entity's material leasing arrangements.
 - It is also useful to disclose the gross investment less unearned income in new business added during the reporting period, after deducting the relevant amounts for cancelled leases.
 - 117.56(b) An entity also discloses the amount of contingent rents recognised as income during the period.
- 4. 138.122(e), An entity also discloses the amount of contractual commitments for the acquisition of intangible assets, development and for the purchase, construction, development, repairs and maintenance of investment property.
- 5. 12.23(a) An entity discloses commitments that it has relating to its joint venture separately from the amount of other commitments as specified in paragraphs B18-B20 of MFRS 12.

33. Operating leases¹

B N

Leases as lessee

117.35(a) Non-cancellable operating lease rentals are payable as follows:

	Group		
	2014	2013	
	RM'000	RM'000	
Less than one year	4,170	4,350	
Between one and five years	4,190	4,860	
More than five years	17,640	18,050	
	26,000	27,260	

117.35(d)(i), (ii)

The Group leases a number of warehouse and factory facilities under operating leases.² The leases typically run for a period between 15 and 25 years, with an option to renew the lease after that date. Lease payments are increased every five years to reflect current market rentals.

117.35(b)

One of the leased properties has been sublet by the Group. The lease and sub-lease expire in 2017. Sub-lease payments of RM500,000 are expected to be received as at 31 December 2014. The Group has recognised a provision of RM1,600,000 in respect of this lease (see note 19).

117.35(c)

Contingent rent recognised as an expense amounted to RM400,000 (2013: RM300,000). An amount of RM500,000 was recognised as other income in respect of sub-leases (2013: RM500,000).

Leases as lessor³

117.56(a)

The Group leases out its investment properties (see note 4). The future minimum lease receivables under non-cancellable leases are as follows:

	2014	2013
	RM'000	RM'000
Less than one year	14,690	8,530
Between one and five years	38,900	10,500
More than five years	35,500	9,510
	89,090	28,540

Group

Group

34. Capital and other commitments⁴

		2014 RM′000	2013 RM'000
	Capital expenditure commitments		
116.74(c)	Plant and equipment		
9Sch2(1)(t)(iii)	Authorised but not contracted for	20,000	2,000
9Sch2(1)(t)(iii)	Contracted but not provided for	27,720	-
140.75(h)	Investment properties		
9Sch2(1)(t)(iii)	Contracted but not provided for	8,950	400
	Joint venture ⁵		
12.23(a), B18-B20	Share of capital commitment of the joint venture	XXX	XXX

1.	137.91	When it is not practicable to estimate the potential financial effect of a contingent liability or an asset, an entity discloses that fact.
2.	137.92	In extremely rare cases, disclosure of some or all of the information required in respect of contingencies can be expected to seriously prejudice the position of the entity in a dispute with other parties. In such cases only the following is disclosed: • the general nature of the provision • the fact that the required information has not been disclosed • the reason why.
3.	12.23(b)	An entity disclose in accordance with MFRS 137, <i>Provisions, Contingent Liabilities and Contingent Assets</i> , unless the probability of loss is remote, contingent liabilities incurred relating to its interests in joint ventures or associates (including its share of contingent liabilities incurred jointly with other investors with joint control of, or significant influence over, the joint ventures or associates), separately from the amount of other contingent liabilities.
4.	137.89	In the case of a contingent asset, an entity discloses a brief description of its nature and, where practicable, an estimate of its financial effect.
	112.88	An entity discloses any tax-related contingent liabilities and contingent assets in accordance with MFRS 137. Contingent liabilities and contingent assets may arise, for example, from unresolved disputes with the taxation authorities.
	111.45, 118.36	MFRSs 111 and 118 require an entity to disclose any contingent liabilities and contingent assets, including those arising from such items such as warranty costs, claims, penalties or possible losses.

35. Contingencies¹

The Directors are of the opinion that provisions are not required in respect of these matters, as it is not probable that a future sacrifice of economic benefits will be required or the amount is not capable of reliable measurement.

	Teliable measurement.	Group		Company	
		2014 RM'000	2013 RM'000	2014 RM'000	2013 RM′000
101.125, 137.86(a)-					
(c), 9Sch2(1)(t)(i)	Contingent liabilities not considered remote Litigation (unsecured) A subsidiary is defending an action brought by an environmental agency in Europe. While liability is not admitted, if defence against the action is unsuccessful, then fines and legal costs could amount to RM9,500,000. Based on legal advice, the Directors do not expect the outcome of the action to have a material effect on the Group's financial position.				
137.92	In the Directors' opinion, disclosure of any further information about the above matter would be prejudicial to the interests of the Group. ²	9,500	-	-	-
12.23(b), 9Sch2(1)(t)(i)	Joint and several liability ³ (unsecured) Share of joint venture operation's contingent liabilities: - restoration costs	1,000	-	-	-
137.89	Contingent assets ⁴ Litigation A subsidiary is making a claim for down time and loss of profits against a manufacturer for purchases of products. The manufacturer does not agree with the claim and a legal suit has been filed against the manufacturer. The legal suit is currently pending hearing.				
137.92	In the Directors' opinion, disclosure of any further information about the above matter would be prejudicial to the interests of the Group. ²	10,000	-	-	<u>-</u>

218

1. 124.9 A party is related to an entity if any of the following are met:

(a) directly, or indirectly through one or more intermediaries, the party:

- controls, is controlled by, or is under common control with, the entity (this includes parents, subsidiaries and fellow subsidiaries);
- has an interest in the entity that gives it significant influence over the entity; or
- has joint control over the entity;
- (b) the party is an associate of the entity;
- (c) the party is a joint venture in which the entity is a venturer;
- (d) the party is a member of the key management personnel of the entity or its parent;
- (e) the party is a close member of the family of any individual referred in (a) or (d);
- (f) the party is an entity that is controlled, jointly controlled or significantly influenced by, or for which significant voting power in such entity resides with, directly or indirectly, any individual referred to in (d) or (e); or
- (g) the party is a post-employment benefit plan for the benefit of employees of the entity, or of any entity that is a related party of the entity.
- 124.13 If the entity's parent does not produce financial statements available for public use, then the entity discloses the name of the next most senior parent that does so.

Payments by an entity may relate to services provided by the recipients to third parties. If an entity acts as an agent and makes payments to an individual on behalf of another party, then in our view the entity is required to disclose only compensation paid as consideration for services rendered to the entity.

In our view, an entity is required to disclose the portions of transactions with joint ventures or associates that are not eliminated in the consolidated financial statements.

- 2. 124.19 The disclosure required in relation to related parties should be made separately for each for the following categories:
 - (a) the parent;
 - (b) entities with joint control of, or significant influence over, the entity;
 - (c) subsidiaries;
 - (d) associates;
 - (e) joint ventures in which the entity is a venture;
 - (f) key management personnel of the entity or its parent; and
 - (g) other related parties.
- In our view, materiality considerations cannot be used to override the explicit requirements of MFRS 124 for the disclosure of elements of key management personnel compensation.

36. Related parties

Identity of related parties 1, 2

For the purposes of these financial statements, parties are considered to be related to the Group or the Company has the ability, directly or indirectly, to control or jointly control the party or exercise significant influence over the party in making financial and operating decisions, or vice versa, or where the Group or the Company and the party are subject to common control. Related parties may be individuals or other entities.

Related parties also include key management personnel defined as those persons having authority and responsibility for planning, directing and controlling the activities of the Group either directly or indirectly. The key management personnel include all the Directors of the Group, and certain members of senior management of the Group.

The Group has related party relationship with its holding companies, significant investors, subsidiaries, associates and key management personnel.

124.18(a) Significant related party transactions

Related party transactions have been entered into in the normal course of business under normal trade terms. The significant related party transactions of the Group and the Company are shown below. The balances related to the below transactions are shown in notes 10, 16 and 20.

			Gro	oup	Com	pany
			2014	2013	2014	2013
124.19(a), 9Sch1(u)	۸	Immediate holding company	RM'000	RM'000	RM'000	RM'000
93CIT(u)	A.	Sale of goods	5,690	4,280	_	_
		Sale of goods	3,030	4,200		
124.19(c)						
9Sch1(u)	B.	Subsidiaries				
		Interest income on loans	-	-	3,780	3,250
		Management fee income	-	-	390	100
		Share options recharged	-	-	4,100	2,500
124 10/4						
124.19(d), 9Sch1(u)	C.	Associates				
,.,		Sale of goods	28,467	12,250	_	_
		Interest income on loans	, -	1,600	_	_
		Administrative fee income	240	240	-	-
	D.	Key management personnel ³				
9Sch1(o)(i),		Directors				
124.17		- Fees	480	450	360	340
		- Remuneration	1,345	1,200	880	760
		- Other short-term employee benefits	275	150	-	
		Total short-term employee benefits	2,100	1,800	1,240	1,100
		Post-employment benefits	377	252	106	91
		Other long-term benefits	80	70	-	-
		Share-based payments	135	305	-	
			2,692	2,427	1,346	1,191
124.17		Other has a second as a second				
124.17		Other key management personnel	2.700	2 275		
		Short-term employee benefits	3,788	3,275	-	-
		Post-employment benefits	320	280	-	-
		Other long-term benefits Termination benefits	87 110	76	-	-
		Share-based payments	118 385	- 565	-	-
		Share-pased payments	4,698	4,196	-	<u>-</u>
			7,390	6,623	1,346	1,191
			7,590	0,023	1,540	1,131

operations and financial condition.

Other formats are possible.

Note Reference **Explanatory note**

220

A reporting entity is exempt from the disclosure requirements of MFRS 124.18 in relation to related party transactions and outstanding balances, including commitments, with:
(a) a government that has control or joint control of, or significant influence over, the reporting entity; and
(b) another entity that is a related party because the same government has control or joint control of, or significant influence over, both the reporting entity and other entity.
If the reporting entity applies the exemption in MFRS 124.25, it discloses the following about the transactions and related outstanding balances referred to in MFRS 124.25: (a) the name of the government and the nature of its relationship with the reporting entity (i.e.
control, joint control or significant influence); (b) the following information in sufficient detail to enable users of the entity's financial statements to understand the effect of related party transactions on its financial statements:
 the nature and amount of each individually significant transaction; and for other transactions that are collectively, but not individually, significant a qualitative or
quantitative indication of their extent. Types of transactions include those listed in MFRS 124.21.
For the purpose of the examples disclosures, we assume the Group is indirectly controlled by the Government of Malaysia. It is also assumed that in addition to selling to various private sector entities, products are sold to government agencies and departments of Malaysia.

In providing disclosures, entities need to assess the appropriate level of detail so that voluminous disclosures do not mask important information that may affect an assessment of the entity's results of

36. Related parties (continued)

Significant related party transactions (continued)

D. Key management personnel (continued)

Other key management personnel comprise persons other than the Directors of Group entities, having authority and responsibility for planning, directing and controlling the activities of the Group entities either directly or indirectly.

119.151(b)

In addition to their salaries, the Group also provides non-cash benefits to key management personnel, and contributes to a post-employment defined benefit plan on their behalf. In accordance with the terms of the plan, key management personnel retire at age 60 and are entitled to receive annual payments equivalent to 50% of their salary at the date of retirement until the age of 70, at which time their entitlement falls to 25% of their salary at the date of retirement. For salaried key management personnel, the Group also contributes to state plans at the minimum statutory rate.

9Sch1(o)(ii)

The estimated monetary value of Directors' benefit-in-kind is RM867,000 (2013: RM811,000).

Executive officers also participate in the Group's share option programme (see note 17.2).

124.17(d)

Certain executive officers are subject to mutual term of notice of 12 months. Upon resignation at the Group's request, they are entitled to termination benefits up to 24 months gross salary.

E. Government-related entities^{1,2}

124.26(b)(i)

Example 1: Individually significant transaction because of size of transaction

In 2012, a subsidiary entity, Wonder Paper Sdn Bhd, entered into a procurement agreement with the Department of Commerce, such that Wonder Paper Sdn Bhd would act as the sole supplier of recycled paper products to the Department's various agencies for a term of three years from 2013 to 2015, with an agreed bulk discount of 10% compared to list prices that Wonder Paper Sdn Bhd would generally charge on individual orders.

Group		2014	2013
		RM'000	<i>RM'000</i>
Sale of goods	_	XXX	XXX
Group	Note	2014	2013
		RM'000	RM'000
Amount due from Department of Commerce	а	XXX	XXX

Note a

Payable under normal 30 days' credit terms.

124.26(b)(i)

Example 2: Individually significant transaction carried out on 'non-market' terms

On 30 December 2013, the Department of Finance contracted Wonder Paper Sdn Bhd to be the sole designer and supplier of materials for office fit-outs for all of government offices. The contract lasts for a term of five years from 2014 to 2018. Under the agreement, the Department of Finance will reimburse Wonder Paper Sdn Bhd for the cost of each fit-out. However, Wonder Paper Sdn Bhd will not be entitled to earn a margin above cost for this activity.

Group		2014	2013
Sale of goods		RM'000 XXX	<i>RM'000</i> <i>XXX</i>
Care or goods		7001	7001
Group	Note	2014 RM'000	2013 RM'000
Amount due from Department of Finance	а	XXX	XXX

Note a

Payable under normal 30 days' credit terms.

222	Wonderful Malaysia Berhad and its subsidiaries: Illustrative Financial Statements 2014 Company No. IX0IX0 – X (Incorporated in Malaysia)
	This page has been left blank intentionally.

36. Related parties (continued)

E. Government-related entities (continued)

Example 3: Individually significant transaction outside normal day-to-day business operations 124.26(b)(i) Purpose to an approximant dated 1 January 2014 Wooder Paper Sdp Blid and the Department

Pursuant to an agreement dated 1 January 2014, Wonder Paper Sdn Bhd and the Department of Trade and Enterprise agreed to participate and co-operate with a third party consortium in the development, funding and operation of a research and development centre. Wonder Paper Sdn Bhd will also sub-lease a floor in its headquarter building as an administrative office for the joint operation.

	Grot	Group	
	2014	2013	
	RM'000	RM'000	
Capital invested	XXX	XXX	
Rental income	XXX	XXX	

Example 4: Collectively, but not individually, significant transactions

Wonder Paper Sdn Bhd operates in an economic regime dominated by entities directly or indirectly controlled by the Government of Malaysia through its government authorities, agencies, affiliations and other organisations, collectively referred to as government-related entities. Wonder Paper Sdn Bhd has transactions with other government-related entities including but not limited to sales and purchases of goods and ancillary materials, rendering and receiving services, leasing of assets, and use of public utilities.

These transactions are conducted in the ordinary course of Wonder Paper Sdn Bhd's business on terms comparable to those with other entities that are not government-related. Wonder Paper Sdn Bhd has established procurement policies, pricing strategy and approval process for purchases and sales of products and services, which are independent of whether the counterparties are government-related entities or not.

For the financial year ended 31 December 2014, management estimates that the aggregate amount of Wonder Paper Sdn Bhd's significant transactions with other government-related entities are at least 50% of its sales of recycled paper products and between 30% to 40% of its purchase of materials.

124.26(b)(ii)

224

estimated.

if it represents a present obligation arising from a past event and its fair value can be reasonably

Contingent liabilities that are present obligations are recognised in the acquisition accounting because they meet the definition of a liability, even if it is not probable that an outflow of resources will be required to settle the obligation. A possible obligation is not recognised because it is not a liability.

Deferred tax liabilities Provision for legal case⁸

Trade and other payables

Total identifiable net assets

37. Acquisition of subsidiary and non-controlling interests 1, 2, 3

37.1 Acquisition of subsidiary - Papyrus Pty Limited

3.59(a), B64(a)-(d) 3.B64(q) On 31 March 2014, the Group acquired all the shares in Papyrus Pty Limited for RM25,000,000, satisfied in cash. The company manufactures and distributes recycled paper. The acquisition of Papyrus Pty Limited has further expanded the Group's operation into Europe. In the nine months to 31 December 2014, the subsidiary contributed revenue of RM50,290,000 and profit of RM2,080,000. If the acquisition had occurred on 1 January 2014, management estimates that consolidated revenue would have been RM1,089,950,000, and consolidated profit for the financial year would have been RM74,500,000. In determining these amounts, management has assumed that the fair value adjustments, determined provisionally, that arose on the date of acquisition would have been the same if the acquisition had occurred on 1 January 2014.

The following summarises the major classes of consideration transferred, and the recognised amounts of assets acquired and liabilities assumed at the acquisition date:

3.B64(f), 107.40(a)	Fair value of consideration transferred⁴		Group
			2014
			RM'000
107.40(b)	Cash and cash equivalents		25,000
	Contingent consideration ⁵		XXX
	Equity instruments issued (XXX ordinary shares)		XXX
	Replacement shared-based payment awards – value of past service ⁶		XXX
	Settlement of pre-existing relationship ⁶		(XXX)
			25,000
3.B64(i),	Identifiable assets acquired and liabilities assumed		Group
107.40(d)		Note	2014
			RM'000
	Property, plant and equipment	3	19,550
	Intangible assets	5	3,270
	Inventories		3,750
	Trade and other receivables ⁷		3,170
107.40(c)	Cash and cash equivalents		3,750
	Loans and borrowings		(5,000)

3.B64(h)

The trade and other receivables comprise gross contractual amounts due of RM3,320,000 of which RM150,000 was expected to be uncollectible at the acquisition date.

9

19

(790)

(200)

(4,000) 23,500

3.B67(a)(i), (ii)

The following fair values have been determined on a provisional basis:

- the fair value of intangible assets (Papyrus Pty Limited's patents and trademarks) has been determined provisionally pending completion of an independent valuation.
- the fair values of inventories as well as property, plant and equipment are pending completion of certain physical inventory counts and the confirmation of the physical existence and condition of certain property, plant and equipment.
- the amount for legal contingencies are pending finalisation of examination and valuation of the filed cases.

107.40	Net cash outflow arising from acquisition of subsidiary	Group
		2014
		RM'000
107.40(b)	Purchase consideration settled in cash and cash equivalents	(25,000)
107.40(c)	Cash and cash equivalents acquired	3,750
		(21,250)

1.	3.B64(o)	For each business combination in which the acquirer holds less than 100% of the equity interests in the
		acquiree at the acquisition date, the acquirer discloses the amount of the non-controlling interest in the
		acquiree recognised at the acquisition date and the measurement basis for that amount and for each non-
		controlling interest in an acquiree measured at fair value, the valuation techniques and significant inputs used
		to measure that value.

- 2. 3.B64(p) In a business combination that is achieved in stages, the acquirer discloses the acquisition-date fair value of the equity interest in the acquiree held by the acquirer immediately before the acquisition date and the amount of any gain or loss recognised as a result of remeasuring to fair value the equity interest in the acquiree held by the acquirer before the business combination and the line item in the statement of profit or loss and other comprehensive income in which that gain or loss is recognised.
- 3. 3.B64(n) If an acquirer in a business combination makes a bargain purchase, then the acquirer discloses the amount of the gain recognised, the line item in the statement of profit or loss and other comprehensive income in which the gain is presented, and a description of the reasons why the transaction resulted in a gain.
- 4. When non-controlling interests were initially measured at their proportionate interest in the identifiable net assets of a subsidiary, because no goodwill was initially attributed to non-controlling interests, there are different approaches to the determination of the adjustment to non-controlling interests that are acceptable for purchases and sales of non-controlling interests when retaining control. In our view, each of the following approaches is acceptable:
 - Approach 1. Attribute a proportionate amount of all the net assets of the subsidiary including recognised goodwill. This view interprets "interests in the subsidiary" in Appendix B96 of MFRS 10 as related to all net assets, including goodwill, recognised in the parent's consolidated financial statements. Under this approach, recognised goodwill is treated as any other asset.
 - Approach 2. Attribute a proportionate amount of the net assets of the subsidiary; however, in doing so there are two separate asset pools: one asset pool is in respect of the parent's interest (net assets including goodwill) and the other asset pool is in respect of the non-controlling interests (identifiable net assets but no goodwill). Under this approach, a purchase of equity interests from non-controlling shareholders results in adjusting non-controlling interests for the proportionate amount of the non-controlling interests asset pool because the parent is buying a portion of that pool of assets. Conversely, a sale of equity interests to the non-controlling shareholders results in adjusting non-controlling interests for a proportionate amount of the parent's assets-plus-goodwill pool because the parent is selling a portion of that asset pool to the non-controlling interests.
 - Approach 3. Attribute a proportionate amount of only the identifiable net assets of the subsidiary.
 This view interprets "interests in the subsidiary" in Appendix B96 of MFRS 10 as related to
 identifiable assets only since non-controlling interests have been initially recognised only in respect
 of identifiable assets.

Other approaches also may be acceptable depending on the circumstances. An entity should choose an accounting policy, to be applied consistently, to both sales and purchases of equity interests in subsidiaries when control exists before and after the transaction when non-controlling interests are measured initially at their proportionate interest in the identifiable net assets of the acquiree.

37. Acquisition of subsidiary and non-controlling interests (continued)

37.1 Acquisition of subsidiary – Papyrus Pty Limited (continued) Goodwill

Goodwill was recognised as a result of the acquisition as follows:

	2014
	RM'000
Total consideration transferred	25,000
Fair value of identifiable net assets	(23,500)
Non-controlling interests, based on their proportionate interest in the	
recognised amounts of the asset and liabilities of the acquire ¹	XXX
Fair value of existing interest in the acquire ²	XXX
Goodwill ³	1,500

Group

Group 2014

3.B64(e), (k)

3.B64(o), (p)(ii)

The goodwill is attributable mainly to the skills and technical talent of Papyrus Pty Limited's work force, and the synergies expected to be achieved from integrating the company into the Group's existing recycled paper business. None of the goodwill recognised is expected to be deductible for income tax purposes.

3.B64(p)

The remeasurement to fair value of the Group's existing XX% interest in the acquiree resulted in a gain of RMXXX (RMXXX less RMXXX carrying value of equity-accounted investee at acquisition date plus RMXXX of translation reserve transferred to profit or loss), which has been recognised in other income in the statement of profit or loss and other comprehensive income.²

Acquisition-related costs

3.B64(I), (m)

The Group incurred acquisition-related costs of RM2,000,000 related to external legal fees and due diligence costs. The legal fees and due diligence costs have been included in other expenses in the Group's consolidated statement of profit or loss and other comprehensive income.

10.23, B96 37.2 Acquisition of non-controlling interests⁴ - Windmill N. V.

In June 2014, the Group acquired an additional 15% interest in Windmill N. V. for RM200,000 in cash, increasing its ownership from 60% to 75%. The carrying amount of Windmill N. V.'s net assets in the Group's financial statements on the date of the acquisition was RM767,000. The Group recognised a decrease in non-controlling interests of RM115,000 and a decrease in retained earnings of RM85,000.

The following summarises the effect of changes in the equity interest in Windmill N. V. that is attributable to owners of the Company:

	RM'000
Equity interest at 1 January 2014	392
Effect of increase in Company's ownership interest	115
Share of comprehensive income	290
Equity interest at 31 December 2014	797

1. 12.C2B The disclosure requirements related to interests in unconsolidated structured entities may be presented prospectively as from the first annual period for which MFRS 12 is applied.

2. 12.24-31

The disclosure objective in respect of an entity's interests in unconsolidated structured entities is to provide information that helps users of its financial statements:

- to understand the nature and extent of its interests in unconsolidated structured entities; and
- to evaluate the nature of, and changes in, the risks associated with its interests in unconsolidated structured entities.

In order to meet this disclosure objective, MFRS 12 requires extensive qualitative and quantitative disclosures about the nature of an entity's interests and the nature of its risks. In particular, the standard requires certain disclosures if an entity has sponsored an unconsolidated structured entity for which it does not have an interest at the end of the reporting period. An entity discloses additional information that is necessary to meet the disclosure objective.

Determining whether an entity has an 'interest' in another entity that requires disclosures could involve significant judgement.

3. 110.21(b)

If the financial effect of a material non-adjusting event after the reporting period cannot be estimated, an entity discloses that fact.

4. 110.21, 22

For each material category of non-adjusting event after the end of the reporting period, an entity discloses the nature of the event and an estimate of its financial effect or a statement that such an estimate cannot be made. The following are examples of non-adjusting events that may require disclosure:

- a major business combination after the reporting period but before the financial statements are authorised for issue
- disposing of a major subsidiary
- announcing a plan to discontinue an operation
- major purchases of assets, classification of assets as held for sale in accordance with MFRS 5, Noncurrent Assets Held for Sale and Discontinued Operations, other disposals of assets or expropriation of major assets by government
- the destruction of a major production plant by a fire after the reporting period
- announcing, or commencing the implementation of, a major restructuring
- major ordinary share transactions or potential ordinary share transactions after the reporting period
- abnormally large changes after the reporting period in asset prices or foreign exchange rates
- changes in tax rates or tax laws enacted or announced after the reporting period that have a significant effect on current and deferred tax assets and liabilities
- entering into significant commitments or contingent liabilities (e.g. by issuing significant guarantees)
- commencing major litigation arising solely out of events that occurred after the reporting period.

5. 3.59(b), B66

For each business combination effected after the end of the reporting period but before the financial statements are authorised for issue, an entity discloses the information pursuant to the requirements of MFRS 3 to enable users of its financial statements to evaluate the nature and financial effect of each business combination. The disclosure requirements are the same as those required for business combinations effected during the period. If disclosure of any information is impracticable, then an entity discloses this fact and the reasons for it.

38. Interest in joint operation

12.21(a)

The Group has a 50% (2013: 50%) ownership interest in a joint operation, Envelope R & D with Syarikat Beautiful Sdn Bhd. Envelope R & D's principal place of business is in Malaysia. Envelope R & D performs research and development on new paper types and is strategic for the Group's innovation and future growth.

39. Interest in unconsolidated structured entities^{1, 2}

7.42A, 42B, 42E, 42G, 12.29 The Group entered into a factoring arrangement under which it sold certain trade receivables to an unconsolidated structured entity, Compello Trust. On sales of goods, Compello Trust immediately received the face value of the receivable less a premium that covers the cost of financing. The level of the premium is reviewed quarterly. The Group maintains the customer relationship and collects the amount due from customers on behalf of the securitisation vehicle. In the event the customer defaults on the amount owing, the receivable is put back to the company at its face value.

The receivables are not derecognised from the statement of financial position, and the amount received on transfer is recognised as a financial liability (see note XX).

At reporting date, the following balances relate to the Group's involvement with Compello Trust.

Carrying amount of receivables transferred to the securitisation vehicle – included in trade and other receivables (current assets)
Carrying amount of liabilities recognised in connection with receivables transferred to the securitisation vehicle – included in loans and borrowings (current liabilities)
Maximum exposure to loss (carrying amount of receivables transferred)

Gro	•
2014 RM'000	2013 RM'000
XXX	XXX
XXX	XXX
7000	7001
XXX	XXX

The Group concluded that it does not control, and therefore should not consolidate, the securitisation vehicle. The securitisation vehicle acquires the trade receivables of numerous companies in the paper product industry, and issues commercial paper to a variety of investors; the Group does not hold any of the commercial paper. Taken as a whole, the Group does not have power over the relevant activities of the securitisation vehicle.

40. Subsequent event^{3, 4, 5}

110.21(a), (b)

At the end of January 2015, the Group announced its intention to implement a cost-reduction programme and to take further measures to reduce costs. Additionally, to enable the Group to adapt its size to current market conditions, it is intended to reduce the Group's workforce by 400 positions worldwide by the end of 2015, by means of non-replacement whenever possible. The Group expects the restructuring associated with the reduction in workforce to cost the Group between RM600,000 and RM850,000 in 2015.

corrected.

1.	This example is included to illustrate a change in accounting policy and the relevant disclosures in
	accordance with MFRS 108.

2. 101.41 When the entity changes the presentation or classification of items in its financial statements, the entity shall reclassify comparative amounts unless reclassification is impracticable. When the entity reclassifies comparative amounts, the entity shall disclose: the nature of the reclassification; the amount of each item or class of items that is reclassified; and the reason for the reclassification. An entity shall correct material prior period errors retrospectively in the first set of financial statements 108.42 authorised for issue after their discovery by: (a) restating the comparative amounts for the prior period(s) presented in which the error occurred; or (b) if the error occurred before the earliest prior period presented, restating the opening balances of assets, liabilities and equity for the earliest prior period presented. 108.49 An entity shall disclose the following: (a) the nature of the prior period error; (b) for each prior period presented, to the extent practicable, the amount of the correction: for each financial statement line item affected; and (ii) if MFRS 133 applies to the entity, for basic and diluted earnings per share; (c) the amount of the correction at the beginning of the earliest prior period presented; and (d) if retrospective restatement is impracticable for a particular prior period, the circumstances that led to the existence of that condition and a description of how and from when the error has been

Financial statements of subsequent periods need not repeat these disclosures.

41. Significant changes in accounting policies¹

41.1 Accounting for investment property

108.29

On 1 January 2014, the Group changed its accounting policy with respect to the subsequent measurement of investment property from the cost model to the fair value model, with changes in fair value recognised in profit or loss. The Group believes that subsequent measurement using the fair value model provides more relevant information about the financial performance of these assets, assists users to better understand the risks associated with these assets and is consistent with industry practice in relation to such type of assets.

This change in accounting policy was applied retrospectively and had an insignificant impact (less than RMXXX) on earnings per share (2013: positive impact of RMXXX). The following table summarises the transitional adjustments made to the statement of financial position upon implementation of the new accounting policy:

	Group		
	Investment property RM'000	Deferred tax liabilities RM'000	Retained earnings/profit or loss RM'000
Balance as reported at 1 January 2013	XXX	(XXX)	XXX
Effect of revaluation on 1 January 2013	XXX	(XXX)	XXX
Restated balance at 1 January 2013	XXX	(XXX)	XXX
Balance as reported at 31 December 2013	XXX	(XXX)	XXX
Effect of revaluation on 1 January 2013	XXX	(XXX)	XXX
Effect on profit or loss	XXX	(XXX)	XXX
Restated balance at 31 December 2013	XXX	(XXX)	XXX

108.28(f) The effect on the statement of comprehensive income was as follows:

Change in fair value of investment property Decrease in depreciation Increase in income tax expense Effect on profit or loss

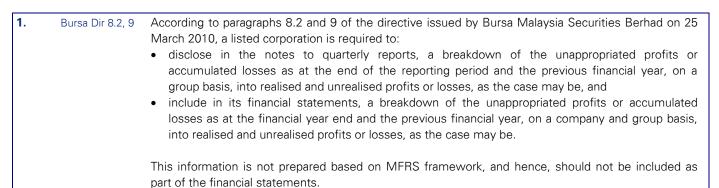
Group					
2014	2013				
RM'000	RM'000				
XXX	XXX				
XXX	XXX				
(XXX)	(XXX)				
XXX	XXX				

42. Comparative figures²

101.41, 108.49 In previous financial years, a non-current loan from an associate was erroneously classified in trade payables. The effects of correction of the error are disclosed below:

	Group				
	31.12.2013		1.1.2013		
	As previously			As previously	
	As restated stated		As restated	stated	
	RM'000	RM'000	RM'000	RM'000	
Trade and other payables	228,999	248,999	235,290	255,290	
Loans and borrowings – non-current	195,060	175,060	254,260	234,260	

The above error does not have any impact on the earnings for ordinary shares of the Group.



Reference

Notes to the financial statements

Bursa Dir 8.2, 9

43. Supplementary financial information on the breakdown of realised and unrealised profits or losses¹

The breakdown of the retained earnings of the Group and of the Company at 31 December, into realised and unrealised profits, pursuant to Paragraphs 2.06 and 2.23 of Bursa Malaysia Main Market Listing Requirements, are as follows:

	Group		Company	
	2014	2013	2014	2013
Total retained earnings of the Company and its subsidiaries	RM′000	RM′000	RM′000	RM′000
- realised	125,780	92,677	30,677	36,495
- unrealised	34,500	32,883	4,053	5,705
	160,280	125,560	34,730	42,200
Total share of retained earnings of associates				
- realised	38,980	36,212	-	-
- unrealised	18,920	12,887	-	-
Total share of retained earnings of joint venture				
- realised	XXX	XXX	-	-
- unrealised	XXX	XXX	-	-
	218,180	174,659	34,730	42,200
Less: Consolidation adjustments	(40,985)	(53,049)	-	-
Total retained earnings	177,195	121,610	34,730	42,200

The determination of realised and unrealised profits is based on the Guidance of Special Matter No.1, Determination of Realised and Unrealised Profits or Losses in the Context of Disclosures Pursuant to Bursa Malaysia Securities Berhad Listing Requirements, issued by the Malaysian Institute of Accountants on 20 December 2010.

Statement by Directors pursuant to Section 169(15) of the Companies Act, 1965

In the opinion of the Directors, the financial statements set out on pages 15 to 231 are drawn up in accordance with Malaysian Financial Reporting Standards, International Financial Reporting Standards and the requirements of Companies Act, 1965 in Malaysia so as to give a true and fair view of the financial position of the Group and of the Company as of 31 December 2014 and of their financial performance and cash flows for the financial year then ended.

In the opinion of the Directors, the information set out in note 43 on page 233 to the financial statements has been compiled in accordance with the Guidance on Special Matter No.1, Determination of Realised and Unrealised Profits or Losses in the Context of Disclosures Pursuant to Bursa Malaysia Securities Berhad Listing Requirements, issued by the Malaysian Institute of Accountants, and presented based on the format prescribed by Bursa Malaysia Securities Berhad

Securities Berhad.

Signed on behalf of the Board of Directors in accordance with a resolution of the Directors:

Γan Sri Dato' Haji Ghazali bin Musa	
Datuk Seri Mokhtar bin Haji Abdul Rah	nim
Kuala Lumpur	
24 February 2015	

Statutory declaration pursuant to Section 169(16) of the Companies Act, 1965

I, Roland Kong Hean Beng, the officer primarily responsible for the financial management of Wonderful Malaysia Berhad, do solemnly and sincerely declare that the financial statements set out on pages 15 to 233 are, to the best of my knowledge and belief, correct and I make this solemn declaration conscientiously believing the same to be true, and by virtue of the provisions of the Statutory Declarations Act, 1960.

Subscribed and solemnly declared by the above named in Kuala Lumpur in the Federal Territory on 24 February 2015.

Kong Hear		

Before me: **Alexander Menendes** (No. W008004) Commissioner for Oaths Kuala Lumpur

Appendix 1

Specimen: Statements of profit or loss (Two-statement approach) For the year ended 31 December 2014

	Group		Company	
	2014	2013	2014	2013
Continuing operations	RM'000	RM'000	RM'000	RM'000
Revenue	XXX	XXX	XXX	XXX
Cost of sales	(XXX)	(XXX)	(XXX)	(XXX)
Gross profit	XXX	XXX	XXX	XXX
Other income	XXX	XXX	XXX	XXX
Distribution expenses	(XXX)	(XXX)	-	-
Administrative expenses	(XXX)	(XXX)	(XXX)	(XXX)
Research and development expenses	(XXX)	(XXX)	(XXX)	(XXX)
Other expenses	(XXX)	(XXX)	(XXX)	(XXX)
Results from operating activities	XXX	XXX	XXX	XXX
Finance income	XXX	XXX	XXX	XXX
Finance costs	(XXX)	(XXX)	(XXX)	-
Net finance (costs)/income	(XXX)	(XXX)	XXX	XXX
Fair valuation gain/(loss) arising from distribution of non- cash assets to owners	XXX		XXX	
Share of profit of equity-accounted associates/joint	<i>\\</i> \\	-		-
venture, net of tax	XXX	XXX	_	_
Profit before tax	XXX	XXX	XXX	XXX
Tax expense	(XXX)	(XXX)	(XXX)	(XXX)
Profit from continuing operations	XXX	XXX	XXX	XXX
Discontinued operation				
Profit/(Loss) from discontinued operation, net of tax	XXX	(XXX)	-	-
Profit for the year	XXX	XXX	XXX	XXX
Profit attributable to:				
Owners of the Company	XXX	XXX	XXX	XXX
Non-controlling interests	XXX	XXX	-	
Profit for the year	XXX	XXX	XXX	XXX
Basic earnings per ordinary share (sen):				
from continuing operations	XX	XX		
from discontinued operation	XX	XX		
	XX	XX		
Diluted earnings per ordinary share (sen):	XX	XX		
from continuing operations	XX	XX		
from discontinued operation	XX	XX		
	XX	XX		

Appendix 1

Specimen: Statements of profit or loss and other comprehensive income (Two-statement approach)

For the year ended 31 December 2014

	Group		Company	
	2014	2013	2014	2013
	RM'000	RM'000	RM'000	RM'000
Profit for the year	XXX	XXX	XXX	XXX
Other comprehensive income, net of tax				
Items that will not be reclassified subsequently to profit or loss				
Remeasurements of defined benefit liability	XXX	(XXX)	-	-
Revaluation of property, plant and equipment upon transfer				
of properties to investment properties	XXX	-	-	-
Share of gain/(loss) of equity-accounted associates/joint				
venture	XXX	XXX	-	_
	XXX	(XXX)	-	_
Items that are or may be reclassified subsequently to profit or loss				
Cash flow hedge	XXX	-	-	_
Fair value of available-for-sale financial assets	XXX	_	_	_
Available-for-sale financial assets – reclassified to profit or				
loss	XXX	-	-	-
Foreign currency translation differences for foreign operations	XXX	XXX		_
Hedge of net investment	(XXX)	///\		
Share of gain/(loss) of equity-accounted associates/joint	(\\\\)	-	-	-
venture	XXX	XXX	_	_
	XXX	XXX	-	_
Other comprehensive income for the year, net of tax	XXX	XXX	-	_
Total comprehensive income for the year	XXX	XXX	XXX	XXX
Total comprehensive income attributable to:				
Owners of the Company	XXX	XXX	XXX	XXX
Non-controlling interests	XXX	XXX	-	_
Total comprehensive income for the year	XXX	XXX	XXX	XXX

Appendix 2

Specimen: Statements of cash flows (Direct method)

For the year ended 31 December 2014

Tor the year ended of December 2014	Group		Company	
	2014	2013	2014	2013
Cash flows from operating activities	RM'000	RM'000	RM'000	RM'000
Cash receipts from customers	XXX	XXX	XXX	XXX
Cash paid to suppliers and employees	(XXX)	(XXX)	(XXX)	(XXX)
Cash generated from operating activities	XXX	XXX	XXX	XXX
Dividends received	_	-	XXX	XXX
Interest paid	(XXX)	(XXX)	(XXX)	(XXX)
Tax paid	(XXX)	(XXX)	(XXX)	(XXX)
Net cash from operating activities	XXX	XXX	XXX	XXX
Cash flows from investing activities				
Acquisition of investment properties	(XXX)	(XXX)	_	_
Acquisition of other investments	(XXX)	(XXX)	_	_
Acquisition of property, plant and equipment	(XXX)	(XXX)	-	_
Acquisition of subsidiary, net of cash and cash equivalents				
acquired	(XXX)	-	(XXX)	_
Dividends received	XXX	XXX	-	_
Interest received	XXX	XXX	XXX	XXX
Loans to subsidiaries	-	-	(XXX)	(XXX)
Proceeds from disposal of investment properties	XXX	XXX	-	-
Proceeds from disposal of other investments	XXX	XXX	-	-
Proceeds from disposal of property, plant and equipment	XXX	XXX	-	
Net cash used in investing activities	(XXX)	(XXX)	(XXX)	(XXX)
Cash flows from financing activities				
Dividends paid to owners of the Company	(XXX)	(XXX)	(XXX)	(XXX)
Proceeds from the issue of convertible notes	XXX	-	XXX	-
Proceeds from the issue of redeemable preference shares	XXX	-	XXX	-
Proceeds from the issue of share capital	XXX	-	XXX	-
Proceeds from sale of treasury shares	XXX	-	XXX	-
Repayment of other borrowings	(XXX)	-	-	-
Repayment of finance lease liabilities	(XXX)	(XXX)	-	-
Repayment of loan from associate	(XXX)	-	-	_
Net cash from/(used in) financing activities	XXX	(XXX)	XXX	(XXX)
Net (decrease)/increase in cash and cash equivalents	(XXX)	(XXX)	XXX	XXX
Effect of exchange rate fluctuations on cash held	XXX	XXX	-	-
Cash and cash equivalents at 1 January	XXX	XXX	XXX	XXX
Cash and cash equivalents at 31 December	XXX	XXX	XXX	XXX

Cash and cash equivalents included in the statements of cash flows comprise the following statement of financial position amounts:

	Group		Company	
	2014	2013	2014	2013
	RM'000	RM'000	RM'000	RM'000
Deposits	XXX	XXX	XXX	XXX
Less: Pledged deposits	(XXX)	(XXX)	(XXX)	(XXX)
	XXX	XXX	XXX	XXX
Cash and bank balances	XXX	XXX	XXX	XXX
Bank overdraft	(XXX)	(XXX)	(XXX)	(XXX)
	XXX	XXX	XXX	XXX

kpmg.com/my

Contact Us

Selangor

Level 10, KPMG Tower No.8, First Avenue, Bandar Utama 47800 Petaling Jaya, Selangor Phone: +60 (3) 7721 3388 Fax: +60 (3) 7721 3399

Penang

Level 18, Hunza Tower 163-E Jalan Kelawei 10250 Penang Phone: +60 (4) 238 2288

Fax: +60 (4) 238 2222

lpoh

C-1-03, 1st Floor No. 2, Persiaran Greentown 3 Greentown Business Centre 30450 Ipoh, Perak Phone: +60 (5) 253 1188 Fax: +60 (5) 255 8818

Melaka

Level 13-1, Jaya 99, Tower B 99, Jalan Tun Sri Lanang 75100 Melaka Phone: +60 (6) 284 8204

Fax: +60 (6) 283 2009

Johor Bahru

Level 14, Menara Ansar 65 Jalan Trus 80000 Johor Bahru, Johor Phone: +60 (7) 224 2870 Fax: +60 (7) 224 8055

Kota Kinabalu

2nd & 3rd Floor, Wisma Gek Poh No. 18, Jalan Haji Saman 88000 Kota Kinabalu, Sabah Phone: +60 (88) 211 811 Fax: +60 (88) 233 686

Labuan

KPMG Labuan Trust Company Limited Lot 4, 2nd Floor Wisma Kishan Singh No. U0229D Jalan Kemajuan 87007 F.T. Labuan

Phone: +60 (87) 415 467, 417 477

Fax: +60 (87) 414 781

Kuching

Level 6, Westmoore House Twin Tower Centre, Rock Road 93200 Kuching, Sarawak Phone: +60 (82) 422 699 Fax: +60 (82) 422 399

Email Us

info@kpmg.com.my

The information contained herein is of a general nature and is not intended to address the circumstances of any particular individual or entity. Although we endeavour to provide accurate and timely information, there can be no guarantee that such information is accurate as of the date it is received or that it will continue to be accurate in the future. No one should act upon such information without appropriate professional advice after a thorough examination of the particular situation.

© 2014 KPMG, a partnership established under Malaysian law and a member firm of the KPMG network of independent member firms affiliated with KPMG International Cooperative ("KPMG International"), a Swiss entity. All rights reserved. Printed in Malaysia.

The KPMG name, logo and "cutting through complexity" are registered trademarks or trademarks of KPMG International.