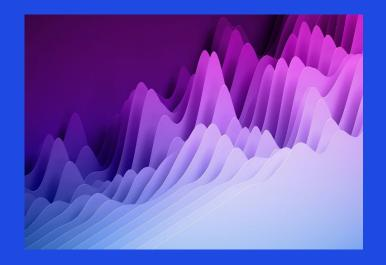


Industrial Distribution

Q3 2023 industry update

October 2023



Selected M&A highlights

- Sep-23 Gryphon Investors Inc acquired AirX Climate Solutions Inc, a distributor of critical products for speciality HVAC markets
- Sep-23 Lone Star acquired ERIKS NV, a distributor of mechanical engineering components
- Sep-23 WT Microelectronics Co Ltd acquired Future Electronics Inc, a distributor of electronic goods
- **Sep-23 Watsco Inc** acquired **Gateway Supply Co Inc**, a distributor of plumbing and HVAC products
- Aug-23 Wilnat Inc acquired Bartlett Controls Inc, a distributor of instrumentation and control products

- Aug-23 Marco Rubber & Plastics LLC acquired American Seal & Packing, a distributor of specialty O-rings, seals, gaskets and vee packing
- Aug-23 Monroe Engineering LLC acquired Electronic Fasteners Inc, a distributor of fasteners for industrial, commercial and mil-spec fastener markets
- Aug-23 Frontenac Company LLC acquired Motion & Control Enterprises LLC, a distributor of industrial motion and control products
- Jul-23 Rubix Group International acquired Tar Csavar-Csapagy, a Hungarian distributor of specialist tools and general maintenance products
- Jul-23 Diploma PIc acquired DICSA, a distributor of fluid power solutions into the European aftermarket

Public company valuations

Industrial, MRO and safety

				EV/Revenue		EV/EBITDA			EV/EBIT			
Company	Country	LFY date	Market Cap (£m)	LFY	LFY+1	LFY+2	LFY	LFY+1	LFY+2	LFY	LFY+1	LFY+2
Applied Industrial Technologies		Jun-23	4,910	1.4x	1.4x	1.3x	12.1x	11.8x	11.2x	13.5x	12.9x	12.2x
Bossard Holding AG	+	Dec-22	1,386	1.6x	1.7x	1.6x	11.8x	12.0x	11.1x	13.3x	14.5x	13.3x
Diploma PLC		Sep-22	4,024	4.2x	3.5x	3.2x	20.2x	16.5x	14.9x	27.2x	18.6x	16.6x
DXP Enterprises, Inc.		Dec-22	479	0.7x	0.6x	0.6x	8.2x	6.0x	5.7x	10.5x	7.2x	6.9x
Fastenal Company		Dec-22	25,582	4.5x	4.3x	4.0x	19.4x	18.7x	17.7x	21.7x	20.8x	19.5x
Flowtech Fluidpower plc		Dec-22	56	0.7x	0.7x	0.6x	8.2x	8.3x	5.9x	10.6x	12.8x	7.9x
Global Industrial Company		Dec-22	1,044	1.2x	1.1x	1.0x	12.6x	14.1x	13.3x	13.0x	14.3x	12.4x
Klöckner & Co SE		Dec-22	591	0.1x	0.2x	0.2x	3.7x	5.3x	4.1x	4.8x	11.2x	8.2x
L'Air Liquide S.A.		Dec-22	72,374	3.2x	3.4x	3.2x	14.1x	12.5x	11.8x	20.8x	18.7x	17.4x
MRC Global Inc.		Dec-22	706	0.5x	0.5x	0.5x	9.9x	6.5x	6.0x	12.6x	8.3x	7.5x
MSC Industrial Direct Co., Inc.		Sep-22	4,508	1.6x	1.5x	1.5x	11.0x	10.3x	10.1x	12.6x	11.8x	11.6x
NOW Inc.		Dec-22	1,038	0.5x	0.5x	0.5x	6.5x	6.0x	5.9x	7.3x	7.8x	7.3x
TAKKT AG		Dec-22	725	0.8x	0.8x	0.7x	10.0x	8.3x	7.7x	11.4x	11.9x	10.7x
Watsco, Inc.		Dec-22	11,297	2.0x	2.0x	1.9x	17.3x	17.0x	16.2x	18.0x	17.5x	16.7x
W.W. Grainger, Inc.		Dec-22	28,347	2.4x	2.2x	2.1x	15.2x	13.3x	12.7x	16.7x	14.5x	13.7x
Min				0.1x	0.2x	0.2x	3.7x	5.3x	4.1x	4.8x	7.2x	6.9x
Median				1.4x	1.4x	1.3x	11.8x	11.8x	11.1x	13.0x	12.9x	12.2x
Mean				1.7x	1.6x	1.5x	12.0x	11.1x	10.3x	14.3x	13.5x	12.1x
Max				4.5x	4.3x	4.0x	20.2x	18.7x	17.7x	27.2x	20.8x	19.5x

Source: S&P Capital IQ as at 30/09/2023 Note: LFY = Last financial year

Public company valuations

Electronics / electrical

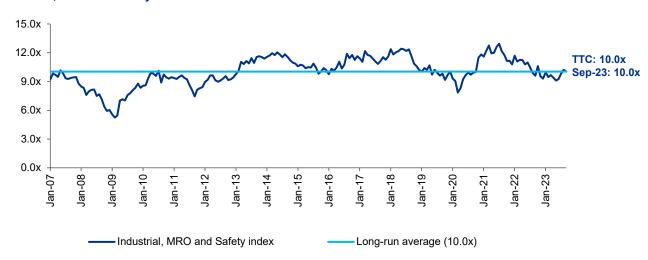
				EV/Revenue			EV/EBITDA			EV/EBIT		
Company	Country	LFY date	Market Cap (£m)	LFY	LFY+1	LFY+2	LFY	LFY+1	LFY+2	LFY	LFY+1	LFY+2
Arrow Electronics, Inc.		Dec-22	5,713	0.3x	0.3x	0.3x	4.8x	6.4x	7.0x	5.3x	7.0x	8.0x
Avnet, Inc.		Jul-23	3,613	0.3x	0.3x	0.3x	5.8x	6.9x	6.7x	6.3x	7.6x	7.1x
Rexel S.A.		Dec-22	5,549	0.5x	0.5x	0.5x	6.9x	6.0x	5.8x	7.2x	7.7x	7.5x
RS Group plc		Mar-23	3,479	1.2x	1.2x	1.1x	8.8x	8.5x	7.8x	9.5x	9.8x	9.0x
WESCO International		Dec-22	6,057	0.6x	0.6x	0.5x	7.8x	7.3x	7.0x	8.5x	8.2x	7.8x
Min				0.3x	0.3x	0.3x	4.8x	6.0x	5.8x	5.3x	7.0x	7.1x
Median				0.5x	0.5x	0.5x	6.9x	6.9x	7.0x	7.2x	7.7x	7.8x
Mean				0.6x	0.6x	0.6x	6.8x	7.0x	6.9x	7.3x	8.1x	7.9x
Max				1.2x	1.2x	1.1x	8.8x	8.5x	7.8x	9.5x	9.8x	9.0x

Source: S&P Capital IQ as at 30/09/2023 Note: LFY = Last financial year

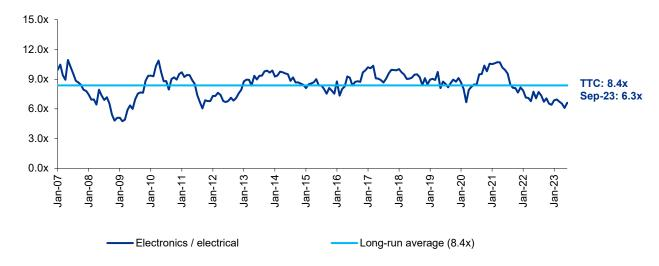
Public company valuations

Through the cycle ('TTC') Enterprise Value / LTM EBITDA multiples

Industrial, MRO and Safety



Electronics / electrical



Source: S&P Capital IQ

Note: The companies used in the public company valuations tables make up the constituents of the TTC analysis

Note: LTM = Last twelve months

Selected M&A transaction history

Date	Target	Country	Target Description	Acquirer	Country	EV (£m)	Reported EV/EBITDA
Sep-23	ERIKS NV		Distributor of industrial parts	Lone Star*		n/a	n/a
Jul-23	DICSA	秦	Distributor of fluid power solutions	Diploma Plc		189	9.0x
Apr-23	Pirtek Europe		Distributor of fluid power products	Franchise Brands plc		200	n/a
Mar-23	Madriferr	*	Specialist distributor of tools and maintenance products	Rubix Group		n/a	n/a
Mar-23	Hydraquip Group		Distributor and manufacturer of mobile hydraulic services	Finning International Inc	[+]	65	14.3x
Oct-22	Ecopac Power		Distributor of power supplies and LED drivers	TTI, Inc		n/a	n/a
Jul-22	Horizon Solutions LLC		Distributor of automation, electrical, industrial, energy and safety products and related services	Rexel USA, Inc		n/a	n/a
Apr-22	R&G Fluid Power		Distributor of a diverse range of industrial, hydraulic and pneumatic products.	Diploma Plc		108	16.1x
Jan-22	Hoskin Scientific	[+]	Value added distributor of essential test & measurement equipment	River Associates Investments*		n/a	n/a
Sep-21	Goodfellow		Distributor of high quality industrial materials	Battery Ventures		n/a	n/a
Mar-21	Incorporatewear		Distributor of workwear	Direct Corporate Clothing		n/a	n/a
Feb-21	Wolseley UK		Distributor of plumbing and heat products for contractors and the construction market	Clayton, Dubilier & Rice, LLC*		308	6.0x
Oct-19	The Fluid Power House	 +	Distributor of hydraulic systems and solutions	Motion Canada	I *I	n/a	n/a
Feb-19	Ahlsell AB	-	Industrial wholesaler of plumbing, heating, electrical, refrigeration and do- it-yourself products	CVC Advisers Ltd*		2,808	11.9x
Mar-19	Sanistal A/S (steel distribution business)	==	Steel distribution business of Sanistal A/S	Tibnor AB	=	53	n/a
Sep-18	Pirtek		Distributor of fluid power products	PNC Riverarch Capital*		n/a	n/a
May-17	Rubix		Distributor of industrial maintenance, repair and overhaul products and services	Advent International*		416	9.8x
Min							6.0x
Mean Max							11.2x 16.1x

Source: Mergermarket and KPMG intelligence * - Private Equity investor

KPMG's global industrial distribution credentials





















Contact us



Surinderpal Matharu

Managing Director
T: +44 (0) 7507 351779
E: surinderpal.matharu@kpmg.co.uk

KPMG UK



Robert White

Managing Director
T: +1 4109 498500
E: riwhite@kpmg.com

KPMG USA



Adam Rathbone
Associate Director
T: +44 (0) 7880 053083
E: adam.rathbone@kpmg.co.uk
KPMG UK



Aaron Shergill
Associate
T: +44 (0) 7825 902750
E: aaron.shergill@kpmg.co.uk
KPMG UK

kpmg.com/uk







The information contained herein is of a general nature and is not intended to address the circumstances of any particular individual or entity. Although we endeavour to provide accurate and timely information, there can be no guarantee that such information is accurate as of the date it is received or that it will continue to be accurate in the future. No one should act on such information without appropriate professional advice after a thorough examination of the particular situation.

© 2023 KPMG LLP, a UK limited liability partnership and a member firm of the KPMG global organisation of independent member firms affiliated with KPMG International Limited, a private English company limited by guarantee. All rights reserved.

The KPMG name and logo are trademarks used under license by the independent member firms of the KPMG global organization