




# The 2023 Global Family Office Compensation Benchmark Report



**KPMG** International

kpmg.com/familyoffice

# Contents



# Foreword

Family Offices, since inception, have struggled with the concept of compensation.

Coined by the family of J.P. Morgan in 1838 and popularized by the Rockefellers some four decades on, the concept of a Family Office has grown in popularity with anywhere from 3,000 to 6,000 estimated to exist across the USA today and global numbers reaching 20,000.

While the number of Family Offices has exponentially increased, the landscape itself has evolved too.

Family Offices have matured and are no longer small and intimate entities managing the extraordinary wealth of individuals and their families. Many have become institutionalized machines equipped with exceptional professionals to match.

Macroeconomic factors including the COVID-19 pandemic, conflict in Eastern Europe and Brexit have also played a part in encouraging Family Offices to consider their organizational structures and while the report goes on to explore the typical governance strategies at play, one thing they are still struggling with is how to remunerate their staff.

A Family Office requires a distinct skill set, incomparable to almost any other working environment. After all, this is an environment where it's more than just work — it's personal and it often makes the decision regarding compensation a product of guesswork and emotion rather than built on research or precedent.

To add to the pressure, most of the professionals that Family Offices search for have backgrounds in

the very benchmarked environment of professional services and investment banking and are accustomed to a consistent and familiar compensation structure.

This report monitors the salaries, career history, and demographic of Family Office employees across the globe. It also identifies Assets Under Management, the asset classes they favor and how their compensation aligns with both. For the first time, the report has delved into succession planning, social mobility, and wealth transfer — looking at how many generations are typically at play within a Family Office, how many locations they operate in and what their governance structures look like. Or perhaps, the lack thereof.

Benchmark reports have been created for bonus structures, Long-Term Incentive Plans (LTIP), and ideal career trajectories into Family Office Leadership. A magnifying lens has been placed on trends specific to major Family Office hubs across the world, focusing on each at a high level and drilling down on Family Office hubs that have risen in popularity such as Singapore, Hong Kong (SAR) China and the UAE.

This report is one of the world's largest dataset on Family Office compensation and with more than 650 single Family Office professionals participating in its creation, KPMG Private Enterprise and Agreus present to you a trusted benchmark for your Family Office Compensation.



**Greg Limb** Global Head Family Office and Private Client and Partner KPMG in the UK




Paul Westall Co-Founder of Agreus



**Tayyab Mohamed** Co-Founder of Agreus

12



# Survey methodology and demographics



**Family Office** professionals ranging from Personal Assistants to Principals partook in an online survey. A further 25 qualitative interviews were conducted with Family Office Chief Executive Officers, Managing Directors, and Leaders in each continent. The results from both the online survey and the qualitative interviews are represented in this benchmark report.

4 The 2023 Global Family Office Compensation Benchmark Report

© 2023 Copyright owned by one or more of the KPMG International entities. KPMG International entities provide no services to clients. All rights reserved.

10

11

12

This data was also referenced against primary data that Agreus has on an internal database, collected over a 13-year period. This includes over

**1,500** Family Offices

Family Offices globally

**Continent split** 

9%

10%

Americas

Australia

Asia

(not covered in this benchmark report)

ROW including Africa, Caribbean, and South America

3,360

Family Office contacts

42%

**7,800** 

registered Family Office candidates

# 625 survey respondents

3

Ο

()

29%

Europe

Middle East

# 25%

of the respondents

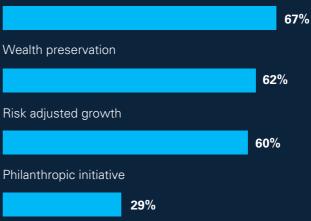
are Family Offices that are embedded into an operating business, the remaining are stand-alone entities





#### **Purpose of Family Office**

Administration of family wealth



.....



ÍnÌ

1

2

3

4


5

6

7

12

13



# Key findings and post-pandemic changes

2022 was all about recovery, retention, and regulation with an objective of building up and giving back. Family Offices began to turn their attention away from the effects of macroeconomic factors and instead looked to review the affairs of the families they serve and put structures and relevant planning in place to protect their wealth in light of potential legislative changes and reputation management.

14

9

10

11

While Family Offices began to think about compensating their staff for the long term, the huge strain on talent that we witnessed in 2022 means that Family Offices will standardize their compensation, embed long term, incentive structures and professionalize their entire approach to recruitment.

To address this issue, UHNW Families are increasingly introducing employee participation schemes like profit sharing, rise in B corps and interest in employee ownership trusts, whereas on the personal side Family Offices are devising professional compensation structures that incentivize excellence and ensure longevity in their new hires. This will see the likes of carried interest, co-investment opportunities and long-term performance bonuses rise in popularity and for the first time, they will not just be offered to C-suite Family Office professionals but instead, anyone deemed critical.

On a global scale, while the world still lives with the effects of external factors such as the pandemic, Brexit and conflict overseas, Family Offices have become accustomed to operating in times of uncertainty and are quite uniformed in their approach. Plan B contingency strategies have become commonplace and so whatever 2023 and beyond throws at Family Offices, they should be able to handle it as they have done before. In KPMG firms' experience, Family Offices tend to pause, reflect, and then take action.

While the coming years could see the introduction of yet another new and exciting asset class, many Family Offices will look to diversify away from risky areas and invest in traditional, safe arenas where track records have already been achieved.

Diversifying does not always mean investing heavily in the likes of cryptocurrency but rather, decentralizing risk by spreading investments across multiple areas with precedents of high return. Crypto like many 'new' asset classes may well continue to play a very small role in Family Office portfolios but it is envisioned this shall fall into the category of fun — a small percentage for Principals to play with either for passion or simple curiosity.

Speaking of recession again and while uncertainty is still in the air, it could be argued that 2023 offers a glimmer of certainty and that is thanks to the knowledge that a recession is likely. The International Monetary Fund<sup>1</sup> had forecast a third of the world's economy to be hit by a recession in 2023 with the US, China and Europe all experiencing a weakening of activity. While the aftershock is yet to be experienced, Family Offices can plan for that outcome and invest cautiously with the aim of ensuring every downfall is considered an opportunity. The Private Equity (PE) space will be a particularly interesting watch as following a decline during COVID-19 and a V-shaped recovery soon after making it the most popular asset class of choice, it is now thought that PE may well benefit from a market correction. Like any other investment decision, Family Offices should approach the rest of 2023 with an educated outlook and that's something only attained by well-structured and highly capable teams.

As a result, several hundred pandemic-billionaires were crowned and countries and territories around the world began to see the potential of hosting these ultrawealthy and professionalized families. This has led to more and more 'Family Office hubs' being added to the list, with each offering something slightly unique to the families they wished to serve. From tax incentives to co-investing opportunities, Dubai, Hong Kong (SAR), China, Singapore, Greece, India and many more international players joined the battle to become a destination of choice for Family Offices. In 2023, Hong Kong (SAR) China had already publicly revisited its Capital Investment Entrant Scheme (CIES) to keep up with an increasingly competitive Singapore and it can only be imagined what else other countries and jurisdictions have up their sleeves to attract international wealth.<sup>2</sup>

It is KPMG and Agreus' view that many Family Offices will not only treat 2023 as an opportunity to completely re-strategize but rather, do things right. By professionalizing family wealth, embedding long-term compensation benchmarks, retaining the right talent, and decentralizing risk, Family Offices can thrive in yet another era of uncertainty.

Finally, the pandemic put Family Offices on a platform. Family Offices showed themselves to be the single-most fluid group of investors and served as the backbone of the global economy. Some Family Offices invested in 'start-ups' to speed up the world's recovery to the virus and very much kept the world running while much of it was forced to stop. 2

3

12

11

<sup>&</sup>lt;sup>1</sup> International Monetary Fund, "World Economic Outlook", January 30, 2023.

<sup>&</sup>lt;sup>2</sup> For the text of the Budget speech (in Mandarin/Chinese and English), and related documentation and videos, see: https://www.budget.gov.hk/2023/eng/index.html.

# Key findings

# Uplift in salary

received an uplift in their salary in 2022

41% received an uplift of 6%-10%

20% received an uplift of more than 15%

**36%** of Family Office professionals received this uplift due to inflation



## Assets under management (AUM)

26% of F con US 6% manage over US

manage over **USD5BN** 

USD251M-500M

of Family Offices most commonly manage



# Hiring **41%**

of Family Offices expanded the size of their teams in **2022** and a further

**40%** plan on hiring in **2023** 



## **Remote working**

74%

8

of Family Offices facilitate working from home

# Gender

21%

of all Family Office professionals identify as female

#### Globally

UK has the highest percentage of **female** CEOs at **37%** 



ĺпÌ

1

2

3

4

5

6

7

9

10

11

12

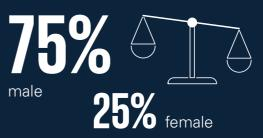
13

14



According to our respondents, Asia's CEOs are **100% male** 

Australia **92%** are male USA **80%** are male Europe it's **77%** Middle East has a



## Generations of wealth being managed

There are most commonly two generations of wealth being managed in Family Offices today (38%)

Just **10%** 

manage the wealth of four or more generations



## Relocating

Of Family Offices that have relocated,

40% came from North or Central America

28% came from Europe and

came from Australia

### **Second office locations**

More **30%** 

of Family Offices have more than one Family Office location



**I TIP** 

The most popular continents for second locations include Europe (**44%**)

# <sup>Just</sup> 23%

of Family Office professionals receive an LTIP of which the most common structure is carried interest (**44%**)



## Bonuses

receive a discretionary bonus



26% receive a formulaic bonus



do not receive any type of performance bonus

can take home more than 100% of their salary but the most commonly awarded bonus is 21%–30% of salary taken home by 20% of professionals

# Cost of running





of AUM to run (37%)

## UBO

Most ultimate beneficial owners oversee the running of the Family Office from a board (**27%**)



## Succession plan

have a succession



plan in place

Size of teams

Most Family Offices have less than

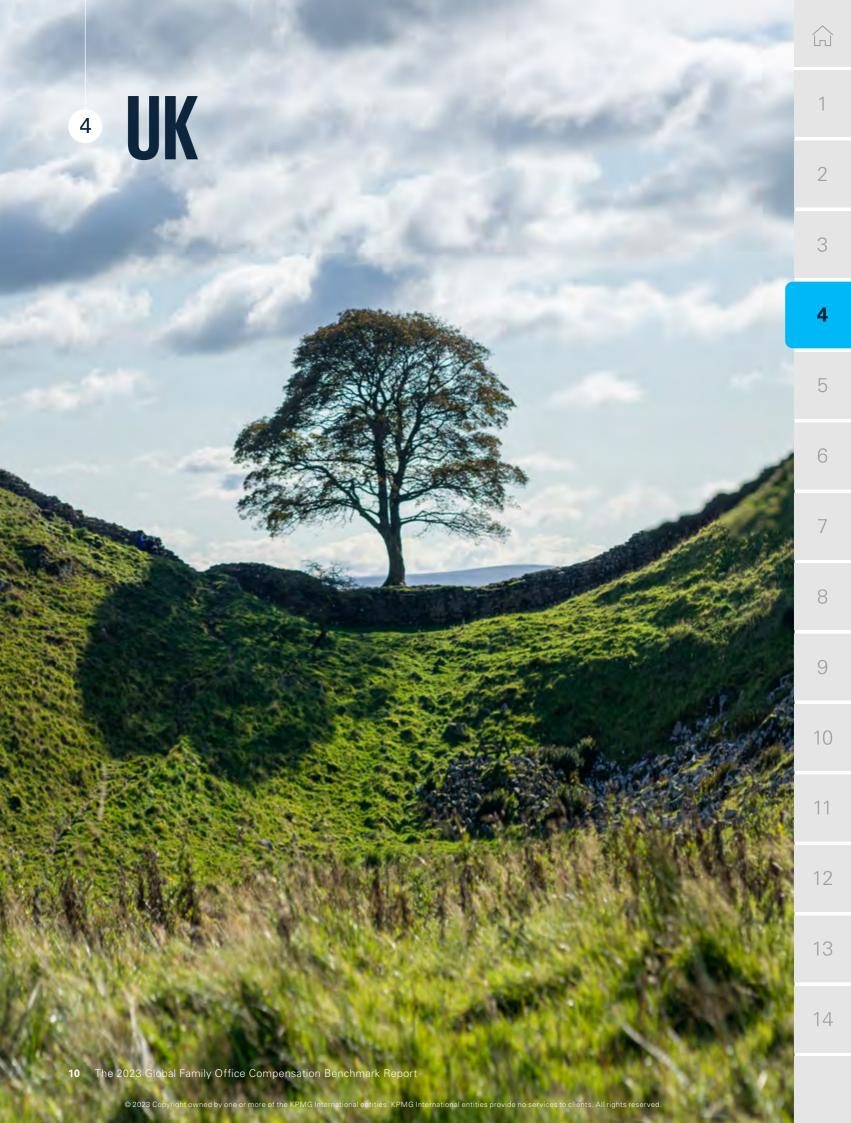
5 employees (31%)

but a quarter have

**20 or** more (**25%**)



14



#### Key findings of Family Office CEO in the UK



male

of CEOs are Family Members in the UK

CEOS

in the UK are most commonly aged between 45 and 49 years old

CEOs in the UK most commonly come from an Investment Management background

32%

**G G G G G G C E O s** in UK Family Offices are university educated



A further 32%

of CEOs in the UK have a master's degree

÷ .

2

3

4

5

6

7

9

10

11

12

13

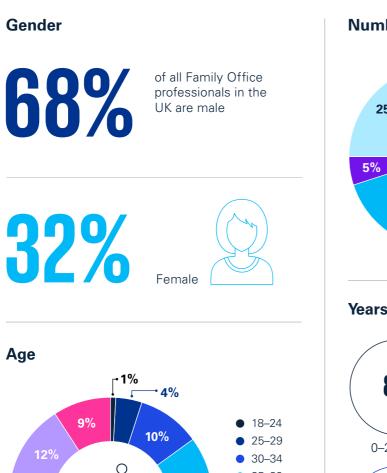
14

Family Office CEOs most commonly take home a salary of

# GBP198,001-264,000

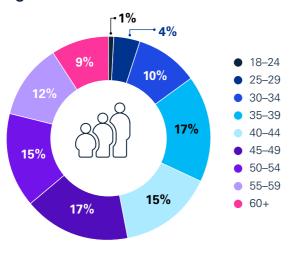
with an additional bonus of 41%-50% of annual salary

GBP — British pounds

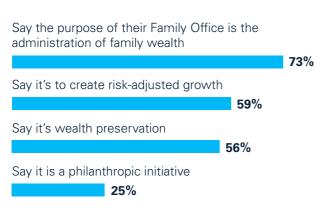


#### Age

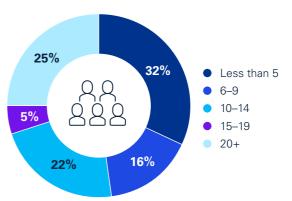
Gender



#### **Purpose of the Family Office**



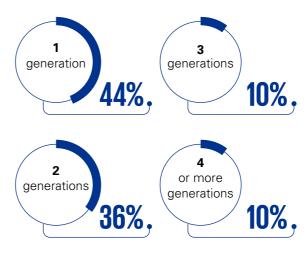
Number of employees

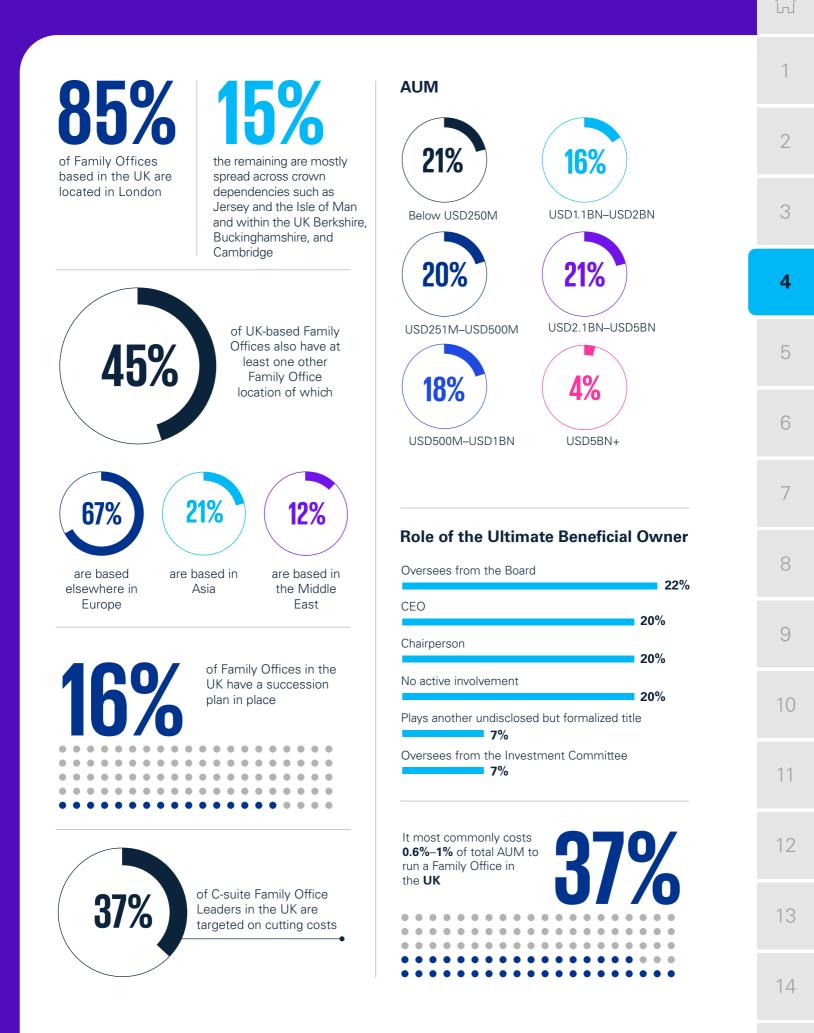






#### Generations of wealth being managed

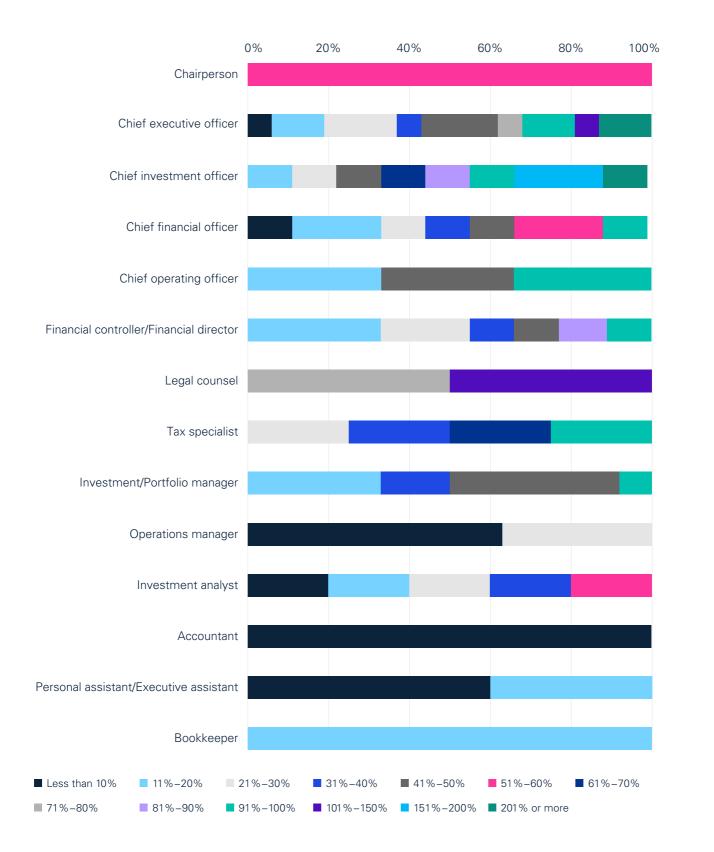




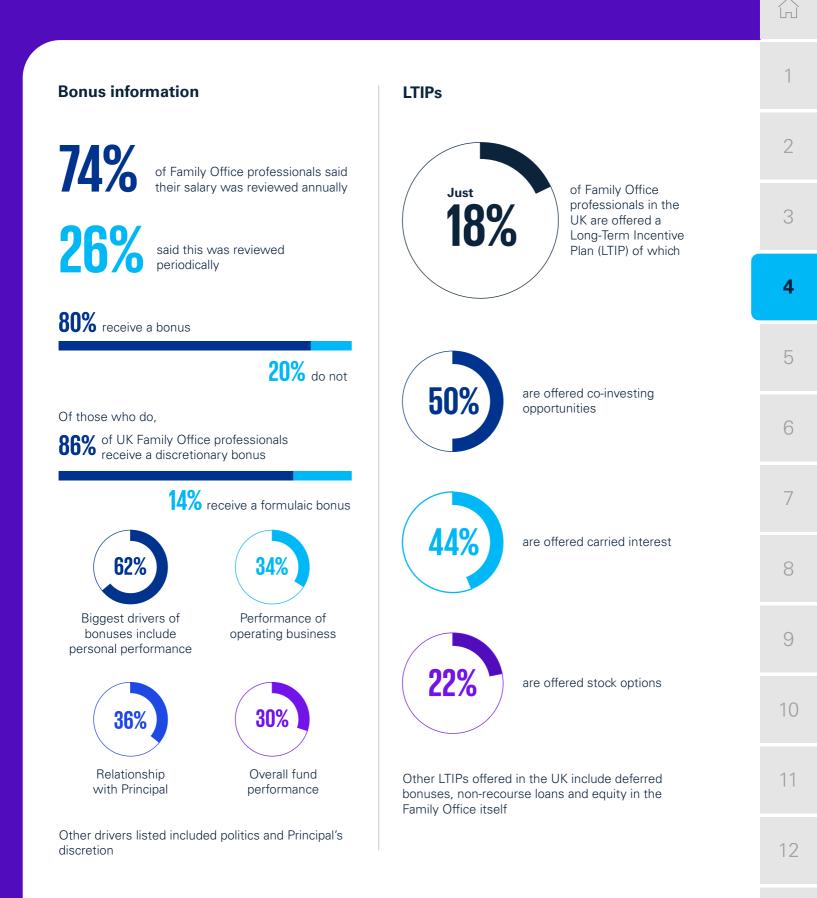
#### Salary

Role	Less than GBP60K	GBP 60K– 72K	GBP 72K– 85K	GBP 85K– 99K	GBP 99K– 132K	GBP 132K– 158K	GBP 158K– 198K	GBP 198K– 264K	GBP 264K– 330K	GBP 330K– 396K	GBP 396K– 500K	GBP 500K– 625K	GBP 1M+
Chairperson	0%	0%	0%	0%	50%	0%	0%	0%	0%	0%	50%	0%	0%
Chief executive officer	0%	0%	5%	5%	5%	9%	18%	23%	0%	9%	14%	5%	9%
Chief investment officer	0%	0%	0%	0%	9%	9%	18%	36%	9%	0%	9%	9%	0%
Chief financial officer	0%	0%	0%	0%	20%	30%	0%	50%	0%	0%	0%	0%	0%
Chief operating officer	0%	0%	0%	14%	29%	29%	14%	14%	0%	0%	0%	0%	0%
Financial controller/ Financial director	0%	20%	20%	10%	30%	0%	20%	0%	0%	0%	0%	0%	0%
Legal counsel	0%	0%	0%	0%	0%	0%	0%	0%	100%	0%	0%	0%	0%
Tax specialist	0%	0%	0%	0%	0%	50%	50%	0%	0%	0%	0%	0%	0%
Investment/ Portfolio manager	0%	8%	0%	23%	23%	15%	23%	8%	0%	0%	0%	0%	0%
Operations manager	22%	34%	22%	11%	0%	11%	0%	0%	0%	0%	0%	0%	0%
Investment analyst	0%	<b>40%</b>	20%	0%	40%	0%	0%	0%	0%	0%	0%	0%	0%
Accountant	100%	0%	0%	0%	0%	0%	0%	0%	0%	0%	0%	0%	0%
Personal assistant/ Executive assistant	<b>50%</b>	17%	17%	0%	17%	0%	0%	0%	0%	0%	0%	0%	0%
Bookkeeper	50%	<b>50%</b>	0%	0%	0%	0%	0%	0%	0%	0%	0%	0%	0%

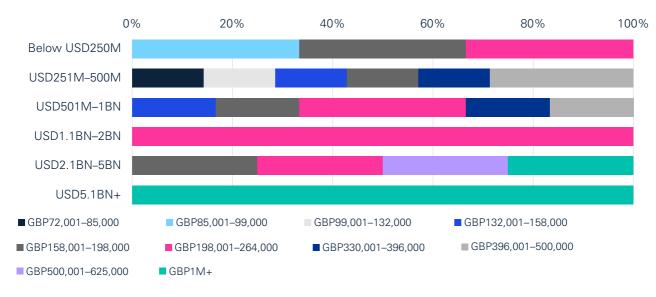
**Bonus** 



G

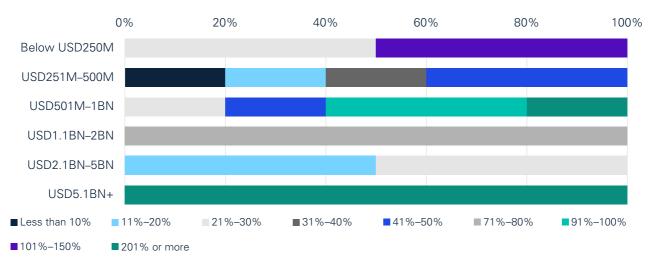


#### **CEO** compensation against AUM



#### **Basic Salary**

#### % of salary awarded as bonus

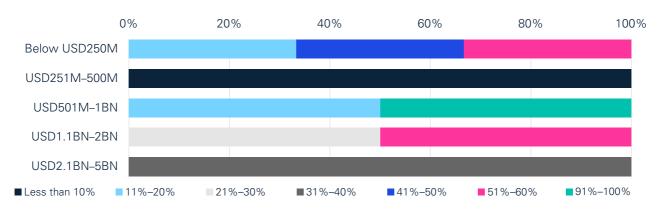


#### 

#### **CFO compensation against AUM**

#### 

#### % of salary awarded as bonus



#### **Basic Salary**

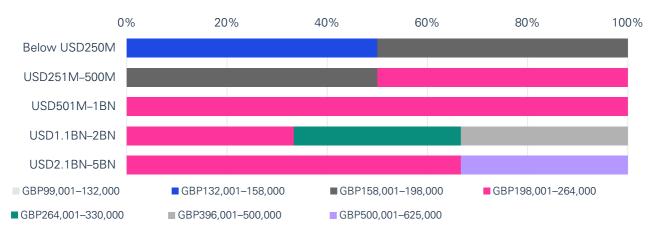
18 The 2023 Global Family Office Compensation Benchmark Report

© 2023 Copyright owned by one or more of the KPMG International entities. KPMG International entities provide no services to clients. All rights reserved.

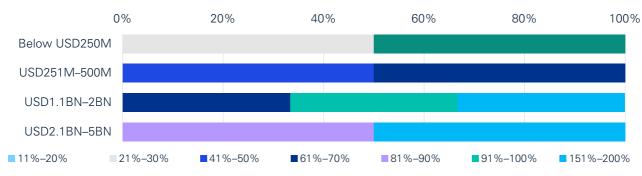
G

#### **CIO compensation against AUM**

#### **Basic Salary**



#### % of salary awarded as bonus

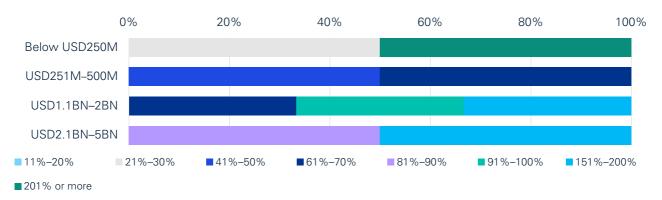


■ 201% or more

#### **COO compensation against AUM**

#### 0% 20% 40% 60% 80% 100% Below USD250M USD501M-1BN USD1.1BN-2BN USD2.1BN-5BN USD5.1BN+ GBP85,001-99,000 GBP99,001-132,000 GBP132,001-158,000 ■ GBP158,001-198,000 GBP198,001-264,000

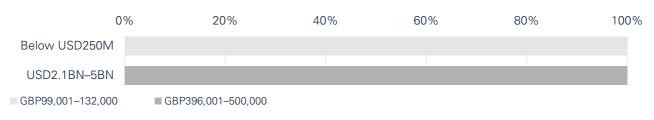
#### % of salary awarded as bonus



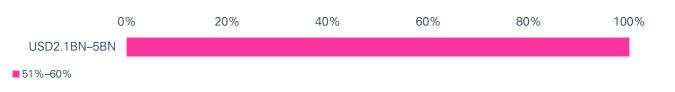
#### **Chair compensation against AUM**

#### **Basic Salary**

**Basic Salary** 



#### % of salary awarded as bonus



#### **Benefits**

Are offered private health care 77% Are offered life insurance 44% Are offered a travel allowance 10% Are offered a company car 9% Are offered a gym membership 7% Are offered paid-for accommodation 4% Are offered flights home 2%

#### Other policies in place



# 70%

of Family Office professionals received an uplift in their salary in 2022

the most common uplift received by



of these professionals was 6%–10% of their annual salary



of Family Office professionals in the UK believe they perform a hybrid role

86%

# 66

London remains a hot bed for Family Offices mainly because of the quality of staff and the wide range of professional services available. It is however facing increasing competition from Singapore and United Arab Emirates (UAE) as they develop specific structures and regimes that are tailored for Family Offices, as well as creating tax incentives, in the hope of attracting professionals to their jurisdictions as well as the Family Office and family members behind the Family Office **99** 

#### **Greg Limb**

Global Head of Family Office and Private Client, and Partner, KPMG in the UK  $\,$ 

## How important is compensation benchmarking in your Family Office? How do you benchmark your staff compensation?

"We will obviously look at comparable salaries in the industry — both the family office world and banking. However, it is not a key driver of salary levels unless we see that anyone is paid considerably below what their peers may earn elsewhere, and we will adjust their salary upwards. For the most part, we are lucky that many of our staff have been with us for many years and benchmarking becomes less important as we will be rewarding them for their service as well as their performance in any individual year and over the long term.

The key driver of bonuses is the long-term performance of the total funds under management. We have a scheme in place that calculates each individual's annual bonus dependent on the 5-year annualized performance of the total funds under management. This helps align the interests of all the staff to focus on the total group performance and not simply their area of operation. So, an investment manager mainly involved in managing public equities would have an interest on what the property manager is investing in, as it will affect their final bonus. We will still retain an element of discretion to adjust bonuses but this is more likely to adjust upwards, if someone has delivered an exceptional performance in the year by, for example, managing a specific project extremely well."

lan Buchanan CEO — Misland Capital

#### **Insights from Agreus**

The UK and especially London has always played a key role in catering to Family Offices. Not just the UK families, but also wealthy families from across the globe who make UK their Family Office center. The access to wealth and fund managers, banks and other financial institutions including professional services firms coupled with the availability of a competent and qualified talent pool, makes it an attractive destination for setting up a Family Office. The demand for investment talent points to the appetite of families to professionalize their entities. Focus has also shifted towards retaining the critical senior hires via sensible Long-Term Incentive Plans to align interests.

12

2

3

4

5

6

7

9

10

# Europe

# Europe

#### Key findings of Family Office CEO in Europe

of CEOs are Family

Members in Europe



of CEOs in Europe are male

CEOs in the Europe are most commonly aged between 45 and 54



CEOs in Europe most commonly come from an Investment Management background or a Banking background with both industries acting as a foundation for an equal

28% of CEOs in Europe

90% of CEOs in Europe Family

Offices are university educated



A further

40%

of CEOs in Europe have a master's degree

Family Office CEOs most commonly take home a salary of

# EUR198,001-264,000

They also most commonly take home a bonus of 21%-30%

EUR — European dollar

1

2

3

4

5

6

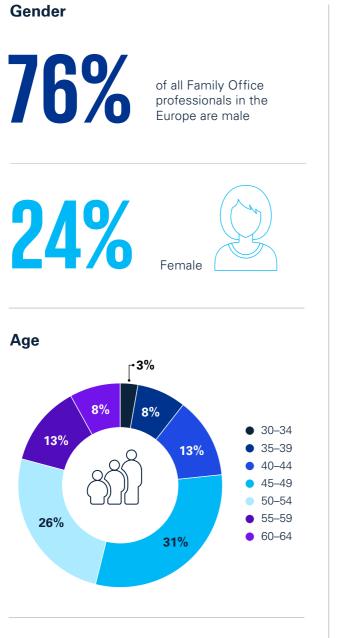
7

9

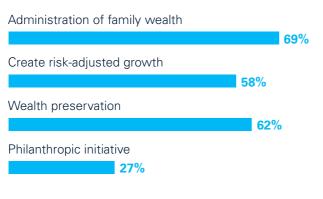
10

11

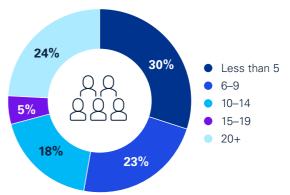
12



#### **Purpose of the Family Office**



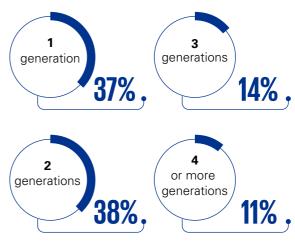
#### Number of employees



#### Years in operation

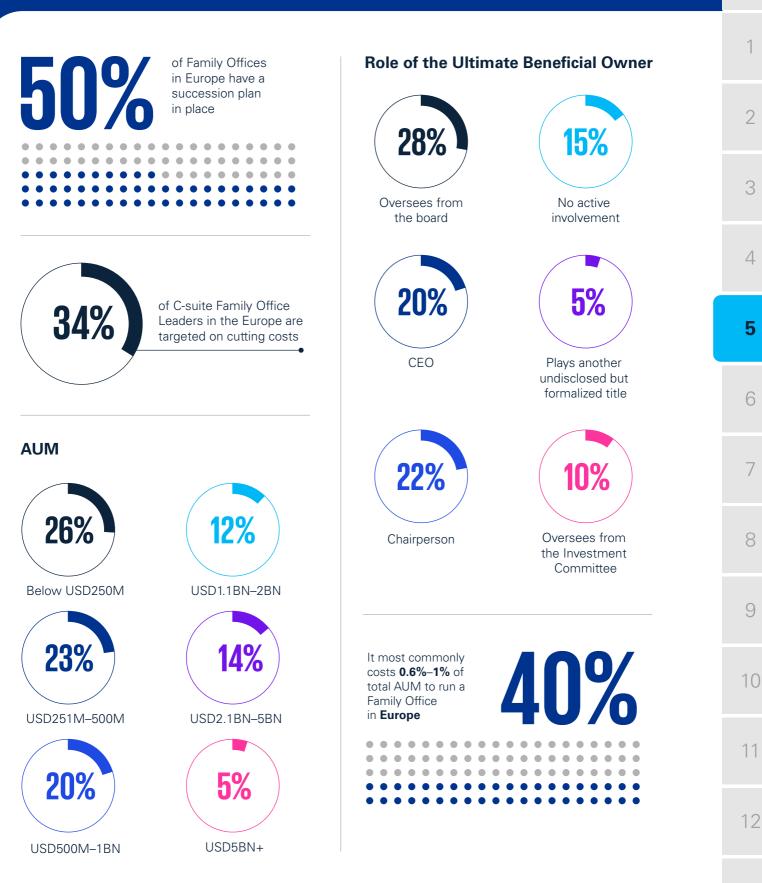


#### Generations of wealth being managed



í ni

62%	43%	1 2
of Family Offices in surveyed Europe are located in the UK	of Europe-based Family Offices also have at least one other Family Office location of which	3
Other popular jurisdictions include		4
UK 62%	<b>59%</b> are based elsewhere in Europe	5
Switzerland 8% Monaco		6
6% Germany 5% Luxembourg	are based in Asia	7
4%       Netherlands       4%       Belgium	10% are based in North and Central America	8
3% France 2%	are based in the Middle East	9
Lithuania 1% Greece 1%		10
Italy 1% Sweden	<b>3%</b> are based in Australia	11
1% Ukraine 1% Gibraltar	1% in South America	12
1%		

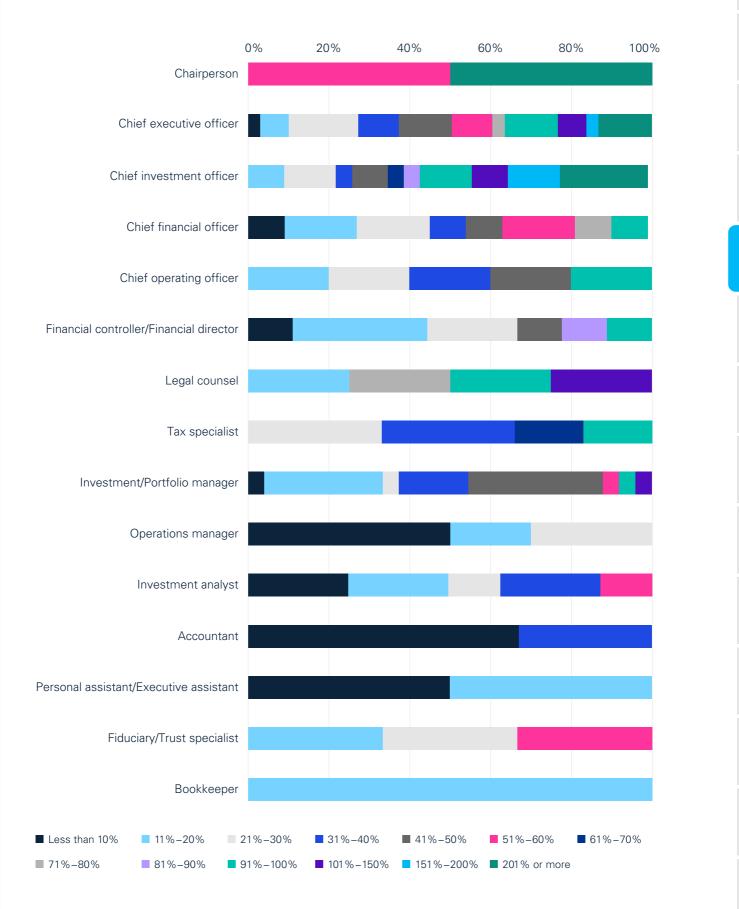


í ni

#### Salary

Role	Less than EUR60K	EUR 60K– 72K	EUR 72K– 85K	EUR 85K– 99K	EUR 99K– 132K	EUR 132K– 158K	EUR 158K– 198K	EUR 198K– 264K	EUR 264K– 330K	EUR 330K– 396K	EUR 396K– 500K	EUR 500K– 625K	EUR 625K– 750K	EUR 1M+
Chairperson	50%	0%	0%	0%	0%	50%	0%	0%	0%	0%	0%	0%	0%	0%
Chief executive officer	0%	0%	0%	0%	6%	0%	18%	30%	24%	18%	6%	0%	0%	0%
Chief investment officer	0%	0%	6%	0%	18%	0%	29%	12%	12%	12%	6%	0%	0%	6%
Chief financial officer	0%	0%	0%	0%	0%	0%	40%	40%	20%	0%	0%	0%	0%	0%
Chief operating officer	0%	0%	0%	0%	0%	0%	0%	25%	0%	25%	0%	25%	25%	0%
Legal counsel	0%	0%	0%	50%	0%	0%	0%	0%	50%	0%	0%	0%	0%	0%
Tax specialist	0%	0%	0%	0%	100%	0%	0%	0%	0%	0%	0%	0%	0%	0%
Investment/ Portfolio manager	6%	0%	13%	0%	6%	31%	19%	13%	6%	6%	0%	0%	0%	0%
Operations manager	33%	0%	0%	33%	33%	0%	0%	0%	0%	0%	0%	0%	0%	0%
Investment analyst	40%	20%	0%	0%	20%	0%	20%	0%	0%	0%	0%	0%	0%	0%
Accountant	0%	0%	0%	0%	50%	0%	50%	0%	0%	0%	0%	0%	0%	0%
Personal assistant/ Executive assistant	0%	40%	10%	10%	40%	0%	0%	0%	0%	0%	0%	0%	0%	0%
Fiduciary/ Trust specialist	0%	0%	0%	0%	67%	0%	33%	0%	0%	0%	0%	0%	0%	0%

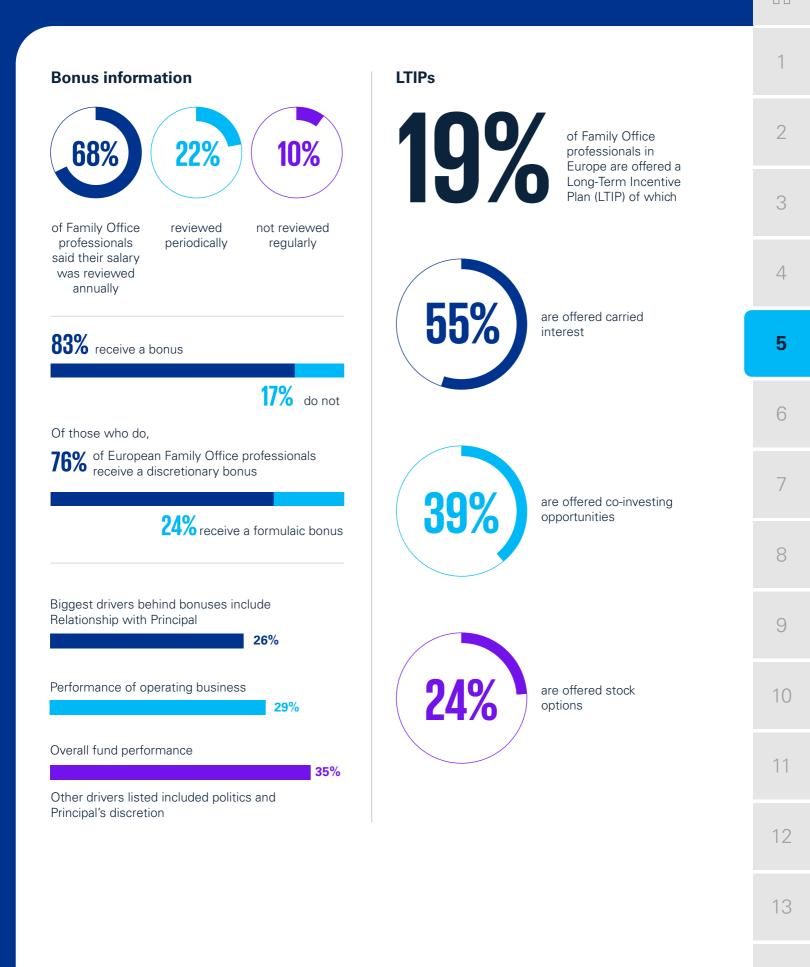
**Bonus** 



29 The 2023 Global Family Office Compensation Benchmark Report

© 2023 Copyright owned by one or more of the KPMG International entities. KPMG International entities provide no services to clients. All rights reserved.

ſIJ



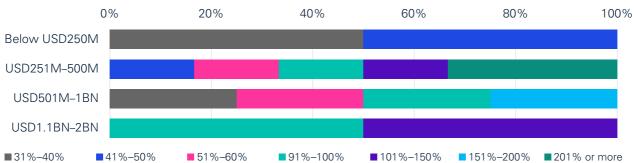
30

#### **CEO compensation against AUM**

**Basic Salary** 

#### 0% 20% 40% 60% 80% 100% Below USD250M USD251M-500M USD501M-1BN USD1.1BN-2BN ■ Less than EUR60,000 ■ EUR99,001–132,000 ■ EUR158,001–198,000 ■ EUR198,001–264,000 EUR264,001-330,000 EUR330,001-396,000 EUR396,001-500,000

#### % of salary awarded as bonus



3 4 5

6

7

1

2

9 10 11

12

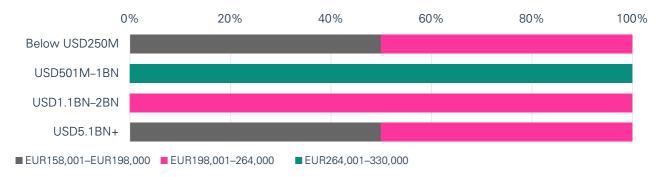
13

14

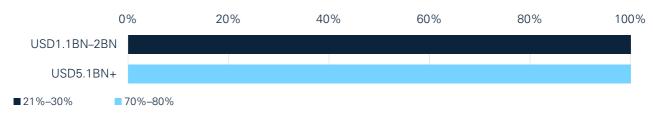
#### 31 The 2023 Global Family Office Compensation Benchmark Report

#### **CFO compensation against AUM**

#### **Basic Salary**

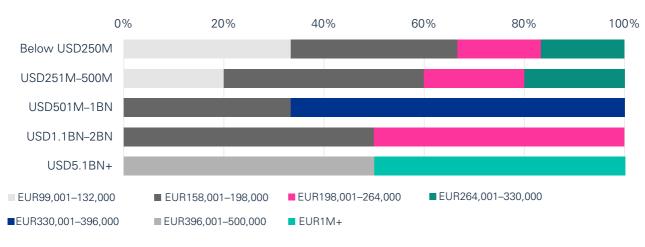


#### % of salary awarded as bonus

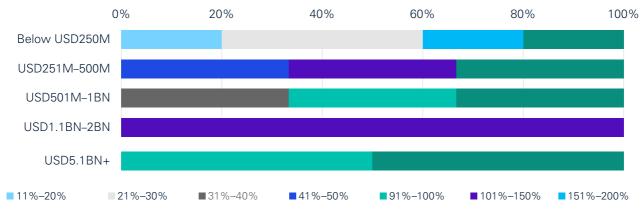


#### **CIO compensation against AUM**

#### **Basic Salary**



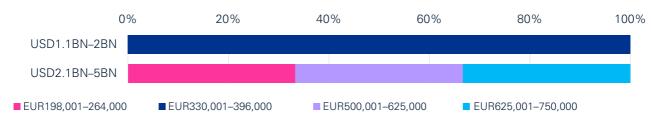
#### % of salary awarded as bonus



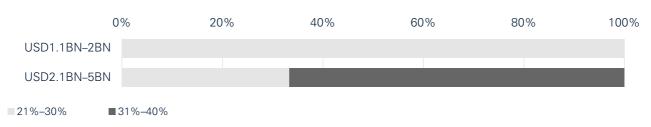
■ 201% or more

#### **COO compensation against AUM**

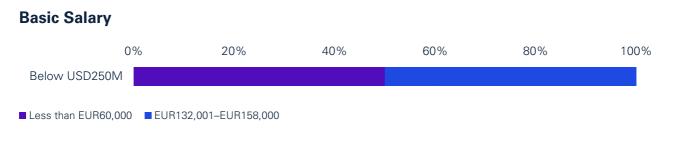
#### **Basic Salary**



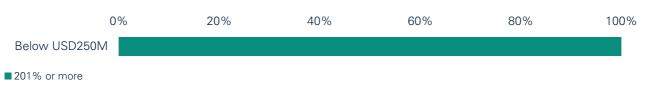
#### % of salary awarded as bonus



#### **Chair compensation against AUM**



#### % of salary awarded as bonus

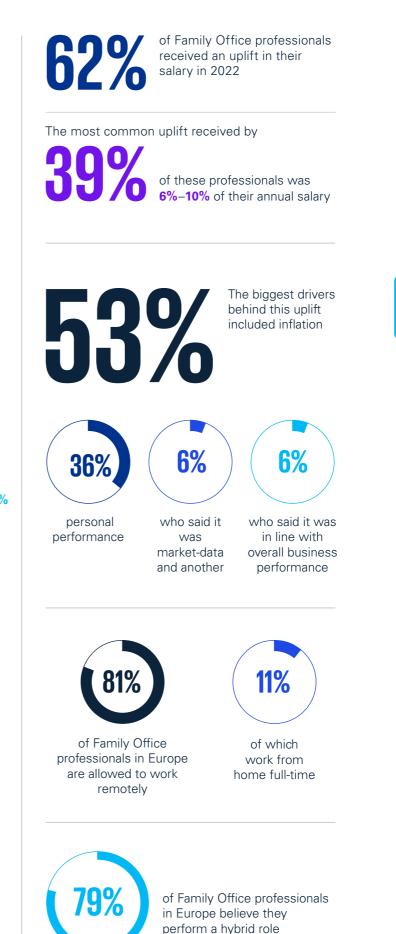




Are offered private health care								
Are offered a travel allowance								
Are offered a company car								
Are offered a gym membership								
Are offered paid-for accommodation 5%								
Are offered flights home 3%								
Are offered a pension scheme 52%								







# 66

Switzerland is a popular Family Office destination. This is due to a number of reasons: first of all, the very important concentration of professionals in the finance industry, who are very experienced in assisting families who have a global footprint, from asset managers to lawyers, tax advisors, trustees, accountants, etc. This is the result of Switzerland being one of the world's leading private-banking sectors. A number of wealthy families also have a base in Switzerland and find it convenient to have their Family Office located there. They particularly value the outstanding infrastructure, stability and secured environment that Switzerland has to offer.

#### Hugues Salomé

Partner KPMG in Switzerland

## How is the compensation process handled at your Family Office and what role does leadership play in the process?

As the CEO, I play multiple roles within the Family Office. It's a mixture of investment advisory, strategic implementation, reporting, making sure the family is well informed of the operation of the Family Office, wealth planning and psychology.

"In terms of compensation, we practice a top-down approach and refer to the regular reports released by the global financial institutions, as they have a large base of SFO clients and release data of FOs with comparative AUMs to our Family Office. The first benchmarking exercise we do is to ensure that our staff cost align with the benchmarks in the reports, normally 10 basis points and 1 percent of the AUM.

We also submit the salary grid to our board of directors every year for review. The directors all come from benchmarked industries or similar roles in big corporations and can provide valuable insights.

### CEO of a European Family Office based in Switzerland

#### **Insights from Agreus**

Outside of the USA, Europe perhaps collectively houses some of the oldest established Family Offices in the world. European hubs such as Switzerland, Germany, Italy and Spain are home to substantial familyowned businesses that are creating phenomenal wealth. Perhaps the biggest concentration of professionalized Family Offices remains in Switzerland. Interestingly, a vast majority of Family Offices in Europe were set up post-millennium and almost half of those were set up after 2010. Despite Europe lagging in economic growth in recent years, it is home to a quarter of the world's billionaires. Inflation and succession are still some of the bigger concerns for families in the region. The last two years since the pandemic have been mainly about recovery and investing sensibly. Investments across private asset classes have been extremely popular and helped families see double-digit returns until recently. Hubs like Switzerland and Germany have sophisticated ecosystems and pools of talent enabling Family Offices in the region to professionalize. European Family Office hubs however do face threats from the newer hubs such as Dubai and Singapore, which continue to proactively attract a growing number of Family Offices. 2

3

4

5

9

## • USA

e of the KPMG Internat



#### Key findings of Family Office CEO in the USA

10% of CEOs are family

members in the USA (lowest globally) of CEOs in the USA are male

**CECOS** in the USA are most commonly aged between **50** and **59** years old CEOs in the USA most commonly come from an investment management background

\* \*\*\*



## 100%

of CEOs in USA Family Offices are university educated A further

33%

of CEOs in the USA have a master's degree and another **17%** have a Doctorate

Family Office CEOs in the USA most commonly take home a salary of

### USD264,001-330,000

the highest globally with an additional bonus of **21%–30%** of annual salary

USD — US dollar

1

2

3

4

5

6

7

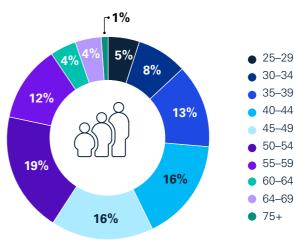
9

10

#### Top Locations for Family Offices within the USA

New York		
34	!%	
California		
18%		
Texas		
16%		1
Florida		
13%		
Connecticut		
9%		Pur
Illinois		Say t
3%		admi
Arizona		Say i
2%		Say i
Nevada		Say i
2%		Sayı
Georgia		
1%		
Other		Nur
1%		
Gender		
74%	of all Family Office professionals in the USA are male	

Age



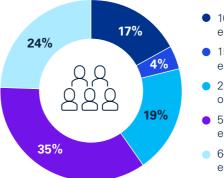
#### Purpose of the Family Office

Say the purpose of their Family Office is the administration of family wealth

Say it's to create risk-adjusted growth 26% Say it's wealth preservation 28% Say it is a philanthropic initiative

18%

#### Number of employees



#### 10–14 employees 15–19

employees20 employees or more

 5 or less employees

6–9 employees

14

13

ÍnÌ

1

2

3

4

5

6

7

9

10

11

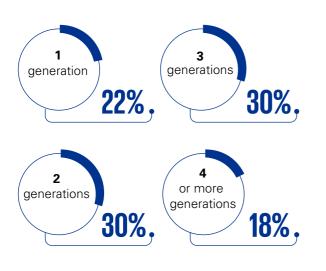
12

**29%** 

**39** The 2023 Global Family Office Compensation Benchmark Report



#### Generations of wealth being managed







40

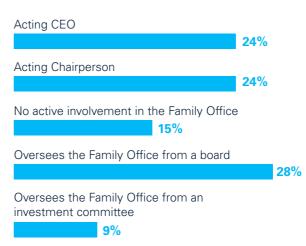
The 2023 Global Family Office Compensation Benchmark Report



USD2.1BN-5BN 13% USD501M-1BN USD5.1BN+

13%

#### **Role of the Ultimate Beneficial Owner**



42%

11

12

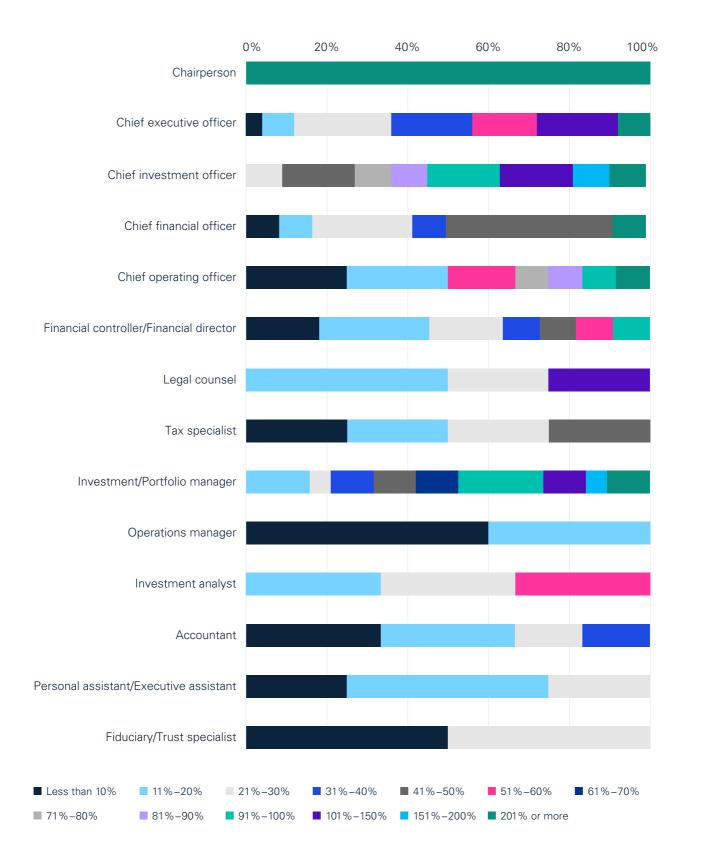
© 2023 Copyright owned by one or more of the KPMG International entities. KPMG International entities provide no services to clients. All rights reserved.

#### Salary

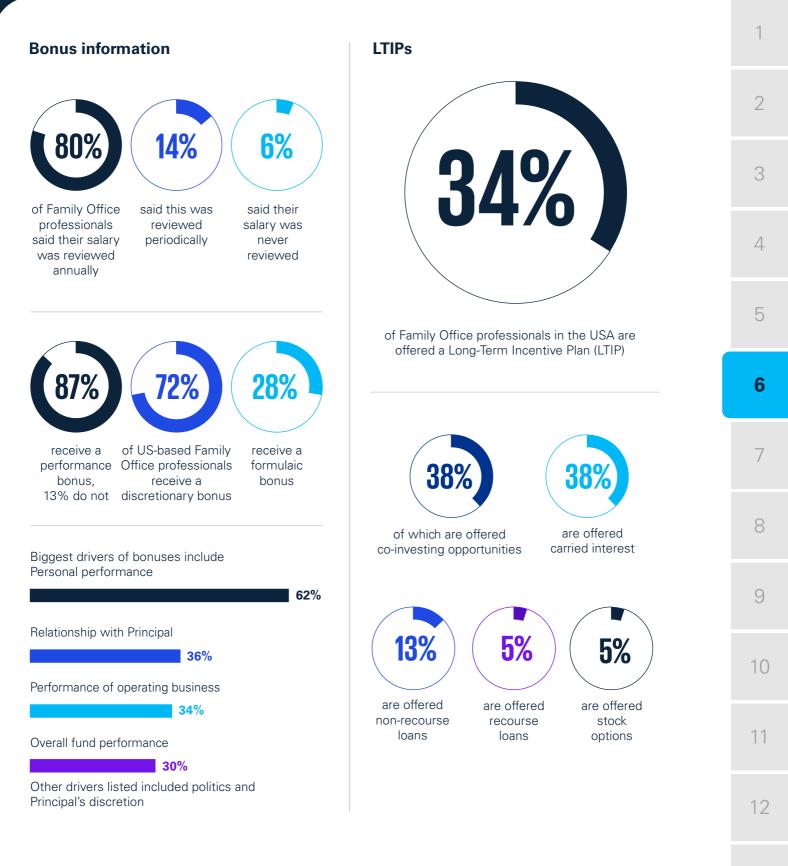
Role	Less than USD 60K	USD 72K– 85K	USD 85K– 99K	USD 99K– 132K	USD 132K– 158K	USD 158K– 198K	USD 198K– 264K	USD 264K– 330K	USD 330K– 396K	USD 396K– 500K	USD 500K– 625K	USD 625K– 750K	USD 750K– 850K	USD 875K– 1M	USD 1M+
Chairperson	0%	0%	0%	14%	14%	0%	0%	14%	29%	0%	14%	14%	0%	0%	0%
Chief executive officer	0%	0%	0%	0%	0%	13%	13%	17%	7%	10%	10%	7%	7%	3%	13%
Chief investment officer	0%	0%	0%	0%	0%	0%	8%	15%	15%	15%	0%	0%	8%	0%	39%
Chief financial officer	0%	0%	0%	0%	0%	8%	23%	8%	15%	23%	0%	15%	0%	0%	8%
Chief operating officer	0%	0%	0%	0%	0%	17%	33%	17%	8%	0%	17%	0%	0%	8%	0%
Financial controller/ Financial director	0%	0%	9%	0%	9%	27%	36%	10%	0%	9%	0%	0%	0%	0%	0%
Legal counsel	0%	0%	0%	0%	25%	25%	25%	25%	0%	0%	0%	0%	0%	0%	0%
Tax specialist	0%	0%	0%	0%	0%	25%	25%	25%	0%	25%	0%	0%	0%	0%	0%
Investment/ Portfolio manager	0%	0%	4%	5%	0%	14%	45%	9%	9%	5%	0%	0%	0%	5%	5%
Operations manager	14%	14%	0%	15%	14%	29%	14%	0%	0%	0%	0%	0%	0%	0%	0%
Investment analyst	0%	0%	0%	25%	25%	25%	0%	0%	0%	0%	25%	0%	0%	0%	0%
Accountant	0%	17%	17%	33%	33%	0%	0%	0%	0%	0%	0%	0%	0%	0%	0%
Personal assistant/ Executive assistant	0%	20%	20%	20%	20%	20%	0%	0%	0%	0%	0%	0%	0%	0%	0%

h

**Bonus** 



ĹIJ



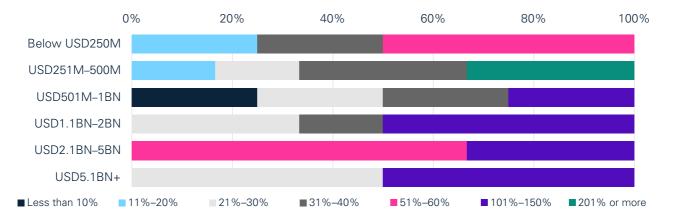
13

#### **CEO** compensation against AUM

**Basic Salary** 

# 0% 20% 40% 60% 80% 100% Below USD250M 0

#### % of salary awarded as bonus



#### 44 The 2023 Global Family Office Compensation Benchmark Report

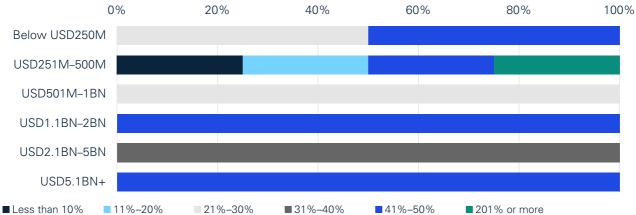
© 2023 Copyright owned by one or more of the KPMG International entities. KPMG International entities provide no services to clients. All rights reserved.

#### **CFO compensation against AUM**

**Basic Salary** 

#### 0% 20% 40% 60% 80% 100% Below USD250M USD251M-500M USD501M-1BN USD1.1BN-2BN USD2.1BN-5BN USD5.1BN+ ■ USD158,001–198,000 ■ USD198,001–264,000 ■ USD264,001–330,000 ■ USD330,001–396,000 ■ USD396,001–500,000 ■ USD625,001-750,000 ■ USD1M+

#### % of salary awarded as bonus



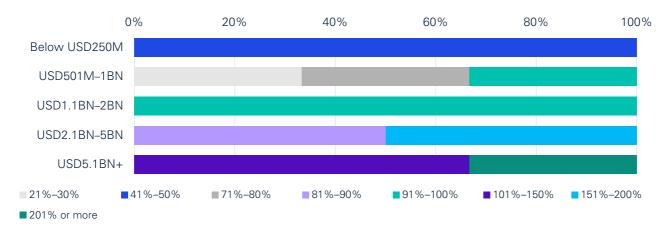
1

#### **CIO AUM compensation against AUM**

#### 

#### % of salary awarded as bonus

**Basic Salary** 

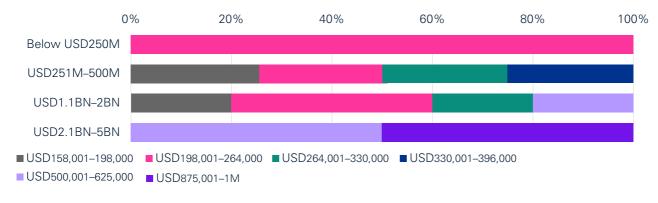


#### 46 The 2023 Global Family Office Compensation Benchmark Report

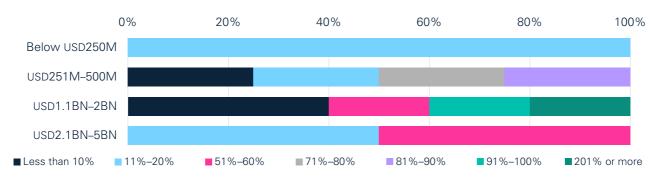
#### 

#### **COO compensation against AUM**

#### **Basic Salary**



#### % of salary awarded as bonus



#### **Chair compensation against AUM**



#### 47 The 2023 Global Family Office Compensation Benchmark Report

#### **Benefits**

Are offered private health care 61% Are offered life insurance 46% Are offered a travel allowance 19% Are offered a company car 9% Are offered a gym membership 16% Are offered a pension 21% Are offered paid-for accommodation 5% Are offered flights home 6%

#### Other policies in place



63%

of Family Office professionals received an uplift in their salary in 2022 1

2

3

4

5

6

7

9

10

11

12

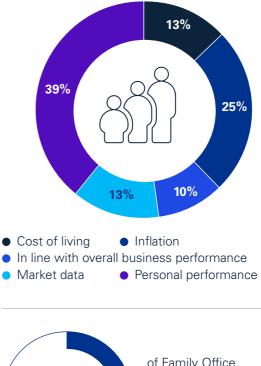
13

#### The most common uplift received by



of these professionals was **6%–10%** of their annual salary

#### Drivers behind this uplift



of Family Office professionals in the USA are allowed to work remotely

86%

77%

of Family Office professionals in the USA believe they perform a hybrid role



With what may seem as a competitive disadvantage for the Family Offices, these longer time horizons for compensation tools may actually be a plus, especially in our current uncertain economics. Take for example the receipt of a "three year" carry on a Private Equity investment made in the fall of 2021. Quite possibly, depending on the industry the investment is in, this carry may have zero current value and minimal upside as the investment will be disposed of before the business can recover above the terms of the "three year" carry. In the Family Office time horizon if this carry is tied to a "seven year" time horizon it will have time to recover and increase in value.

While Family Offices may seem to have a competitive disadvantage when attracting talent due to longer investment horizons, the past few years have shown longer investment horizons, and compensation tools tied to sustained returns, versus short-term returns, can be more beneficial to employees in terms of certainty around their compensation and the long-term value of their compensation **99** 

#### **Brad Sprong**

Partner & Tax Industry Leader KPMG Private Enterprise KPMG in the United States

#### **Insights from Agreus**

The US has the biggest concentration of Family Offices and is probably the most mature market in the world. With pools of Family Offices spread across different parts of the country, it is truly leading the way for Family Offices in all aspects. Although not reflected in the survey responses in this report, our experience has shown that the institutional caliber of US Family Offices also tend to have much bigger teams managing a lot more in-house than most other Family Offices across the world. In the institutional type US Family Office, investments are also more structured and professionally run similar to the fund industry or endowments. While we have observed a slight growth in Family Office investment allocations to Private Equity over the past year, we continue to see Family Offices compete with these same Private Equity firms for various opportunities. As such, this has created challenges for the Family Offices in attracting and retaining talent as the time horizons for return on these investments for Private Equity are generally shorter than the time horizon for Family Offices. This can create an issue for Family Offices in being able to offer compensation (mainly bonuses and LTIPs) in line with the Private Equity industry. In addition to competitive cash compensation, candidates are expecting to receive carried interest units as additional compensation, which in the Private Equity space typically mature in less than seven years. However, with a longer investment duration in many Family Offices, these compensation tools may have longer time horizons than candidates prefer.

## Americas

© 2023 Copyright owned by one or more of the KPMG International entities. KPMG International entities provide no services to clients. All rights reserved

### **Americas**

#### **Key findings of Family Office CEO in Americas**

of CEOs are Family

Members in Americas

22% & 80% of CEOs in Americas are male

**CEOS** 

in Americas are most commonly aged between 55 and 59 years old CEOs in this region most commonly come from an Investment Management background



100%

of CEOs in Americas Family Offices are university educated

39%

of CEOs in the region have a master's degree

Family Office CEOs most commonly take home a salary of

USD198,001-264,000

with an additional bonus of 21%-30%

USD — US dollar

1

2

3

4

5

6

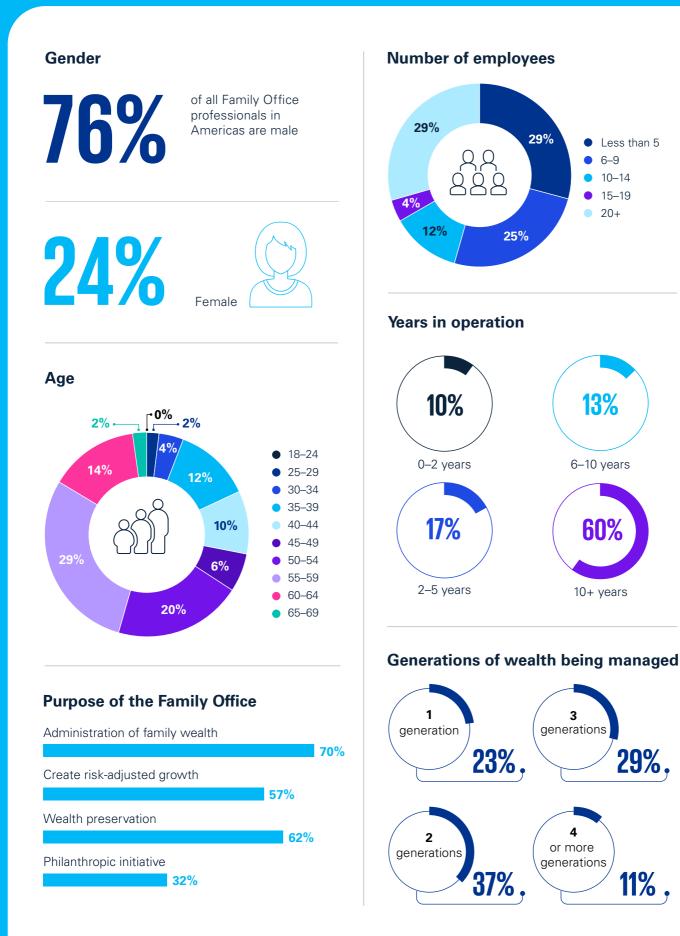
7

9

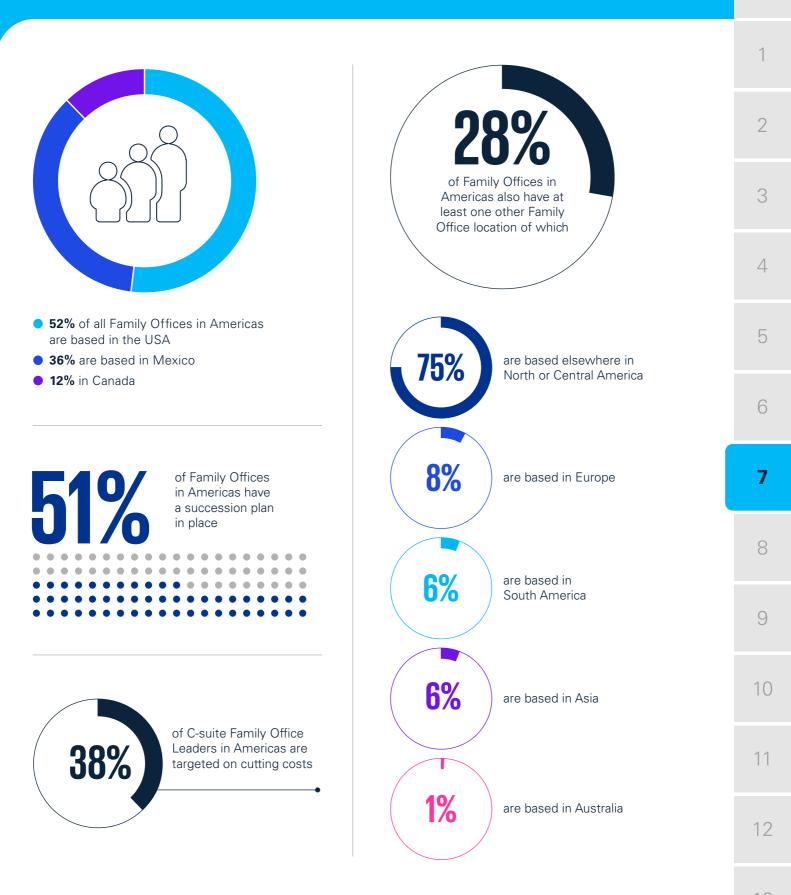
10

11

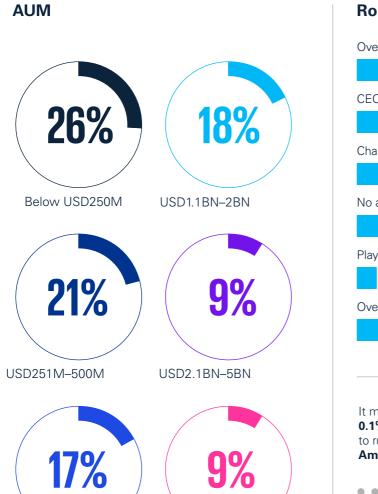
12



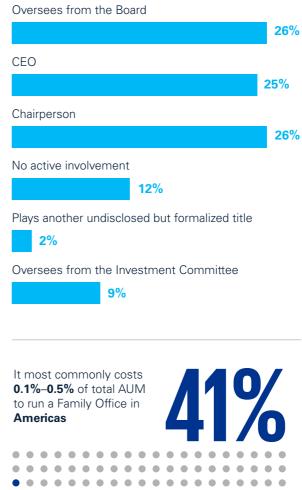
í ni



í ni



#### Role of the Ultimate Beneficial Owner



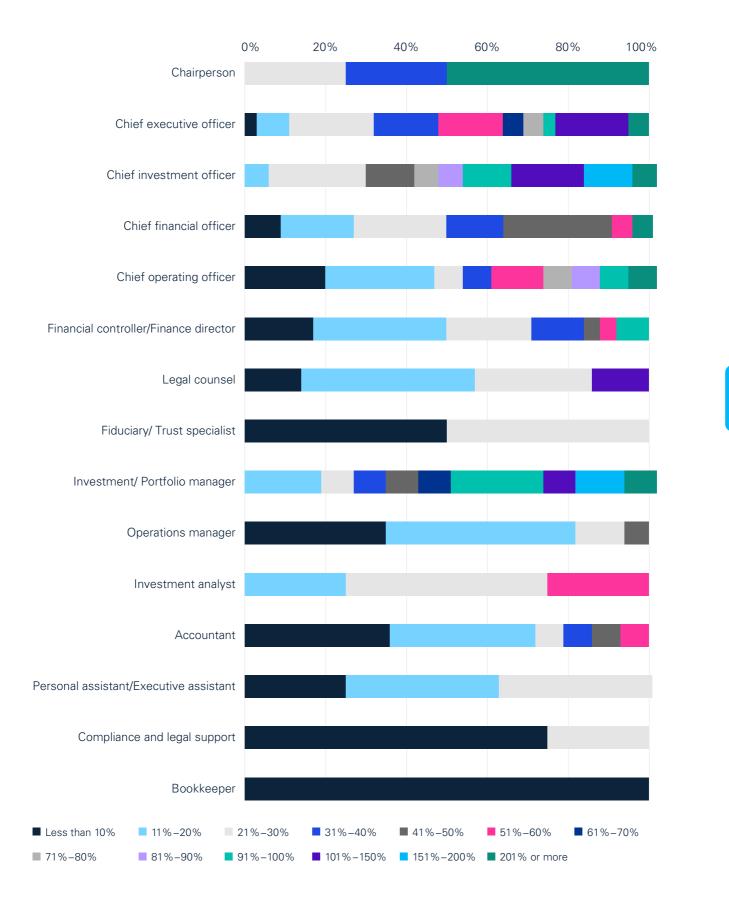
USD500M-1BN

USD5BN+

#### Salary

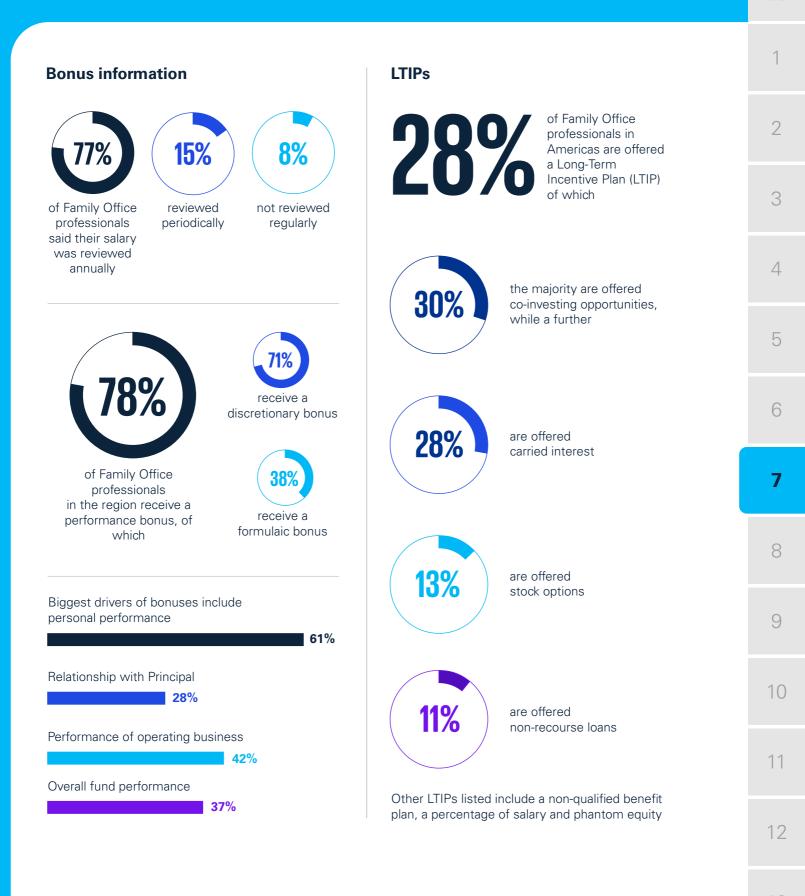
Role	Less than USD 60K	USD 60K– 72K	USD 72K– 85K	USD 85K– 99K	USD 99K– 132K	USD 132K– 158K	USD 158K– 198K	USD 198K– 264K	USD 264K– 330K	USD 330K– 396K	USD 396K– 500K	USD 500K– 625K	USD 625K– 750K	USD 750K– 875K	USD 875K– 1M	USD 1M+
Chairperson	0%	0%	14%	14%	14%	0%	0%	14%	<b>29%</b>	0%	0%	0%	14%	0%	0%	0%
Chief executive officer	0%	4%	2%	0%	6%	2%	10%	16%	10%	4%	10%	8%	8%	4%	4%	10%
Chief investment officer	0%	0%	0%	0%	0%	0%	11%	11 %	21%	16%	11%	0%	0%	5%	0%	26%
Chief financial officer	0%	0%	0%	4%	15%	4%	8%	23%	8%	8%	12%	0%	8%	0%	8%	4%
Chief operating officer	0%	0%	6%	0%	6%	0%	13%	25%	19%	13%	0%	13%	0%	0%	6%	0%
Financial controller/ Finance director	14%	14%	7%	7%	17%	3%	10%	14%	3%	0%	7%	0%	0%	3%	0%	0%
Legal counsel	0%	13%	0%	13%	0%	13%	13%	25%	25%	0%	0%	0%	0%	0%	0%	0%
Tax specialist	0%	0%	17%	0%	17%	0%	17%	17%	17%	0%	17%	0%	0%	0%	0%	0%
Fiduciary/ Trust specialist	20%	0%	0%	20%	0%	20%	0%	0%	0%	20%	0%	0%	0%	0%	0%	20%
Investment/ Portfolio manager	0%	0%	3%	3%	7%	7%	14%	38%	7%	7%	3%	3%	0%	0%	3%	3%
Operations manager	22%	<b>26%</b>	9%	8%	13%	4%	9%	9%	0%	0%	0%	0%	0%	0%	0%	0%
Investment analyst	25%	0%	13%	13%	13%	13%	13%	0%	0%	0%	0%	13%	0%	0%	0%	0%
Accountant	45%	9%	5%	14%	14%	14%	0%	0%	0%	0%	0%	0%	0%	0%	0%	0%
Personal assistant/ Executive assistant	18%	9%	27%	9%	18%	9%	9%	0%	0%	0%	0%	0%	0%	0%	0%	0%
Compliance and legal support	50%	17%	0%	0%	17%	0%	0%	0%	0%	0%	17%	0%	0%	0%	0%	0%
Bookkeeper	100%	0%	0%	0%	0%	0%	0%	0%	0%	0%	0%	0%	0%	0%	0%	0%

**Bonus** 



ĺпÌ

© 2023 Copyright owned by one or more of the KPMG International entities. KPMG International entities provide no services to clients. All rights reserved.



14

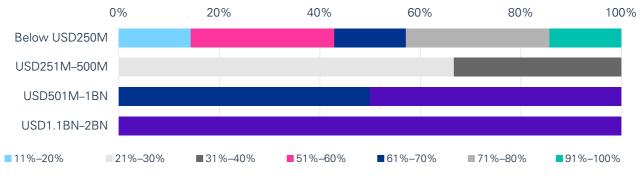
ĺпÌ

#### **CEO** compensation against AUM

**Basic Salary** 

## 0% 20% 40% 60% 80% 100% Below USD250M 100% 100% 100% 100% USD251M-500M 100% 100% 100% 100% USD501M-1BN 100% 100% 100% 100% USD1.1BN-2BN 100% 100% 100% 100% USD2.1BN-5BN 100% 100% 100% 100% 0USD72,001-85,000 0USD99,001-132,000 0USD132,001-158,000 0USD158,001-198,000 0USD198,001-264,000 0USD396,001-500,000 0USD50,001-625,000 0USD625,000-750,000 0USD875,001-1M 0USD1M+

#### % of salary awarded as bonus



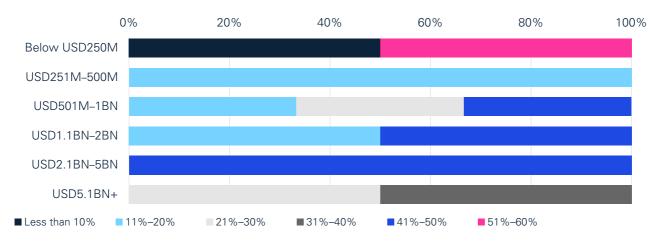
■101%-150%

#### **CFO compensation against AUM**

**Basic Salary** 

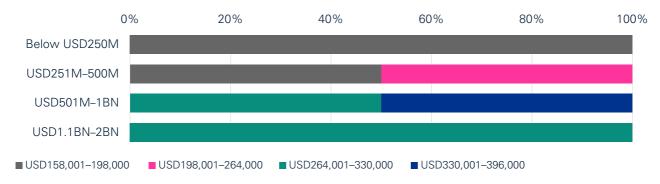
# 0% 20% 40% 60% 80% 100% Below USD250M 1

#### % of salary awarded as bonus

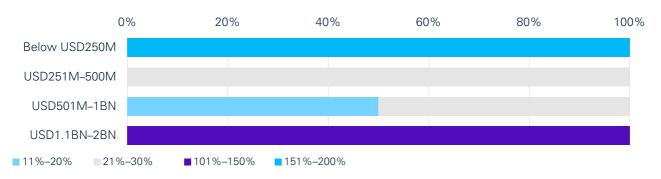


#### **CIO compensation against AUM**

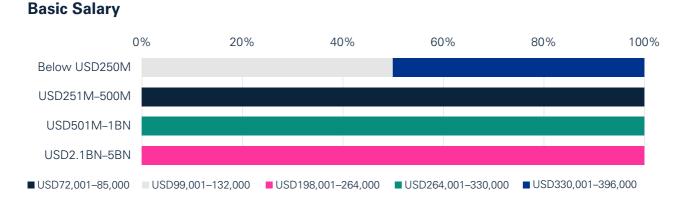
#### **Basic Salary**



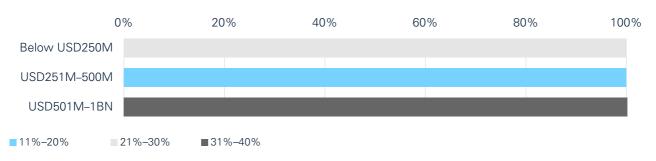
#### % of salary awarded as bonus



#### **COO compensation against AUM**



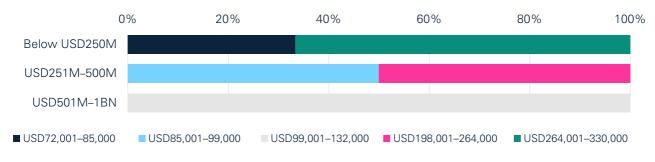
#### % of salary awarded as bonus



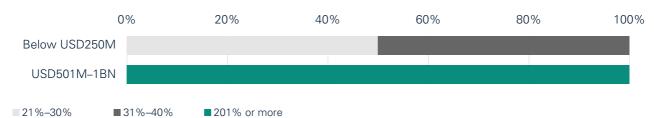
© 2023 Copyright owned by one or more of the KPMG International entities. KPMG International entities provide no services to clients. All rights reserved

#### **Chair compensation against AUM**

#### **Basic Salary**



#### % of salary awarded as bonus



í ni

#### **Benefits**

Are offered private health care		60%
Are offered life insurance	49%	00 /0
Are offered a travel allowance 20%		
Are offered a company car 29%		
Are offered a pension 19%		
Are offered a gym membership 14%		
Are offered paid-for accommodation 5%		

#### Other policies in place

Have a maternity policy in place 65% Have a paternity policy in place 45% Have an adoption policy in place 16% Offer sabbatical leave 7% Offer stress leave 7% Offer a vacation buy-out scheme 14% Family Office professionals in Americas most commonly receive 20 days of annual leave each year

58% of Family Office



professionals received an uplift in their salary in 2022, **1%** received a deduction in their salary

said their salary stayed the same

The most common uplift received by

of these professionals was 6%-10% of their annual salary



The biggest drivers behind this uplift included inflation

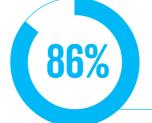
Personal performance 30% Market data 12% In line with business performance 11% The cost of living 9%



74% of Family Office professionals in Americas are allowed to work remotely



of which work from home full-time



of Family Office professionals in Americas believe they perform a hybrid role

1



11

13

. . . . . . . . . . .

#### Your Family Office is located in Mexico. What have been the biggest Family Office trends here over the last two years?

"I have worked for a Family Office in Mexico for more than 11 years. I saw growth in the Family Office sector in the region, with more similar entities being set up. This wasn't common years ago.

There is heightened awareness regarding corporate governance in the sector.

In Mexico, there is a concern that the government will start collecting inheritance tax, which will affect the Family Office sector there."

#### Gerardo Urdiales CFO, Family Office, Grupo Industrial Trebol, Mexico

#### How involved is the family in the compensation process at your Family Office?

"I am the CFO of a founder-led and very dynamic Family Office, which was set up ultimately for wealth preservation and to oversee the transition of the family businesses from generation to generation. The family is highly entrepreneurial, and the CEO is one of three siblings. The parents are actively involved in the Family Office operations.

Non-family executives get to participate in the compensation benchmarking process and there are two bases of compensation from a financial perspective — the development of business as well as profit generated from investments."

#### CFO, Single Family Office, Canada

1

2

3

11

12



#### Key findings of Family Office CEO in Asia

of CEOs are Family

Members in Asia

31% 🕹 100% of CEOs in Asia that took our

survey are male

CEOS

in Asia are most commonly aged between 35 and 44, the youngest globally

CEOs in Asia most commonly come from an investment management background

36% or a banking 27%

2

3

4

5

6

7

8

9

10

11

12

13

14

100%

of CEOs in Asia-based Family Offices are university educated

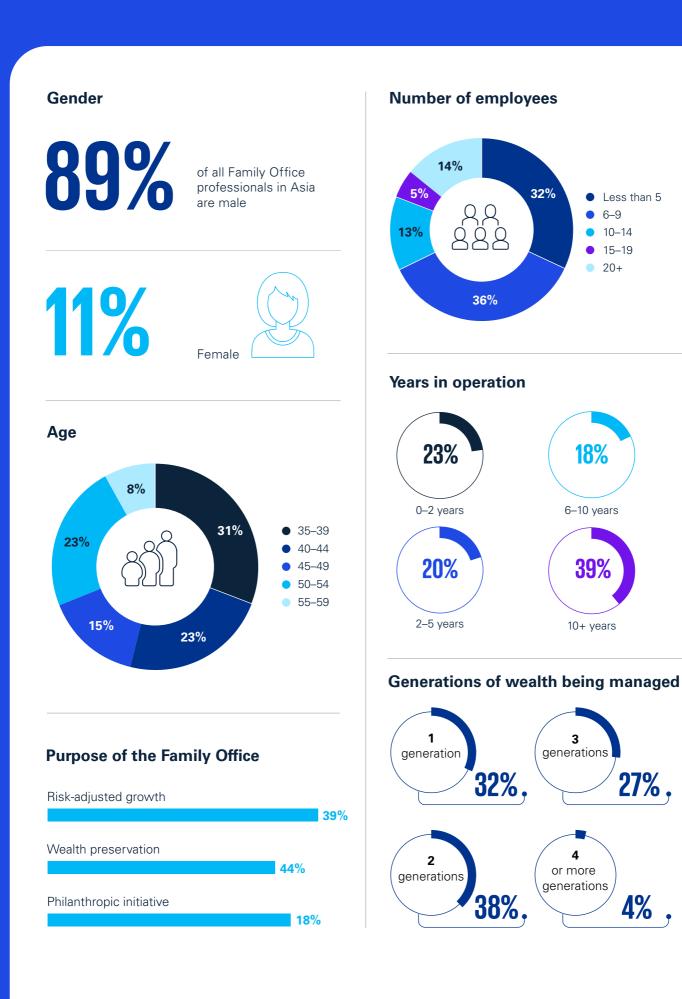
of CEOs in Family Offices **69%** in Asia have a master's degree making them the most educated

Family Office CEOs most commonly take home a wide range of salaries in Asia

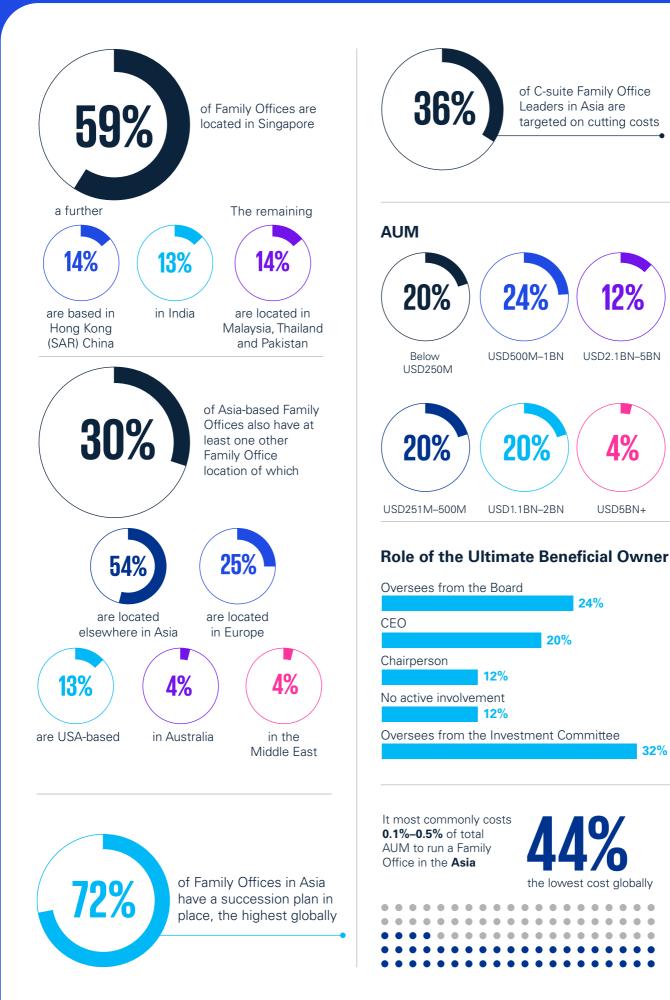
### SGD158,001-500,000

They most commonly take home a bonus of 21%-30% across the continent

SGD — Singapore dollar







32%

.

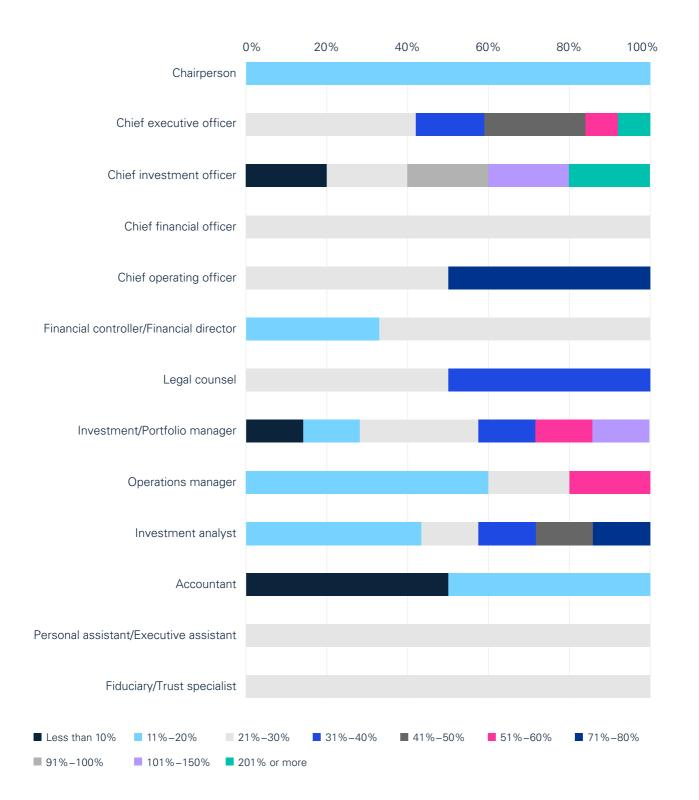
. .

#### Salary

The majority of the survey respondents in Asia were based in Singapore, so we have used the SGD as the main currency for the region.

Role	Less than SGD 60k	SGD 60K– 72K	SGD 72K– 85K	SGD 85K– 99K	SGD 99K– 132K	SGD 132K– 158K	SGD 158K– 198K	SGD 198K– 264K	SGD 264K– 330K	SGD 330K– 396K	SGD 396K– 500K	SGD 500K– 625K	SGD 875K– 1m	SGD 1m+
Chairperson	0%	0%	0%	0%	0%	0%	0%	0%	0%	0%	0%	100%	0%	0%
Chief executive officer	0%	0%	0%	0%	8%	0%	17%	17%	17%	17%	17%	0%	8%	0%
Chief investment officer	0%	0%	0%	0%	0%	0%	17%	17%	33%	0%	0%	17%	0%	17%
Chief financial officer	0%	0%	0%	0%	0%	0%	0%	50%	50%	0%	0%	0%	0%	0%
Chief operating officer	0%	0%	0%	0%	0%	0%	<b>40%</b>	40%	0%	20%	0%	0%	0%	0%
Financial controller/ Finance director	0%	0%	0%	0%	0%	33%	0%	67%	0%	0%	0%	0%	0%	0%
Legal counsel	0%	0%	0%	0%	0%	20%	20%	60%	0%	0%	0%	0%	0%	0%
Investment/ Portfolio manager	0%	0%	17%	0%	0%	17%	0%	17%	33%	17%	0%	0%	0%	0%
Operations manager	0%	20%	0%	20%	20%	20%	20%	0%	0%	0%	0%	0%	0%	0%
Investment analyst	0%	0%	25%	25%	50%	0%	0%	0%	0%	0%	0%	0%	0%	0%
Accountant	0%	0%	0%	0%	0%	100%	0%	0%	0%	0%	0%	0%	0%	0%
Personal assistant/ Executive assistant	25%	25%	25%	25%	0%	0%	0%	0%	0%	0%	0%	0%	0%	0%
Fiduciary/ Trust specialist	0%	0%	0%	0%	100%	0%	0%	0%	0%	0%	0%	0%	0%	0%

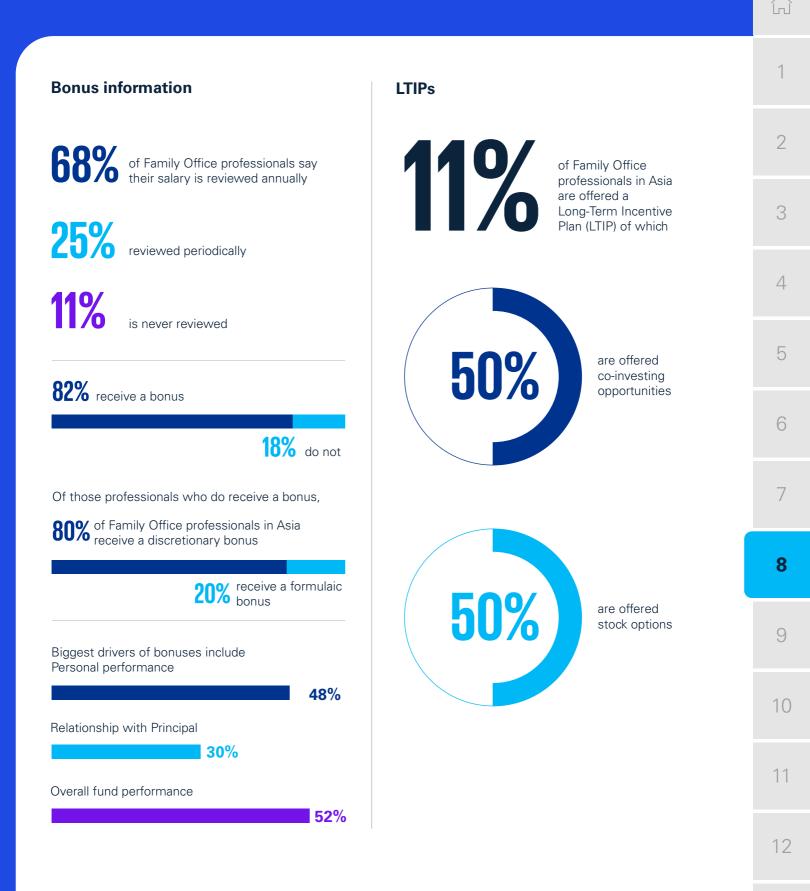
#### **Bonus**



í ni

© 2023 Copyright owned by one or more of the KPMG International entities. KPMG International entities provide no services to clients. All rights reserved.

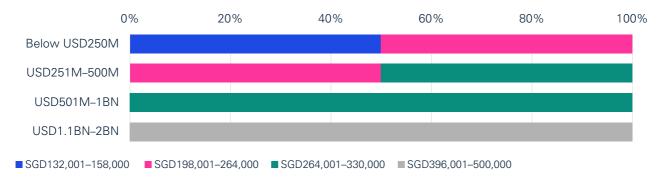
 $\langle \rangle$ 



14

#### **CEO** compensation against AUM

#### **Basic Salary**



1

2

3

4

5

6

7

8

9

10

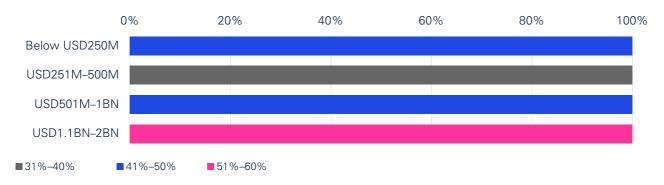
11

12

13

14

#### % of salary awarded as bonus



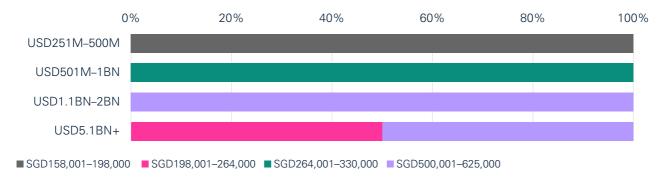
#### **CFO compensation against AUM**

#### **Basic Salary** 0% 20% 40% 60% 80% 100% Below USD250M SGD198,001-264,000 % of salary awarded as bonus 0% 20% 40% 60% 80% 100% Below USD250M 21%-30%

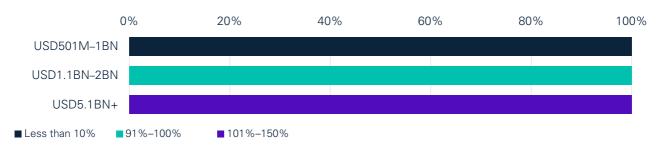
#### 71 The 2023 Global Family Office Compensation Benchmark Report

#### **CIO compensation against AUM**

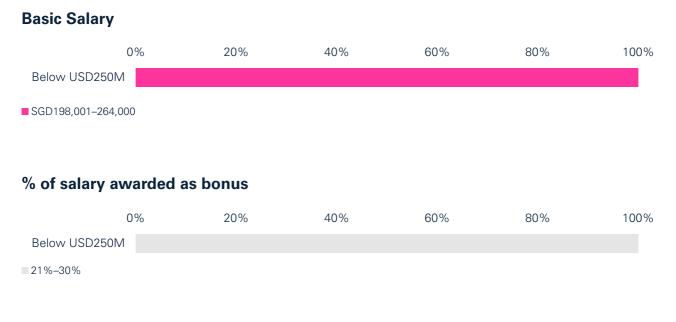
#### **Basic Salary**



#### % of salary awarded as bonus

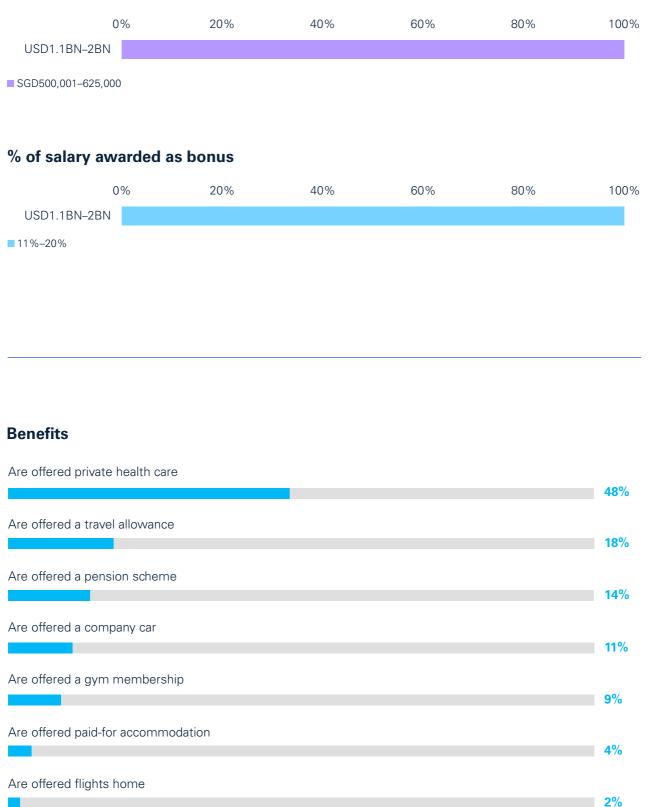


#### **COO compensation against AUM**

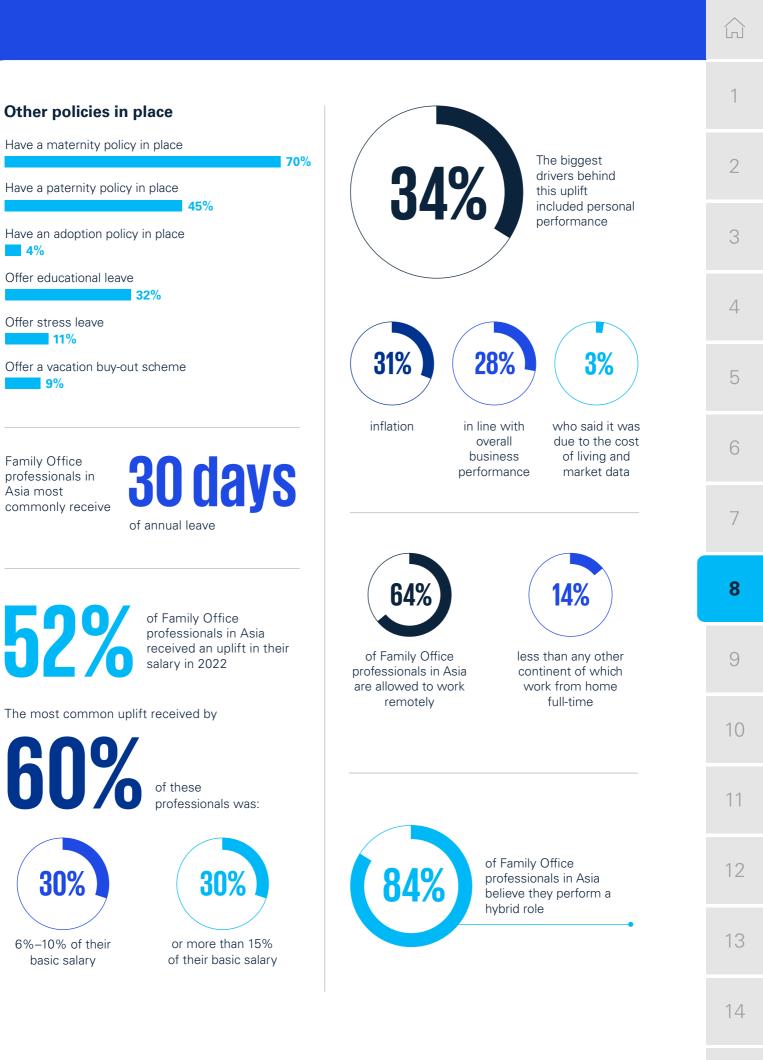


### **Chair compensation against AUM**

### **Basic Salary**



ĥ



4%

### 

We are seeing more families recognize the benefits of setting up a Family Office to help them professionally manage their wealth. Benefiting from the government policies, well-established financial market and talent pool, Hong Kong (SAR) China and Singapore have become very popular jurisdictions as a Family Office base. Apart from wealth management and philanthropic activities, it is also common to see the older families that have transitioned their wealth for more than two generations engage Family Office professionals to execute wealth succession plan and next generation development. With the rapid growth of wealth in Asia and the various government initiatives in promoting Family Office in Hong Kong and Singapore, we expect the demand for Family Office executives to be on the rise. Families need to develop competitive talent attraction and retention plans to attract talent.

#### **Karmen Yeung**

Tax Partner, KPMG Private Enterprise KPMG in China

### **Insights from Agreus**

We have seen a boom in Family Office moving and setting up in Asian Financial hubs particularly in Singapore over the past year. This has been from China and the rest of the world. The Family Office space is still in its infancy in Asia so there is a dearth of candidates with Family Office experience. This is similar to how the Family Office talent pool was like in the UK over 10 years ago. There is a large pool of qualified professionals in the major financial hubs in Asia; however, it is extremely important to find candidates that understand the workings of a Family Office. More importantly, it is critical to establish the right culture fit for your Family Office. The Family Offices in Asia are going through what you would typically see in markets that are still trying to emulate a more developed hub for Family Offices. They would benefit from leveraging the wider Family Office ecosystem and professionalizing their entities from the get-go. With recent reforms, tax breaks and benefits, it will be attracting credible Family Offices from all over the world.

# 9 Australia

© 2023 Copyright owned by one or more of the KPMG Inte

# **Australia**

Key findings of Family Office CEO in Australia

of CEOs are Family Members in Australia

23% 🔏 92% of CEOs in Australia are male

**CEOS** 

in Australia are most commonly aged between 45 and 49 years old

CEOs in Australia most commonly come from an Investment Management background



## 100%

of CEOs in Australia-based Family Offices are university educated

A further

38%

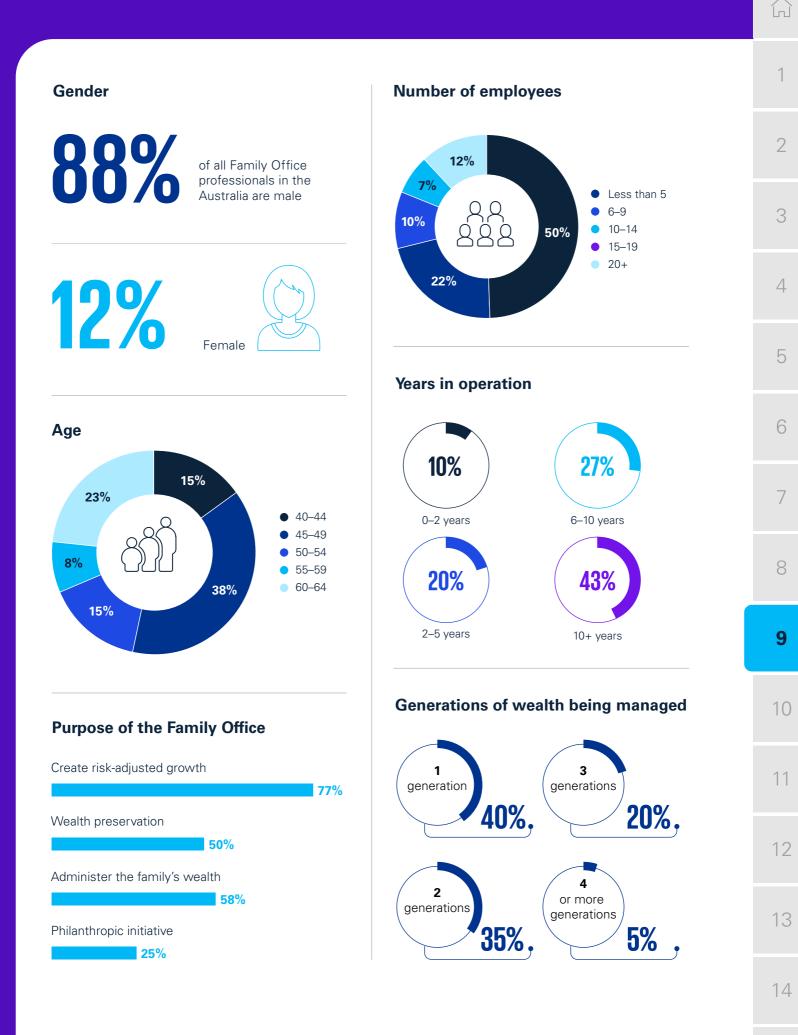
of CEOs in Australia have a master's degree

Family Office CEOs in Australia most commonly take home a salary of

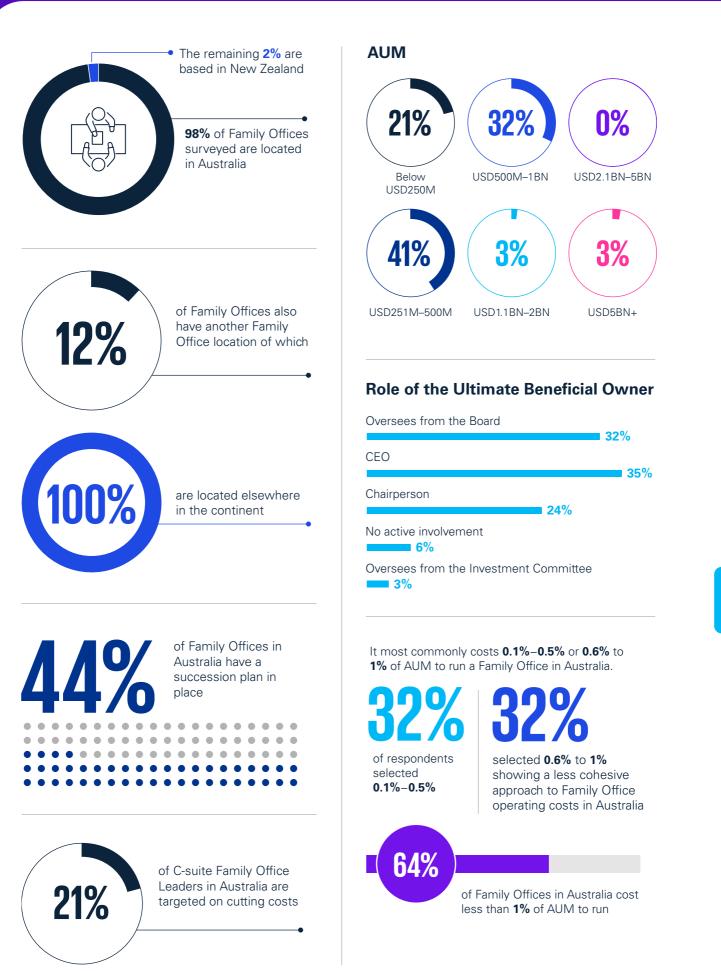
### AUD396,001-500,000

with an additional annual bonus of 21% to 30% of salary

AUD — Australian dollar



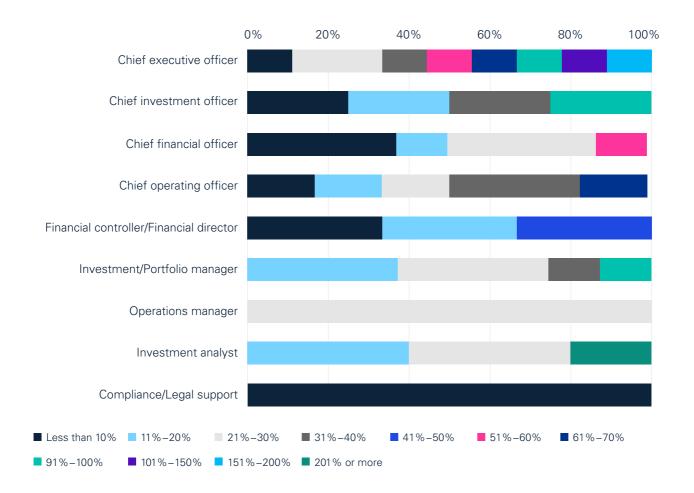
78 The 2023 Global Family Office Compensation Benchmark Report



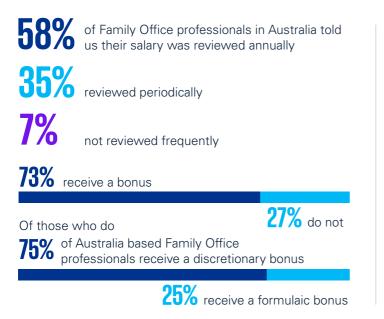
### Salary

Role	AUD Less than 60K	AUD 72K– 85K	AUD 99K– 132K	AUD 132K– 158K	AUD 158K– 198K	AUD 198K– 264K	AUD 264K– 330K	AUD 330K– 396K	AUD 396K- 500K	AUD 500K– 625K	AUD 625K– 750K	AUD 875K– 1M	AUD 1M+
Chief executive officer	0%	0%	0%	0%	0%	8%	15%	15%	31%	8%	8%	8%	8%
Chief investment officer	0%	0%	0%	20%	0%	60%	0%	20%	0%	0%	0%	0%	0%
Chief financial officer	0%	0%	10%	0%	0%	10%	20%	30%	20%	10%	0%	0%	0%
Chief operating officer	17%	0%	0%	0%	17%	17%	33%	0%	17%	0%	0%	0%	0%
Financial controller/ Finance director	0%	0%	0%	0%	25%	50%	0%	0%	0%	0%	25%	0%	0%
Investment/ Portfolio manager	0%	0%	20%	10%	20%	20%	10%	0%	20%	0%	0%	0%	0%
Operations manager	50%	0%	0%	0%	50%	0%	0%	0%	0%	0%	0%	0%	0%
Investment analyst	0%	0%	14%	43%	29%	14%	0%	0%	0%	0%	0%	0%	0%
Accountant	0%	0%	100%	0%	0%	0%	0%	0%	0%	0%	0%	0%	0%
Compliance and legal support	0%	0%	0%	0%	0%	0%	100%	0%	0%	0%	0%	0%	0%
Bookkeeper	0%	100%	0%	0%	0%	0%	0%	0%	0%	0%	0%	0%	0%

**Bonus** 



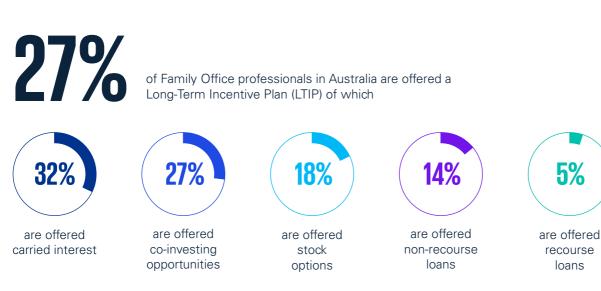
### **Bonus information**





© 2023 Copyright owned by one or more of the KPMG International entities. KPMG International entities provide no services to clients. All rights reserved.

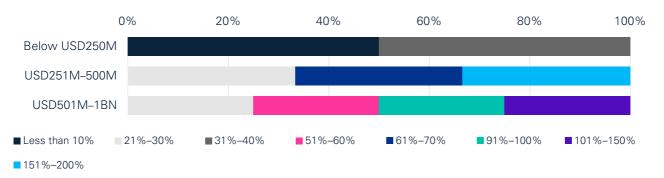
### **LTIPs**



### **CEO** compensation against AUM







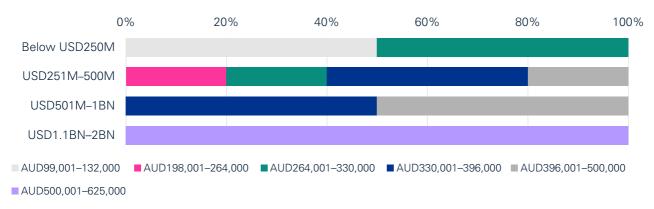


1

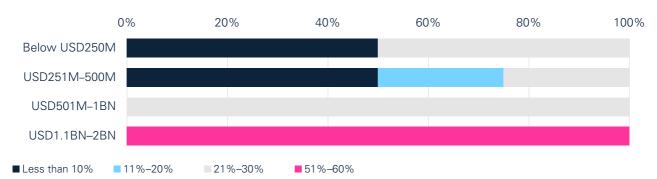
2

### **CFO compensation against AUM**

### **Basic Salary**



### % of salary awarded as bonus

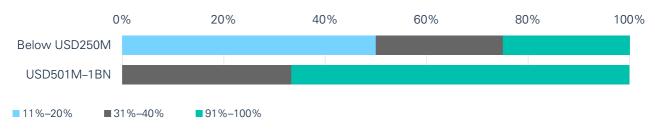


### **CIO compensation against AUM**

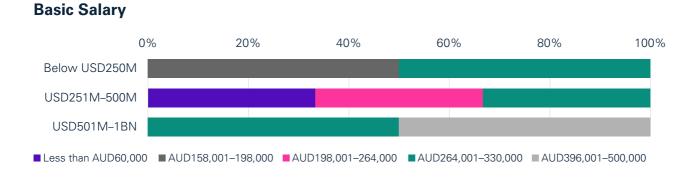
### **Basic Salary**



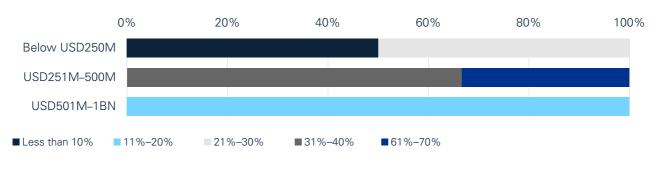
### % of salary awarded as bonus



### **COO compensation against AUM**



### % of salary awarded as bonus



#### 84 The 2023 Global Family Office Compensation Benchmark Report

© 2023 Copyright owned by one or more of the KPMG International entities. KPMG International entities provide no services to clients. All rights reserved

### **Benefits**

Are offered private health care 8%	
Are offered a travel allowance	15%
Are offered a company car	
Are offered a gym membership	
Are offered paid-for accommodation 5%	
Are offered flights home 5%	

### Other policies in place

Have a maternity policy in place	53%
Have a paternity policy in place 33%	
Have an adoption policy in place	
Offer sabbatical leave 7%	
Offer educational leave 23%	
Offer stress leave	
Offer a vacation buy-out scheme 10%	
Family Office professionals in Australia most commonly receive 20 days of annual leave	)

**577%** of Family Office professionals in Australia received an uplift in their salary in 2022

The most common uplift received by

38%

of these professionals was **6%–10%** of their annual salary

A further **29%** 

said they received an uplift of less than

an **5%** 

### **Drivers behind uplift**

Personal performance 39% Inflation 35% In line with overall business performance 16% Cost of living 6% Market data 3% Family Office professionals in Australia are allowed to work remotely 73% Working from home full-time 8% Family Office professionals in Australia believe they perform a hybrid role

### 66

Over the last 10 years, the number of Family Offices in Australia has increased by 150%. Indeed, 57% of respondents to our survey represented Family Offices that had been formed in the last 10 years. By and large, these are offices created by successful Australian entrepreneurs.

The economic circumstances that have prevailed since the global financial crisis of 2007-2009 have been extremely accommodating to owners of private assets, particularly in Australia. Significant asset price inflation fuelled by investor demand from cheap credit has persuaded many asset owners to accept offers for their businesses and real estate, at valuations which previously would have taken several generations to create.

It is also the case that the financial services industry in Australia has been affected by a number of issues that have decreased trust in third party wealth management and heightened the idea that a founder and their family can build their own solutions in-house. From being traditional recipients of third party services, Family Offices are now suppliers of services to usually one client being the family. Those services are being delivered by investment industry professionals and experts attracted to the more streamlined nature of working inside a Family Office.99

#### **Robyn Langsford**

Partner in Charge, Family Business & Private Clients KPMG Private Enterprise KPMG in Australia

"In terms of my role, there are a lot of similarities between what people and culture would look like in a small boutique financial service firm and what it looks like in-house in a Family Office. Where it differs is having a clear and meaningful goal, to be leaders in our respective fields and provide excellent service to each family office member. My role is to help all our team thrive and to ensure we have a highly skilled team that is always learning and improving.

At the moment we are moving into the next round of strategy, and are forming what this will look like in the next 3 years. One of the important things will not just be setting the strategy, but thinking about what engagement and input looks like from the whole team so that we are all able to take the strategy on board and bring it to life.

Developing strong relationships with family office members is also core to what we do and forms part of our KPI's, as it helps the team perform their roles so much better and ensures we are able to provide a service to our family office members that is bespoke to each of their individual needs."

Elise Hill Head, People and Talent Camboya Pty, Ltd. Australia

### **Insights from Agreus**

There has been a growth in Family Offices in Australia over the past decade. Like the Middle East a vast amount of the contributors to the economy are family-owned businesses. The better the families do, the more we see the creation of Family Offices. The fact that there are no regulatory requirements for Family Offices, allowing flexibility in organizational structure also helps. There is also a broad access to professional and business services as well as an exceptional talent pool composed of a highly skilled, international and multilingual workforce. Political unrest in parts of Asia have also driven an influx of Family Offices into Australia via immigration. As with other emerging Family Office hubs Australia has challenges when it comes to recruiting the right staff. Mainly due to the nascent nature of the Family Office industry. It could benefit from leveraging upon the wider Family Office ecosystems across the world.

2

3

7

# Middle East

Reno

# **Middle East**

### Key findings of Family Office CEO in the Middle East

of CEOs are family

members in the Middle East

75% & 75% of CEOs in the

Middle East are male

CEOS

in the Middle East are most commonly aged between 40 and 44

CEOs in the Middle East

cEOs in the Middle East most commonly come from a banking background

100% of CEOs in Middle Eastern Family Offices are university educated

of CEOs in the Middle East who took part in the survey also had a master's degree

of CEOs in the Middle

Family Office CEOs in the Middle East have as much chance of earning

USD264,001-330,000 as they do over USD1m.

Half are also able to earn more than 200% of their salary as an additional bonus

USD — US dollar

88 The 2023 Global Family Office Compensation Benchmark Report 12

ínì

1

2

3

4

5

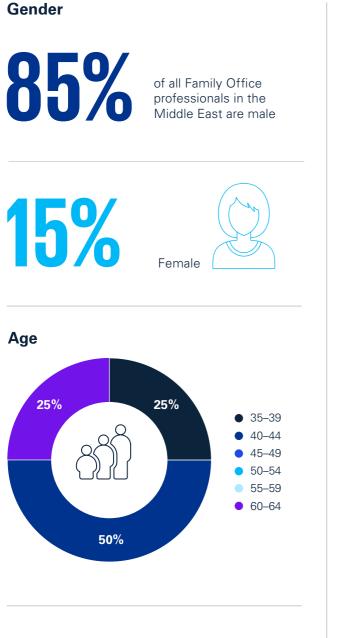
6

7

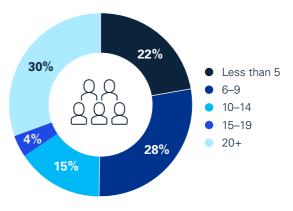
9

10





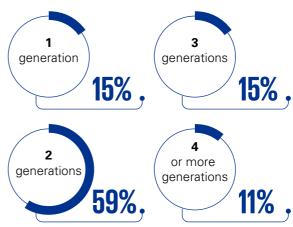
### Number of employees



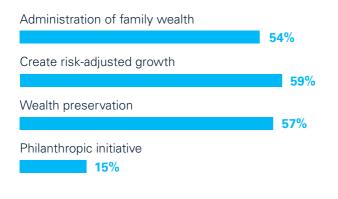
### Years in operation

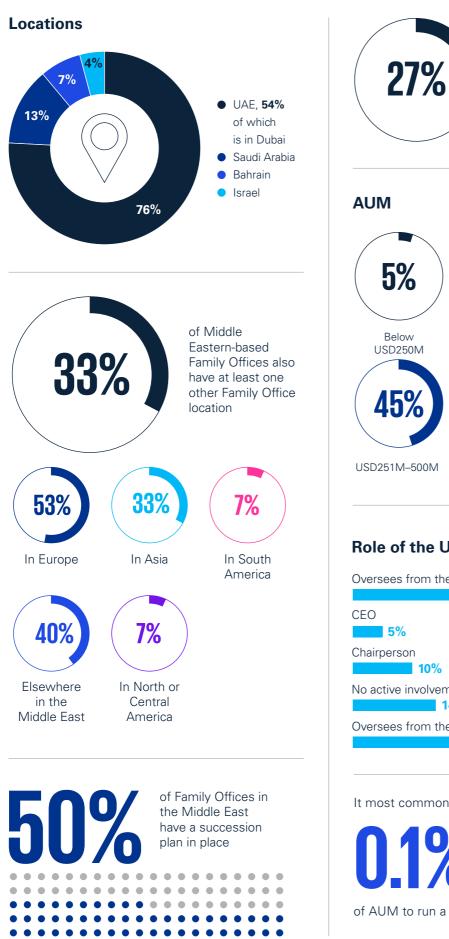


### Generations of wealth being managed

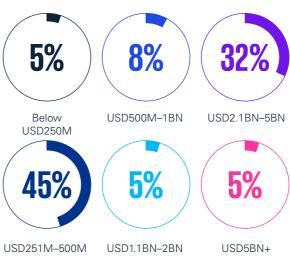


### **Purpose of the Family Office**





of C-suite Family Office leaders in the region are targeted on cutting costs



### **Role of the Ultimate Beneficial Owner**

Oversees from the Board		
	<b>29%</b>	
CEO		
5%		
Chairperson 10%		
No active involvement 14%		
Oversees from the Investment C	Committee	
	43	8%
It most commonly costs		

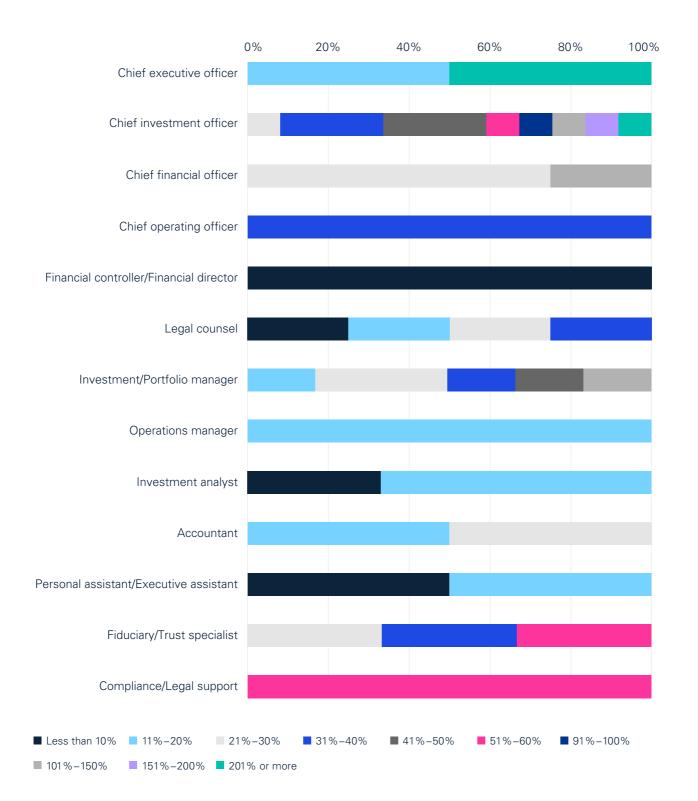
**O.1%–O.5%** of AUM to run a Family Office in the Middle East ĺпÌ

### Salary

Role	Less than USD 60K	USD 60K– 72K	USD 72K– 85K	USD 85K– 99K	USD 99K– 132K	USD 132K– 158K	USD 158K– 198K	USD 198K– 264K	USD 264K– 330K	USD 330K– 396K	USD 396K– 500K	USD 500K– 625K	USD 1M+
Chief executive officer	0%	0%	0%	0%	0%	0%	0%	0%	25%	25%	0%	25%	25%
Chief investment officer	0%	0%	0%	0%	0%	0%	8%	38%	15%	23%	15%	0%	0%
Chief financial officer	0%	0%	0%	0%	0%	25%	0%	0%	75%	0%	0%	0%	0%
Chief operating officer	0%	0%	0%	0%	0%	0%	25%	25%	50%	0%	0%	0%	0%
Financial controller/ Finance director	0%	0%	0%	0%	0%	50%	40%	10%	0%	0%	0%	0%	0%
Legal counsel	0%	25%	0%	0%	25%	25%	25%	0%	0%	0%	0%	0%	0%
Tax specialist	0%	0%	0%	0%	0%	100%	0%	0%	0%	0%	0%	0%	0%
Investment/ Portfolio manager	0%	0%	0%	0%	17%	33%	17%	17%	16%	0%	0%	0%	0%
Operations manager	0%	0%	0%	0%	25%	25%	50%	0%	0%	0%	0%	0%	0%
Investment analyst	0%	0%	33%	0%	67%	0%	0%	0%	0%	0%	0%	0%	0%
Accountant	33%	67%	0%	0%	0%	0%	0%	0%	0%	0%	0%	0%	0%
Personal assistant/ Executive assistant	0%	25%	25%	50%	0%	0%	0%	0%	0%	0%	0%	0%	0%
Fiduciary/Trust specialist	0%	0%	33%	0%	33%	0%	0%	33%	0%	0%	0%	0%	0%
Compliance and legal support	0%	0%	0%	0%	0%	0%	0%	100%	0%	0%	0%	0%	0%

### 91 The 2023 Global Family Office Compensation Benchmark Report

**Bonus** 

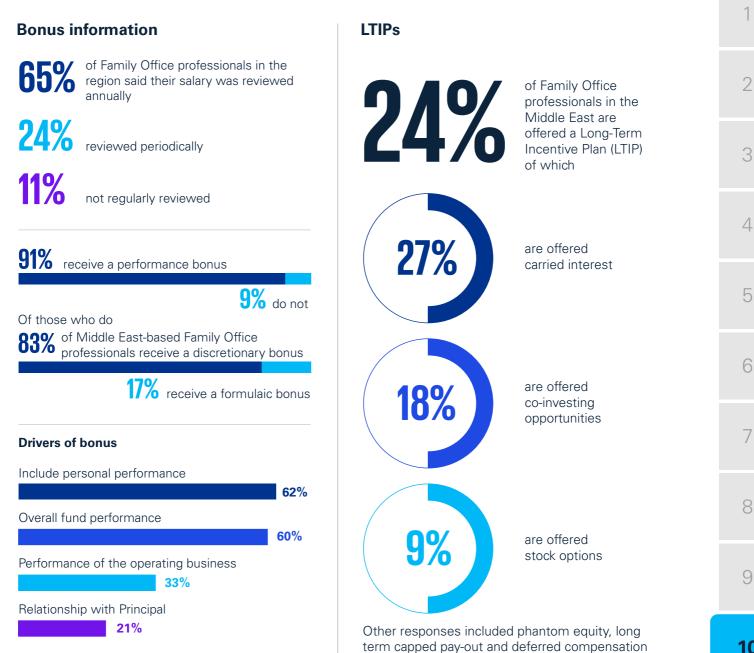


### 92 The 2023 Global Family Office Compensation Benchmark Report

© 2023 Copyright owned by one or more of the KPMG International entities. KPMG International entities provide no services to clients. All rights reserved.

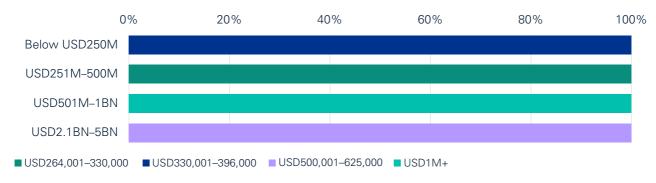
 $\langle \rangle$ 

G

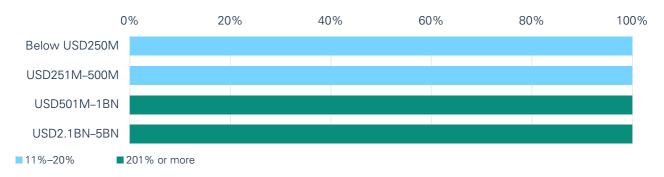


### **CEO** compensation against AUM

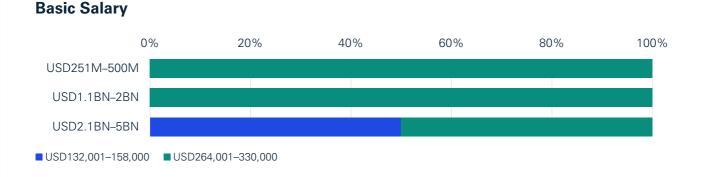
### **Basic Salary**



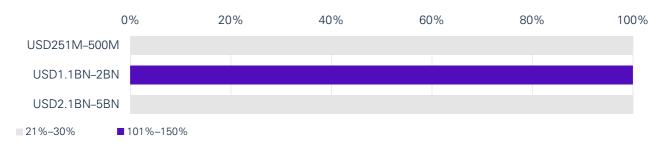
### % of salary awarded as bonus



### **CFO compensation against AUM**



### % of salary awarded as bonus

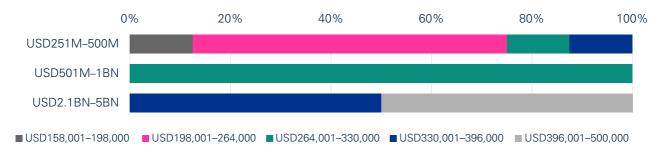


94 The 2023 Global Family Office Compensation Benchmark Report

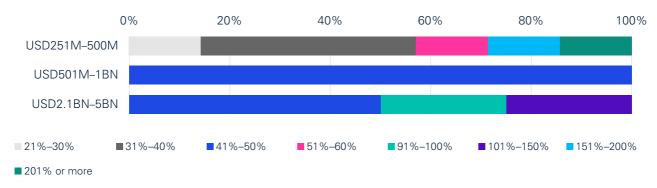
© 2023 Copyright owned by one or more of the KPMG International entities. KPMG International entities provide no services to clients. All rights reserved

### **CIO compensation against AUM**

### **Basic Salary**



### % of salary awarded as bonus



### **COO compensation against AUM**



h

### **Benefits**

Are offered private healthcare		72%
Are offered flights home	57%	7270
Are offered life insurance	01/0	
Are offered a travel allowance		
Are offered a pension 20%		
Are offered accommodation 20%		
Are offered a company car 17%		
Are offered a gym membership 9%		

### Other policies in place

Have a maternity policy in place 63% Have a paternity policy in place 41% Offer educational leave 28% Offer a vacation buy-out scheme 9% Offer sabbatical leave 7% Offer stress leave 2% Family Office professionals in the Middle East most commonly receive 30 days of annual leave 



1

2

3

4

5

6

7

9

10

11

12

13

If I was to put the Saudi Family Offices on a spectrum, it will be very wide — from the less professionally managed (whether embedded in an operating company or a trusted individual who manages the family's affairs) to the full-fledged investment arms. Additionally, many of the pioneering families historically opened their family offices out of the country but there seems to be a major drive towards having local presence. One of the notable drivers of why more families are opening Family Offices could be a result of succession from generation to generation that triggered a number of trends. When it comes to Family Offices, they are seen as a platform that can facilitate that process, help the older generation have comfort that there's a professional entity that can look into the process, and making sure the family wealth is looked after properly given the growing number of individuals within a family.

#### **Fuad Cahpra**

Head of Private Enterprise & Family Business KPMG in Saudi Arabia

"2022 drawdown has reminded many investors about how correlated many of the traditional asset classes can be and the importance of running a structured investment program with strong downside protection built in. Last decade of low interest rate environment has resulted in many Family Offices rushing into more growth style equity risk portfolios (heavy exposure to tech both in private and public markets) and I feel that 2023 will start the shift in family offices looking for more uncorrelated strategies and portfolios with strong downside protection. I will also add that historically it was not uncommon for many family offices to focus more heavily on investments and less on having a robust sophisticated operational infrastructure but this trend has started to change as Family Offices with poor liquidity and risk management struggled during the recent banking crisis.

It is important to keep in mind that there is no uniform investment approach amongst the family offices (for the right reasons!) with some opting for direct investment approach in underlying companies operating in sectors which the families are familiar with and others opting more towards the "Endowment model" of investing in fund managers for the long term. Regardless of the approach adopted, the long-term nature of Family Office capital is a critical differentiating factor for the recipient. That said, Family Offices had to compete against other capital pools in the last decade for access to capacity constrained fund managers and investment opportunities. These capital pools may start retreating either partially or completely which offers another attractive opportunity for long-term-focused family offices to deploy capital."

### Vignesh Vijayakumar COO — Miras Management, Single Family Office, Dubai

### **Insights from Agreus**

In the Gulf Cooperation council of the Arab states in the Gulf (GCC), family-owned businesses contribute to more than 60% of the GDP and hence their contributions to the economic growth cannot be exaggerated. They have always been a crucial part of the economy. Hubs such as UAE and KSA have always had a strong presence of Family Offices. Though not as matured and professionalized as the Family Offices in Western Europe and the US, they are not necessarily in their infancy when compared to the Family Offices in, say, Australia. The Middle East tends to host a mixed bag of Family Offices of both the institutional caliber and the ones where it is still embedded within the operating businesses and not yet fully professionalized. If the IPO activity in Saudi is a hint of things to go by, there could be more liquidity created for families that own these businesses and subsequently the creation of Family Offices to manage that liquidity. The recent initiative by the DIFC to create the Global Family Business and Private Wealth Centre is an anticipation of things to come. We believe the Middle East will continue to be a hot bed for Family Offices.

2

9

12



# A focus on Investments

In the last year, the rising interest rates brought in to counter the high inflation, coupled with Central Banking liquidity concerns have created a theme of uncertainty. The global geopolitical situation is not in an ideal state either. It is forcing Family Offices to constantly review their strategic asset allocation. Family Offices are reducing their exposure to fixed income and re-allocating back to Private Equity (both via funds and direct), Real Estate and Private Credit. Essentially, they are sacrificing liquidity in pursuit of sensible returns. Families are looking for alternative diversifiers in the illiquid space at a time when listed securities are still considered overvalued. However, as per our surveys, it is interesting that most of the Family Offices manage below USD500M in assets and allocations to Equities (both public and private) continue to dominate their portfolios. There also seems to be a global trend where most families are expecting an ROI between 7 percent and 10 percent. Family Offices with younger flagbearers from the next generation appear to have an appetite for sustainable investments and in some cases also digital assets. However, the allocations to digital assets are far lower than expected and to what many commentators may lead you to believe.

The trend in professionalizing Family Offices has seen the implementation of better governance and practices to ensure checks and balances are in place. It is common for Family Offices now to appoint non-executive boards and investment committees composed of external advisors to be able to offer their investment teams that sounding board.

98 The 2023 Global Family Office Compensation Benchmark Report

© 2023 Copyright owned by one or more of the KPMG International entities. KPMG International entities provide no services to clients. All rights reserved.

12

6

9

10

### What asset classes are you invested in and how are these allocated?

Allocation Asset class	0–5%	6–10%	11–15%	16–20%	21–30%	31–40%	41–50%	51–60%	61%+
Equities	18.1%	16.8%	10.5%	12.8%	14.5%	12.2%	7.6%	6.2%	4.6%
Fixed Income	33.6%	20.7%	14.5%	15.8%	7.2%	3.9%	3%	1%	1.6%
Private Equity	24.7%	17.1%	17.4%	15.8%	12.5%	4.6%	5.6%	2.6%	2.3%
Property	25.7%	20.4%	14.8%	14.8%	10.9%	5.9%	3.9%	2.3%	3.9%
Hedge Funds	63.2%	15.5%	8.9%	6.9%	3.3%	0.7%	1.3%	0%	0.7%
Venture Capital	56.6%	20.7%	9.9%	7.9%	2.3%	2%	0.7%	0%	0.7%
Structured Products	88.8%	5.6%	3%	2%	0.3%	0.3%	0.3%	0%	0%
Commodities	83.2%	9.2%	3.3%	2.6%	0.3%	0.3%	0%	0.7%	0.3%
FX	88.8%	7.9%	1%	1%	0.7%	0.7%	0.3%	0%	0%
Cryptocurrencies	97%	1.6%	1%	0.7%	0%	0%	0%	0%	0%
Art and Collectibles	84.5%	9.5%	3%	1%	0%	1%	1.3%	0%	0%
Other	77.3%	10.5%	3.9%	5.3%	0.7%	0.7%	0.7%	0.3%	2.3%

99 The 2023 Global Family Office Compensation Benchmark Report

© 2023 Copyright owned by one or more of the KPMG International entities. KPMG International entities provide no services to clients. All rights reserved.



Work to an ROI of 9.1%–10%*
16% Work to an ROI of 7.1%–8%
Work to an ROI of 8.1%–9%
Also work to an ROI of 10.1%–11%
Work to an ROI of 15.1%–20%
Work to an ROI of 6.1%–7%
Work to an ROI of 5.1%–6%
Work to an ROI of 14.1%–15%
Also work to an ROI of 4.1%–5%
Work to an ROI of 12.1%–13%
Also work to an ROI of 20%+
Work to an ROI of 11.1%–12%
Work to an ROI of 3.1%–4%
Work to an ROI of 13.1%–14%
Work to an ROI of 2.1%-3%
Respondents work towards an ROI of below 2% 0%
* Most common ROI

### Size of investment teams

within the Family Office	
	25%
5 or more investment professionals working within the Family Office	
	22%
3 investment professionals working within the Family Office	
	19%
1 investment professional working within the Family Office	
	14%
Investments are outsourced exclusively	12%
4 investment professionals working within the Family Office	
	9%
How are investments made?	
invest both directly and	
<b>74%</b> invest both directly and through funds	
74% invest both directly and through funds	
<ul> <li>74% invest both directly and through funds</li> <li>7% only invest through funds</li> </ul>	
only invest through funds	
70/ only invest	

 $\langle \rangle$ 

G

KPMG professionals are seeing an increased focus on private market investing and direct deals within Canadian single family offices (SFOs). This shift has important implications for compensation structures, as SFOs adjust to attract and retain talent and remain competitive in the current environment. As a result, greater emphasis on incentives to promote employee retention, including long-term incentive plans, performance bonuses and enhanced pension arrangements can be seen.

#### **Yannick Archambault**

Partner and National Family Office leader at KPMG in Canada

### What investment trends do you anticipate for 2023 and beyond?

"We tend to think long-term; for us, the global megatrends which matter on a 2030 horizon are:

### Quantum leaps in technology

Quantum mechanics (encryption), A.I., metaverse and new energies will change many paradigms of everyday life and business.

### Population aging

Europe, USA, China and Japan will see their populations decline by 2030 and beyond. This trend impacts the world's largest economies, accounting for more than 80 percent of global GDP. The least developed countries (LDCs, 46 countries in 2022) will see their population increase by more than 2 percent per year in the same period.

### Climate change and ecosystem losses

Climate change, food and water shortages will increase. The intensity of extreme weather events is increasing and will continue to increase in the coming decades, meaning new systems must be built to adapt to extreme rainfall and droughts. The first climate refugees appear and this phenomenon will increase in the future (to a variable extent depending on the scenario), first and foremost in the countries of the southern hemisphere.

#### Social changes, societal changes

Some aspects are differentiating and used in scenarios, but some aspects are megatrends. Growth of the world population, increase in the number of displaced persons, increase in the urban population and the number of megacities. Ultra-velocity of the global diffusion of trends, ideas and fashions.

### Various degrees of geopolitical polarization and economic fragmentation of the world

The keywords are VUCA and SPOF: Volatility, Uncertainty, Complexity and Ambiguity. Single Point of Failure.

All our 2030 scenarios contain some degree of geopolitical tension and the creation or strengthening of blocs and alliances by 2030. Similarly, the commercial and financial sphere is characterized by various levels of barriers and a dimension of economic and financial decoupling."

#### Geoffroy Dedieu, CIO Saham Management Company, Single Family Office, Morocco

4 5 6

2

3

9

11

12



## A focus on recruitment

A job within a Family Office is no longer considered a dead-end career. Contrary to that, it is now being viewed as an attractive place to work for high-caliber candidates. As many will attest, no two Family Offices are the same, which often brings its own unique challenges when it comes to attracting and retaining talent. In terms of recruitment, we have found that there are problems synonymous with Family Offices across the world. These include candidates having the problemsolving capabilities and abilities to perform in roles beyond their job description and the sharing the core values of the team. One of the biggest challenges is identifying candidates with the right cultural fit and level of emotional intelligence (EQ). Loyalty and longevity are vital to the success of Family Offices, so it is important to recruit correctly. With increasing diversification into a broader range of asset classes and in particular Private Equity, there has been a surge in recruitment of investment professionals in Family Offices. This creates additional challenges about how to compensate in relation to bonuses and LTIPs. Compensation is only part of the solution when it comes to attracting and retaining key staff. However, when a large portion of the talent pool come from highly structured and benchmarked industries such as the professional and financial services industry, it is imperative to be aware of the market standards and have a clear compensation structure that works for your Family Office.

The Family Office landscape is fast growing, with Family Offices expanding their workforce and professionals in other industries looking for new Family Office roles in 2023.

© 2023 Copyright owned by one or more of the KPMG International entities. KPMG International entities provide no services to clients. All rights reserved.

6

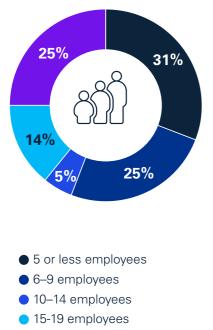
9

10

11

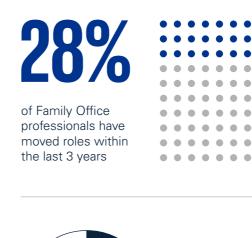
12

### Number of employees



20 employees or more

### **Moving roles**

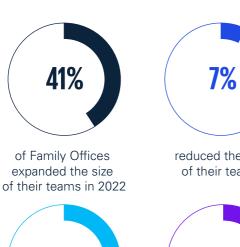


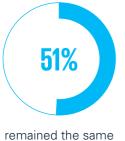


will be looking for a new Family Office role in 2023

. . .

. . .







are hiring in 2023

### **Drivers for moving roles**

Family Office professionals will move roles for a growth opportunity 42% Ability to make a greater impact 22% Better compensation 16% Personality clash with colleagues or a principal 6% The ability to manage greater liquidity 2% Different reasons which include a change in their family dynamics, better work-life balance or relocation 12%

Expanding teams

1

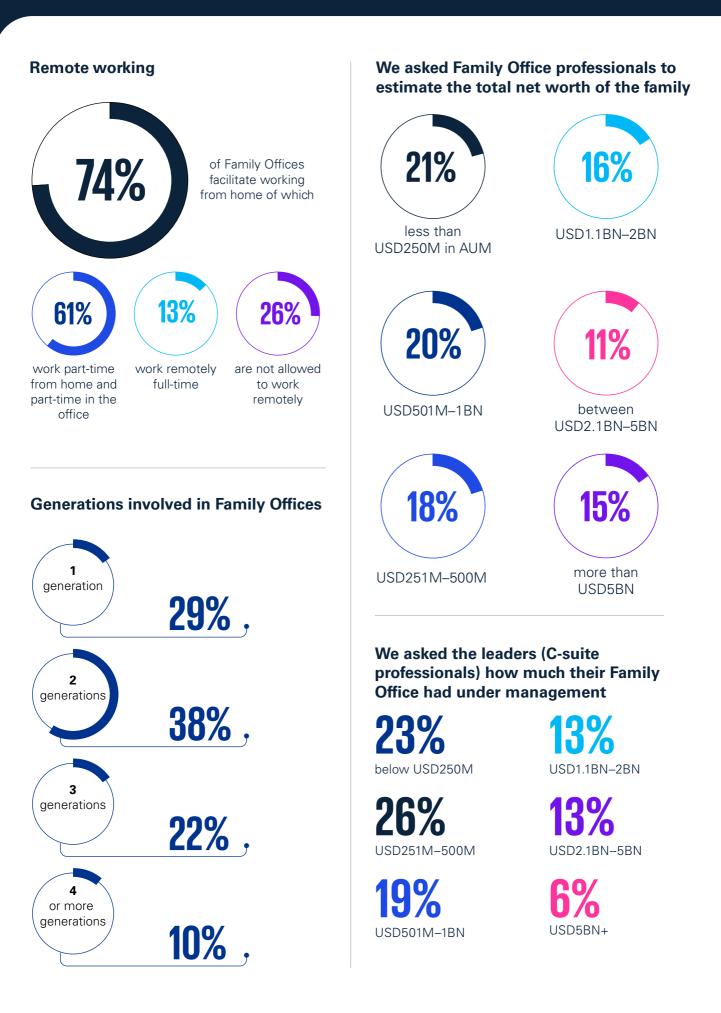
2

3

4

5

13



104 The 2023 Global Family Office Compensation Benchmark Report

### Years of Family Office experience

#### Despite their long tenure and success

Professionals had no prior Family Office experience before joining their Family Office today 53%

Had 10 or more years of Family Office experience before joining their current Family Office 19%

Had 6–10 years of Family Office experience before joining their Family Office 11%

Also had 3-5 years of Family Office experience before joining their Family Office 11%

Had 0-2 years of Family Office experience before joining their Family Office today 7%

The most common trajectory into the Family Office world is through investment management

other industry launch pads include

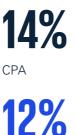


How educated are Family Office professionals?

Family Office professionals with a master's de	egree
	<b>50%</b>
Highest level of education is an undergraduate degree	e
	41%
Family Office professionals with a doctorate	
	5%
(Meaning 96% of all Family Office professionals are degre	e educated)

### Additional qualifications achieved by Family Office professionals include

3%





ACCA

STEP



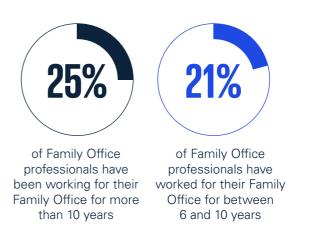
CFA



8%

ACA

Others include CAIA, FRM, ACAMS, CMA, CTA, ICAEW and CISI



2

13

12

19%

**58%** of Family Office of Family Office professionals believe they professionals are happy perform a hybrid role in with their current the Family Office compensation structure Drivers behind uplifts in salary 8% 36% 56% believe they receive fair market value for the role they play inflation market data Uplift received an uplift in 58% 6% their salary in 2022 with the most common uplift being 6%-10% (41%) personal cost of living performance Received an uplift of 6%-10% 41% Received an uplift of less than 5% 21% Received an uplift of more than 15% 10% 7% 20% Received an uplift of 11%-15% 16% overall business 'other' including change of role, performance Of Family Office professionals received a anniversary uplift and deduction in salary in 2022 even the war in 1% Ukraine



## A focus on Governance

### 66

Striking the right balance between entrepreneurial instincts and fiduciary responsibility can be notoriously difficult for founders. For many first-generation wealth creators their success has been a function of acting on gut instinct rather than seeking out the wisdom of the collective.

However, one trait common to successful entrepreneurs is the willingness to learn from their peers and develop a sense of best practice and what works for them. The governance mechanisms inside many Family Offices have emerged from such discussions. This is particularly the case over the last decade as the Family Offices model has become more established and recognized and the sector has become professionalized and, not merely co-incidental, a large number of new Family Offices have formed globally.

Amongst some of the key learnings have been that running family capital is different to running an operating business but needs to be undertaken in a business-like fashion. Hence the appreciation that effective risk management requires good governance and the skill sets at a committee level to match.

### **Keith Drewery**

Director, KPMG Private Enterprise, Australia

6

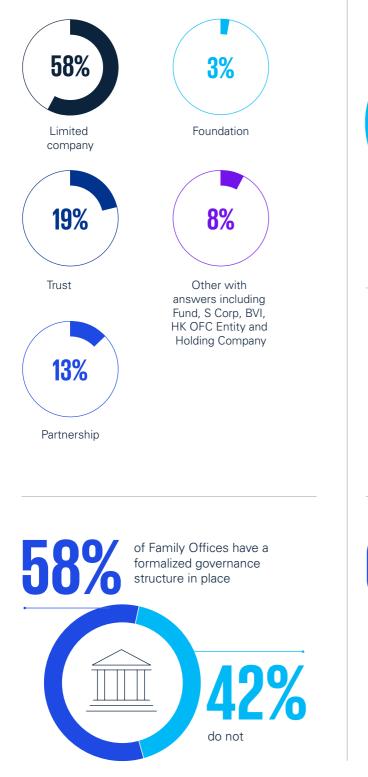
9

10

11

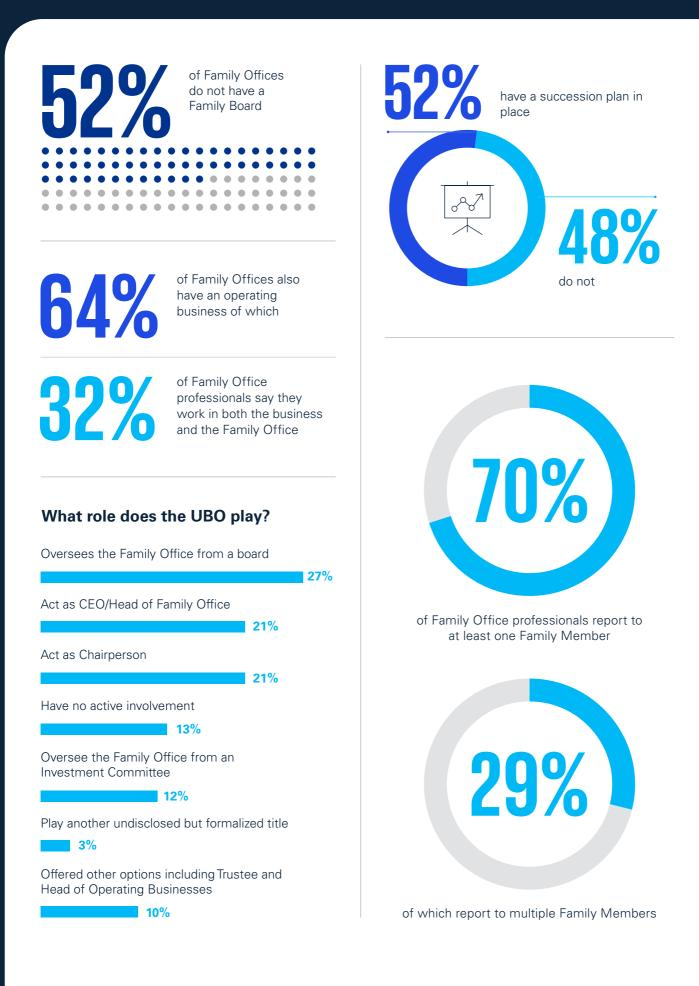
12

### What is the legal structure of the Family Office you work for?






í ni







# **Striking similarities**

While the often repeated phrase 'once you have seen one Family Office, you have seen one Family Office' is whispered around the community, the first conclusion that can be made in this report is that the organizational structures of Family Offices are remarkably similar across the globe.

14

10

11

While personalities will differ in line with the families who lead them, Family Office demographics are broadly cohesive as are trajectories to leadership, ROI benchmarks, investment decisions, governance policies and the generations of wealth at play.

Family Offices are overwhelmingly managed and led by male employees with Asia hosting an almostexclusively male workforce and the UK being the only region with over a third of their Chief Executive Officers being female (37 percent). Excluding the Middle East, the majority of Family Office CEOs are also external hires with less than a third being led by family members.

The trajectory looks very much the same for Family Office CEOs across the world too for that matter with Investment Management being the springboard for Family Office leadership and almost every CEO boasting at least one university degree. In fact, more than 50 percent of all Family Office employees bring a master's in business administration to the table making Family Office professionals a truly remarkable collection of individuals.

It should come as no surprise therefore that compensation for these individuals can reach extraordinary figures.

Chief Executive Officers in UKbased Family Offices can take home in excess of £1M in basic salary alone (9 percent) although the most common salary received by these individuals sits between £198,001 and £264,000. It is the same salary band that most **Chief Investment Officers and Chief Financial Officers placed** themselves in for the UK.

While the figures do differ depending on role type and location, seven figure salaries are not unheard of in the Family Office world and nor are they uncommon.

On top of basic salary, 80 percent of Family Office professionals receive a performance bonus which can reach over 200 percent of their basic salary and a further 23 percent are offered a long-term incentive plan (LTIP). The most common LTIP offered is carried interest (44 percent) but other options were noted during the survey including co-investing, deferred loans, and stock options.

North and Central America are where most C-suite leaders receive between USD198,001 and USD264,000. Many regions offered a similar pattern in their own currencies aside from the Middle East which offered quite an interesting disparity. CEOs in Middle Eastern Family Offices have as much chance of earning USD264,001 as they do USD1M. There are of course other benefits offered to the professionals who work within Family Offices, and it was reassuring to see how the majority also have structured policies in place for the likes of maternity, paternity, adoption, sabbatical, stress, and medical leave.

Thinking back to organizational structure and despite being more prominently on the agenda governance is still yet to be taken seriously by half of today's wealthy families surveyed. 52 percent of Family Offices have no Board, 40 percent have no investment committee, 42 percent have no formalized governance structure and 48 percent have no succession plan in place. This could be one reason why Family Offices across the globe rarely have more than two generations of wealth in play with Australasia most-commonly hosting one generation of wealth and every other continent managing two. Just 11 percent of Family Offices in North and Central America and the Middle East host more than four generations of wealth and this figure is much higher than their neighboring regions.

Despite this, longevity is still key. One in 4 Family Office professionals have worked for their Family Office for more than 10 years while a further 1 in 5 have worked for their Family Office for between 6 and 10 years. With 58 percent happy with their current compensation structure, one could argue that longevity is valued by Family Offices but opportunity is calling.

In an era where the number of vacancies outweigh the number of unemployed candidates, Family Offices should have reason to worry. A third of

2

3

4

5

6

7

9

10

11

12

professionals said that they would be looking for a new Family Office role in 2023, an increase from the 28 percent of professionals who have moved Family Office roles over the last 3 years. The biggest drivers behind this mobility included Family Office professionals seeking a growth opportunity (42 percent), looking to make a greater impact (22 percent), receiving better compensation (16 percent), moving away from a personality clash with colleagues or a principal (6 percent) and managing greater liquidity (2 percent). Others suggested they were looking for a better work-life balance, but it seems this is one area already being taken seriously by Principals with 74 percent offering remote working opportunities.

While Family Offices arguably take a similar shape in every part of the world, there were some surprises. For instance, while Family Offices most commonly have less than 5 employees, a remarkable 25 percent have over 20 — a far cry from the small and intimate teams often seen in the community. This is potentially a result of increasingly diversified portfolios and impending regulation which has seen in-house demand for specialized investment analysts and in-house compliance managers surge.

Another surprise came from the Middle East while most Family Offices are led by external hires, 75 percent of CEOs in this region are family members. This could be down to the surge in initial public offerings witnessed following the listing of Saudi Aramco in 2020 and the liquidity they created which saw lots of Family Businesses opening Family Offices but running them much the same way as they ran the business.

In fact, it is this incredible close tie that exists between Family Offices and Family Businesses which presented a location-agnostic surprise when creating this report. While just 25 percent of Family Offices are structurally embedded into an operating business, 64 percent of Family Offices indicated that the family they work for also manages an operating business of which 32 percent said they play a part. Fifty-two percent of Family Office professionals in Australia also shared that the biggest driver behind their bonus was the performance of an operating business and the same was said for 42 percent of professionals in North and Central America, 34 percent in the UK, 33 percent in the Middle East and 29 percent in Europe. Australia also offered a stark contrast to other regions, this time in terms of mobility. Family Offices in Australia are the least likely to have another Family Office location and of the small percentage who do, 100 percent of the second locations are found within the continent. Looking at a macro-view of all other continents however and more than 30 percent of Family Offices have more than one location, the majority of which are located internationally in a bid to decentralize risk, take advantage of tax incentives, and have a hand in global opportunities.

As was mentioned in the introduction, many Family Offices have struggled with the concept of compensation since their very inception and the decision over how to compensate critical staff members is often a product of guesswork and emotion rather than built on research or precedent.

In 2023, KPMG and Agreus believe this report can be used as both the research and precedent. Created from more than 13 years of primary data from Agreus and utilizing the voluntary responses of more than 650 Family Office professionals, jointly we have presented a benchmark in which your Family Office can standardize compensation. KPMG and Agreus have confidence in this opinion based on just how remarkably similar responses are across the globe be that from an accountant in Atlanta, Georgia or a Principal in Perth, Australia.

Family Offices are and will always be incredibly unique entities representing the incredibly unique families behind the wealth being managed; however, there is clearly a framework for organizational success, and this report presents the insights in how to achieve this over the course of this report.

Attracting and retaining critical staff is key and organizing your resources in a way that allows them to offer accountability to one another, strive for excellence and align their personal interests with your professional objectives can almost guarantee Family Office success. 2

3

4

5

6

9

10

11

12

### **About Agreus**

Agreus Group is a full-service resources and recruitment consultancy dedicated to working exclusively with Family Offices throughout the world. We offer a bespoke and tailored service which unlike others isn't focused on specialism or industry but rather, tailored to each Family Office. We specialise in placing entry-level through to executive-level professionals within Investments, Legal, Accountancy and Finance and Operational roles. Our sole purpose is to find an effective solution to the people-problems faced by Family Offices globally and since founding more than a 13 years ago, we have become an established presence in the United Kingdom, Europe, United States of America, Asia Pacific and Middle East. Our experience has given us unique access to primary data and intelligence within the Family Office space and enabled us to be an authoritative voice as a Family Office thought leader.

www.agreusgroup.com

### About KPMG Family Office & Private Client practice

The KPMG Private Enterprise Family Office and Private Client Network's professionals understand that not every family and private entity is the same. We provide bespoke support customized to the needs of you and your families. We advise on the establishment and operation of family offices with a focus on growth while helping to preserve your energy. We assist individuals, families and family offices operating in all sectors, irrespective as to how their wealth and success has accumulated.

Visit: kpmg.com/familyoffice

2

4

5

6

7

9

10

11

12

## **Agreus Group Contacts**

### **Paul Westall**

Co-Founder Agreus **E:** paulw@agreusgroup.com

### **Jeremy Green**

UK Team Head at Agreus **E:** jeremyg@agreusgroup.com

### **Tayyab Mohamed**

Co-Founder Agreus **E:** tayyabm@agreusgroup.com

### **Pierre Pineau**

Singapore Team Head at Agreus **E:** pierrep@agreusgroup.com

### **KPMG Contacts**

### **Greg Limb**

Global Head of Family Office and Private Client KPMG International, and Partner KPMG in the UK **E:** greg.limb@kpmg.co.uk

### **Brad Sprong**

Partner & Tax Industry Leader KPMG Private Enterprise KPMG in the United States **E:** bsprong@kpmg.com

### Yannick Archambault

Partner and National Family Office leader KPMG in Canada **E:** yarchambault@kpmg.ca

### **Hugues Salome**

Partner, KPMG Private Enterprise KPMG in Switzerland **E:** hsalome@kpmg.com

### **Karmen Yeung**

Tax Partner KPMG Private Enterprise KPMG in China **E:** karmen.yeung@kpmg.com

### **Robyn Langsford**

Partner in Charge Family Business & Private Clients KPMG Private Enterprise KPMG in Australia **E:** rlangsford@kpmg.com.au

### Fuad Cahpra

Head of Private Enterprise & Family Business, KPMG in Saudi Arabia **E:** fchapra@kpmg.com

### **Keith Drewry**

Director, KPMG Private Enterprise KPMG in Australia **E:** kdrewery@kpmg.com.au

### **Editorial Board**

### **Melany Eli**

Managing Director, Strategy Marketing and Communications KPMG Private Enterprise KPMG International

Jacquelyn Wrightson Practice Manager, Family Office and Private Client KPMG International

### Nike Olakunri

Senior Manager Market and Channels KPMG Private Enterprise Tax KPMG International

**Ona Ike** Senior Manager, Global KPMG Private Enterprise Tax PMO Lead, KPMG International

### **Jacqueline Andrews**

Head of Communications, Agreus Group E: jacquelinea@agreusgroup.com

### **Delphine Chagnon**

Senior Manager Family Office and Private Client KPMG in Canada

### kpmg.com/privateenterprise



Some or all of the services described herein may not be permissible for KPMG audit clients and their affiliates or related entities.

The views and opinions expressed herein are those of the survey respondent and interviewees and do not necessarily represent the views and opinions of KPMG International Limited or any KPMG member firm.

The information contained herein is of a general nature and is not intended to address the circumstances of any particular individual or entity. Although we endeavor to provide accurate and timely information, there can be no guarantee that such information is accurate as of the date it is received or that it will continue to be accurate in the future. No one should act on such information without appropriate professional advice after a thorough examination of the particular situation.

© 2023 Copyright owned by one or more of the KPMG International entities. KPMG International entities provide no services to clients. All rights reserved.

KPMG refers to the global organization or to one or more of the member firms of KPMG International Limited ("KPMG International"), each of which is a separate legal entity. KPMG International Limited is a private English company limited by guarantee and does not provide services to clients. For more detail about our structure please visit kpmg.com/governance.

The KPMG name and logo are trademarks used under license by the independent member firms of the KPMG global organization.

Designed by Evalueserve.

Publication name: The 2023 Global Family Office Compensation Benchmark Report Publication number: 138766-G Publication date: June 2023